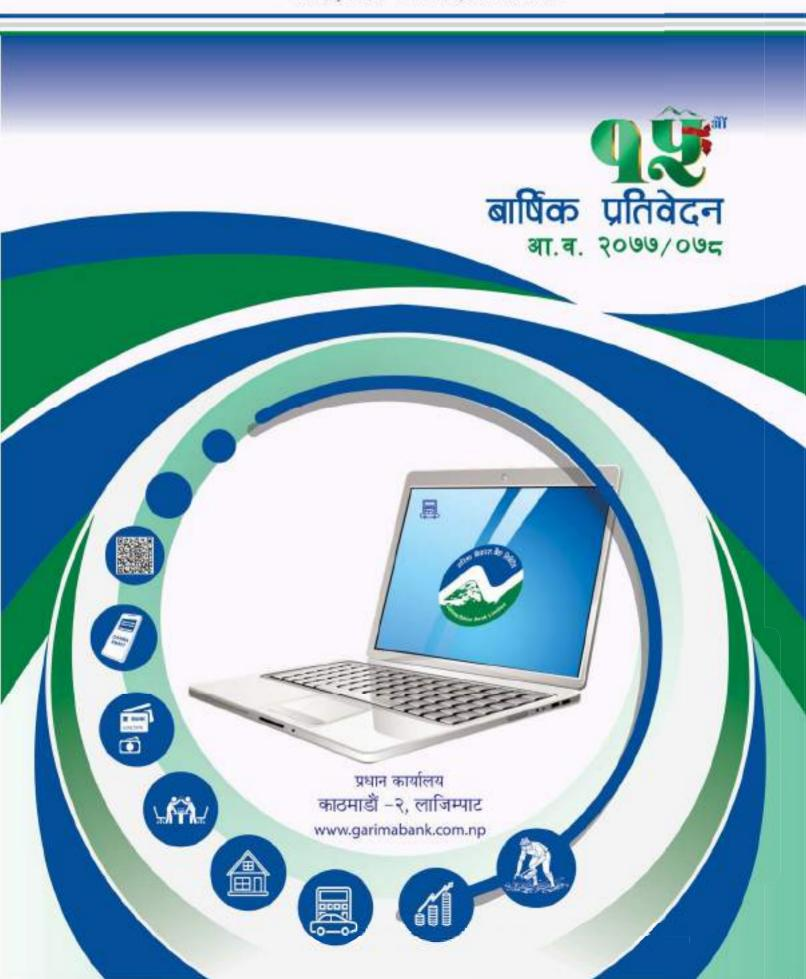
"Access to All"

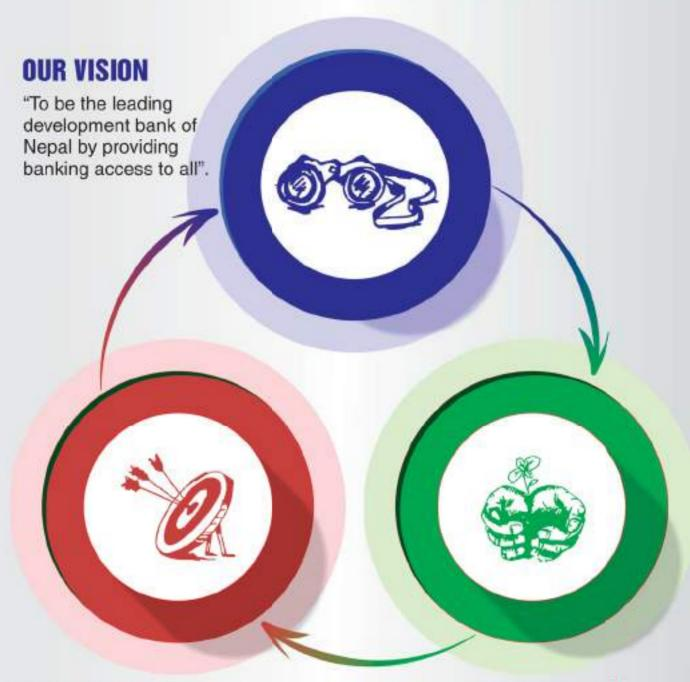


"नेपाल राष्ट्र वैकबाट 'ख' वर्गको इजाजतपत्रप्राप्त संस्था"





# Vision, Mission, Core Values



# **OUR MISSION**

To contribute the nation for the economic development, serve the customers by providing financial access and quality banking products and services, maximize the value of the shareholders' wealth, provide excellent growth opportunities to the employees and meet the expectations of other stakeholders.

# **CORE VALUES**





# **KEY MILESTONES**





Currently, the bank is operating with 118 branches, 2 extension counter and 51 ATM



Joint Operation with Sahara Bikas Bank Ltd. 2078 **Kartik** 28



2073



Head Office shifted to Lazimpat, Kathmandu



Joint Operation with Subekshya Bikas Bank Ltd. Ashwin 04 2073





Joint Operation with Nilgiri Vikas Bank Ltd & upgraded to National Level Development Bank



2068 Chaitra 20



2064



Formal Inauguration



Formal Operation



2064



License from NRB to perform its financial transaction



The bank was incorporated under Company Act





# Financial Report

FY 2077-78



3.68 Arab



Reserve and Surplus 1.67 Arab



Deposit

66.21 Arab



Loan and Advance 53.66 Arab



**Net Profit** 

83.63 Crore



Distributable Profit 62.43 Crore



Net Interest Income 1.98 Arab



Operating Profit

1.19 Arab



Net Worth Per Share

145.49



NPL

0.72%



Annualized EPS

22.75



23.91 Times



# **Board of Directors**



Mr. Bimal Pandey Director

Dr. Ananda Prosad Shrestha Director

Mr. Shyan Prasad Basyal (hairman

Mr. Deependra Shrestha Director

Mr. Sanjeev Dhakal Mrs. Saraswati Pathak Director

Director



**Management** Team







Mr. Madhov Prosad Upadhaya Deputy Chief Executive Officer /Company Secretary



Mr. Sanju Prasad Jaiswal Head-Human Resources




Mr. Govinda Prasad Dhakal Chief Executive Officer



Mr. Dayaraj Aryal Head-Credit Operation



Mr. Roshan Timilsina Head-Operation







Mr. Anuman Shrestha Head-General Administration



Mr. Ishowari Prasad Dhakal Head-Credit Administration



Mr. Bhakta Bahadur K.C. Head-Marketing & Research



Nr. Kamal Prased Aryal Head-Information Technology



Mr. Laxmon Nepal Head Compliance & AVL OF



Mr. Dipak Raj Bhandari Head-Risk Management & Legal



Mr. Navin Pyakurel Haad-Micro Finance



Ma. Sumana Sharma Hood-Internal Audit







Mr. Min Prasad Subedi Head : Diaran Ouster

**DHARAN** 



Mr. Ramesh Rijal Head : Kathmanda Cluster

**KATHMANDU** 



Mr. Bhola Prasad Tiwari Head : Pykhara Cluster

**POKHARA** 



Mr. Purushottam Pandey Head : Navoyangah Custer

**NARAYANGARH** 



Mr. Krishna Shrestha Hood : Kohalaur Guster

**KOHALPUR** 

# विषय सूची


9.	संचालक सिमितिका अध्यक्षज्यूको मन्तव्य		
٦.	प्रमुख कार्यकारी अधिकृतको प्रतिवद्धता	92	
₹.	साधारण सभा सम्बन्धी सूचना	१४	
٧.	साधारण सभा सम्बन्धी अन्य जानकारी	9 ሂ	
ሂ.	अध्यक्षज्यू द्धारा प्रस्तुत सञ्चालक समितिको बार्षिक प्रतिवेदन	१६	
ξ.	कम्पनी ऐन, २०६३ को दफा १०९ वमोजिमको बुँदागत विवरण	२८	
9.	धितोपत्र दर्ता तथा निष्काशन नियमावली २०७३ सँग सम्बन्धित बार्षिक प्रतिवेदन	<b>३</b> 9	
5.	संस्थागत सुशासन सम्बन्धी वार्षिक अनुपालन प्रतिवेदन	३३	
9.	गरिमा विकास बैंक लि.को वार्षिक प्रतिवेदन	४१	
	क. लेखापरीक्षकको प्रतिवेदन	४२	
	ख. वित्तीय स्थिति विवरण	XX	
	ग. नाफा नोक्सान हिसाब	४६	
	घ. नाफा नोक्सान बाँडफाँट हिसाब	89	
	ङ. नगद प्रवाह विवरण	४८	
	च. इक्विटीको विवरण	४९	
	छ. प्रमुख लेखानितीहरु तथा लेखा सम्बन्धि टिप्पणीहरु	५२ - ८६	
90.	सहारा विकास बैंक लि. को वार्षिक प्रतिवेदन	१०५	
	क. लेखापरीक्षकको प्रतिवेदन	१०६	
	ख. वित्तीय स्थिति विवरण	१०९	
	ख. वित्तीय स्थिति विवरण ग. नाफा नोक्सान हिसाब	90९ 990	
	ग. नाफा नोक्सान हिसाब	990	
	ग. नाफा नोक्सान हिसाब घ. नाफा नोक्सान बाँडफाँट हिसाब	990 999	
	ग. नाफा नोक्सान हिसाब घ. नाफा नोक्सान बाँडफाँट हिसाब ङ. नगद प्रवाह विवरण	990 999 99 <i>२</i>	
	ग. नाफा नोक्सान हिसाब घ. नाफा नोक्सान बाँडफाँट हिसाब ङ. नगद प्रवाह विवरण च. इक्विटीको विवरण	990 999 99२ 99३	
99.	ग. नाफा नोक्सान हिसाब घ. नाफा नोक्सान बाँडफाँट हिसाब ङ. नगद प्रवाह विवरण च. इक्विटीको विवरण	990 999 99२ 99३	
99.	ग. नाफा नोक्सान हिसाब घ. नाफा नोक्सान बाँडफाँट हिसाब ङ. नगद प्रवाह विवरण च. इक्विटीको विवरण छ. प्रमुख लेखानितीहरु तथा लेखा सम्बन्धि टिप्पणीहरु	११० १११ ११३ ११६ - १८४	
	ग. नाफा नोक्सान हिसाब घ. नाफा नोक्सान बाँडफाँट हिसाब ङ. नगद प्रवाह विवरण च. इक्विटीको विवरण छ. प्रमुख लेखानितीहरु तथा लेखा सम्बन्धि टिप्पणीहरु	990 999 99२ 99३ 99६ - 95ሂ <b>95६</b>	
92.	<ul> <li>ग. नाफा नोक्सान हिसाब</li> <li>घ. नाफा नोक्सान बाँडफाँट हिसाब</li> <li>ङ. नगद प्रवाह विवरण</li> <li>च. इक्विटीको विवरण</li> <li>छ. प्रमुख लेखानितीहरु तथा लेखा सम्बन्धि टिप्पणीहरु</li> <li>नेपाल राष्ट्र बैंकबाट दिइएका निर्देशनहरु</li> <li>नेपाल राष्ट्र बैंकबाट दिइएका निर्देशन उपर सञ्चालक समितिको जवाफ</li> </ul>	990 999 99३ 99६ - 95ሂ <b>95६</b> 9 <b>5७</b>	
9२. 9३.	ग. नाफा नोक्सान हिसाब घ. नाफा नोक्सान बाँडफाँट हिसाब ङ. नगद प्रवाह विवरण च. इिक्वटीको विवरण छ. प्रमुख लेखानितीहरु तथा लेखा सम्बन्धि टिप्पणीहरु  नेपाल राष्ट्र बैंकबाट दिइएका निर्देशनहरु नेपाल राष्ट्र बैंकबाट दिइएका निर्देशन उपर सञ्चालक समितिको जवाफ संशोधनको लागि प्रस्तुत प्रबन्धपत्रको तीन महले विवरण	990 999 99३ 99६ - 95½ <b>9</b> 56 956	
92. 93. 98.	ग. नाफा नोक्सान हिसाब घ. नाफा नोक्सान बाँडफाँट हिसाब ङ. नगद प्रवाह विवरण च. इक्विटीको विवरण छ. प्रमुख लेखानितीहरु तथा लेखा सम्बन्धि टिप्पणीहरु  नेपाल राष्ट्र बैंकबाट दिइएका निर्देशनहरु नेपाल राष्ट्र बैंकबाट दिइएका निर्देशन उपर सञ्चालक समितिको जवाफ संशोधनको लागि प्रस्तुत प्रबन्धपत्रको तीन महले विवरण वित्तीय भलकहरु	990 999 99३ 99६ - १८४ <b>१८६</b> 9८७ 9८८	
92. 93. 98.	ग. नाफा नोक्सान हिसाब घ. नाफा नोक्सान बाँडफाँट हिसाब ङ. नगद प्रवाह विवरण च. इक्विटीको विवरण छ. प्रमुख लेखानितीहरु तथा लेखा सम्बन्धि टिप्पणीहरु  नेपाल राष्ट्र बैंकबाट दिइएका निर्देशनहरु नेपाल राष्ट्र बैंकबाट दिइएका निर्देशन उपर सञ्चालक समितिको जवाफ संशोधनको लागि प्रस्तुत प्रबन्धपत्रको तीन महले विवरण वित्तीय भलकहरु संस्थापक शेयरधनीहरुको नाम तथा ठेगाना	990 999 993 994 - 954 956 956 957 958	

# सञ्चालक समितिका अध्यक्षको मन्तव्य

गरिमा विकास बैंक लिमिटेडको पन्ध्रौ वार्षिक साधारण सभामा उपस्थित हुनुभएका आदरणीय शेयरधनी महानुभावहरु, पूर्व अध्यक्ष एवं सञ्चालकज्यूहरु, नियमनकारी निकायका प्रतिनिधिज्यूहरु, बाह्य लेखापरीक्षकज्यू आमन्त्रित अतिथिगण, पत्रकार, कर्मचारीहरु एवं उपस्थित सम्पूर्ण महानुभावहरुलाई विकास बैंकको सञ्चालक समिति एवं मेरी व्यक्तिगत तर्फबाट यस सम्मानित साधारण सभामा हार्दिक स्वागत गर्दछु।

यस विकास बैंकले "Access to All" को नारा सहित आफ्नो स्थापनाको १४औं वर्ष पार गरी १४औं वर्षमा प्रवेश गरेको छ। नेपालको बैंकिङ्ग क्षेत्रमा रहेको तीन्न प्रतिस्प्रधात्मक वातावरण साथै विश्वभर महामारीको रूपमा फॅलिईरहेको कोभिड १९ का कारण मानव जनजीवन र मुलुकको आर्थिक गतिविधिहरु प्रभावित भइरहेको परिवेशमा समेत यस विकास बैंकले व्यावसाय विस्तार र मुनाफा बृद्धिमा उत्कृष्ट पहिचान बनाउन सफल भएकोमा हामीले गाँरवको महशुस गरेका छाँ। शेवरधनी महानुभावहरूको निरन्तर साथ, नियमनकारी निकायहरूको प्रभावकारी नियमन एवं सुपरिवेक्षण, ग्राहक महानुभावहरूको अट्ट विश्वास, कर्मचारीहरूको अथक परिश्रमबाटगरिमा विकास बैंक एउटा सबल र विश्वसनीय विकास बैंकको रूपमा स्थापित हुन सफल भएको छ। यसको लागि यहाँहरु सम्पूर्णलाई हार्दिक धन्यवाद व्यक्त गर्नचाहन्छ।

विकास बैंकले आर्थिक वर्ष २०७७/७८ को नियमनकारी समायोजन पछिको सञ्चित मुनाफा तथा शेयर प्रिमियमबाट साविकको सहारा विकास बैंक लिमिटेडलाई प्राप्ति गरे पश्चात् एकिकृत संस्थाको कायम भएको चुक्ता पुँजी रु.३,९४,८१,८३,१०५।०८ (अक्षरेपी तीन अर्व चौरानब्बे करोड एकासी लाख त्रीयासी हजार एक सय पाँच रुपँया पँसा आठ मात्र) को १६ प्रतिशतले हुन आउने रकम रु.६३,९७,०९,२९६।८९ (अक्षरेपी त्रीसट्टी करोड सत्र लाख नौ हजार दुई सय छयानब्बे रुपँया र पैसा एकासी मात्र) बराबरको बोनस शेयर वितरण गर्ने प्रस्ताव यस सम्मानित सभामा स्वीकृतिको लागि प्रस्तुत गरेका छाँ।



श्याम प्रसाद बस्याल अध्यक्ष

कोभिड-५९ को पहिलो लहरबाट नराम्ररी गाँजिएको उद्योग, व्यवसाय तथा मुलुकको अर्थतन्त्र राम्रो सँग तङ्ग्रिन नपाउदै पुनः सुरु भएको दोस्रो लहरका कारण मुलुकले २०७६ बँशाख देखि भण्ड २(दुई) महिना पूर्ण र आशिक बन्दा-बन्दीको सामना गर्नुपन्यो। विदेशी मुद्राको मुख्य श्रोतको रुपमा रहेको पर्यटन उद्योग अभै उद्दन सकेको अवस्था छैन भने कोभिड १९ का कारण व्यवसायिक क्षेत्र साथै देशको अर्थतन्त्रमा समस्याहरू धपिएको र यसबाट बँकिङ्क क्षेत्रलाई समेत कठिनाई भएको व्यहोरा सबैमा विदितै छ । कोभिड संक्रमण नियन्त्रणात्मक प्रावधानहरू कार्यान्वयन गर्नु पर्ने अवस्था समय समयमा देखिइरहेको, वित्तीय क्षेत्रमा तरलता अभाव बढ्दै गएको, कोपको लागतमा बृद्धि भएको लगायतका परिस्थितबाट बैकिङ्क क्षेत्रमा चुनौतिहरू धपिएको छ।





आदरणीय शेयरधनी महानुभावहरु, संस्थागत सक्लतामा अभः सधार गर्न, दीर्घकालिन र दिगो व्यवसाय विस्तार तथा मनाफा बद्धि संगै शेयरधनीहरुको लाभाश बृद्धिका लागि यस विकास बैंकले विकास बैंकको १४औं सभामा प्रतिबद्धता व्यक्त गरे बमोजिम पञ्चवर्षीय रणनैतिक कार्ययोजना (5 Years Strategic Action Plan) तयार गरी सोहि बमोजिम व्यवसायिक गतिविधिहरू अधि बढाईएको छ। विकास बैंकले आन्तरिक नियन्त्रण प्रणालीलाई थप व्यवस्थित गर्ने, कारोवार संचालनमा प्रविधिको प्रयोगमा जोड दिने, निक्षेप तथा कर्जा लगानीलाई सन्तुलित रुपमा बृद्धि गर्ने, कर्जाको गुणस्तरमा थप सुधार गर्दै कृषि, साना तथा मभौला व्यवसाय लगायतका क्षेत्रहरुमा कर्जा लगानी विस्तार गर्ने कार्यलाई प्राथमिकतामा राख्दै शेयरधनीहरुलाई उचित प्रतिफल प्रदान गर्ने रणनीति लिएको छ। विकास बैंकका सेवाग्राहीहरुलाई छिटो छरितो र बिना भन्भट सेवा प्रदान गर्नका लागि हामी प्रतिवद्ध रहेका छी। संस्थागत शुसासन कायम राख्दै व्यवसाय विस्तार मार्फत शेयरधनीहरुको प्रतिफल बृद्धि एवं समाजमा रोजगरी सिर्जना र उद्यमशिलता विकास गर्दै देशको आर्थिक उन्नतीमा समेत सहयोग पऱ्याउन इमान्दारिताका साथ अधि बढि रहेकाछै।

विकास बैंकले प्रदेश नं.२ (मधेश प्रदेश) मा आफनो उपस्थितिलाई बलियो बनाउन सर्लाही जिल्लाको सदरमुकाम मंलङ्कवामा केन्द्रीय कार्यालय रहेको साविकको सहारा विकास बैंक लिमिटेडलाई प्राप्ति गरी मिति २०७८/०७/२८ बाट एकिकृत कारोवार गरे पश्चात् गर्नु पर्ने प्रक्रियागत कार्यहरुका कारण विकास बैंकको साधारण सभा समेत ढिला हुन गएको छ । आगामी वर्ष समयमै वार्षिक साधारण सभा सम्पन्न गर्ने प्रतिबद्धता व्यक्त गर्न चाहन्छु । विकास बैंकले समिक्षा अवधिमा नवलपुरको गैडाकोट, रुपन्देहीको कोटिहवा, रीतहटको चन्द्रपुर, पोखराको बगर, बाराको कलैया, धनुषाको जनकपुर, लिलितपुरको इमाडोल, भक्तपुरको गट्टाघर, बाँकेको कोहलपुर, गोरखांको गोरखां बजार र काठमाण्डांको कुलेश्वर, ढुगेधारा, सतुद्याल, पेप्सीकोला, मैतिदेवीमा गरि १५ स्थानमा नयाँ शाखा कार्यालयहरु स्थापना गरेको छ। साविक सहार विकास बैंक लिमिटेड प्राप्ति मार्फत थपिएका मंलङ्कवा, लालकदी, इश्वरपुर, बरधहवा शाखाहरु तथा गोदाइता एक्सठेन्सन काउन्टर र चाल आ.व.मा स्थापना गरिएका नयाँ शाखा कार्यालयहरू भूमका शाखा सनसरी, पथरी शाखा मोरङ, गुलरीया शाखा बर्दिया, सातदोवाटो शाखा ललितपुर, माछापोखरी शाखा काठमाण्डी, चन्द्रगढि शाखा फापा, भूरोगांउ शाखा वर्दिया, धनकृटा शाखा धनकृटा तथा स्याङ्कजा जिल्लाको मिंदीमा खोलिएको एक्सठेन्सन काउन्टर समेत हाल सात वट प्रदेशमा जम्मा १९८ शाखा कार्यालयहरू र दुई वटा एक्सटेन्सन काउन्टर मार्फत सेवा प्रवाह गरिरहेको जानकारी गराउंदछ।

गरिमा परिवारको ख्वातीलाई अभ विस्तार गर्न साथै संस्थागत लाभका निमित्त गरिमा विकास बैंकको ४१.२० प्रतिशत शेयर स्वामित्व रहने गरी काठमाण्डी महानगरपालिका हात्तिसारमा केन्द्रीय कार्यालय रहेको के.सी.एल. अस्टयट क्यपिटल लिमिटेड. विकास बैंकको सहायक कम्पनीको रुपमा गरिमा क्यापिटल लिमिटेडको नामबाट सेवा प्रवाह गर्नका लागि आवश्यक सम्पूर्ण प्रक्रिया परा भैसकेको छ । साथै गरिमा विकास बैंक लिमिटेडका संस्थापक शेवरधनोहरु, पूर्व सञ्चालकहरु, कर्मचारी तथा शुभविन्तकहरु समेतको लगानी रहने गरि गरिमा जनरल इन्स्योरेन्स कम्पनी संस्थापना गर्ने अभियान अगाडि बढिरहेको छ । आगामी दिनमा यस विकास बैंकमा आवद्ध संस्थापक शेयरधनीहरु तथा श्भिचिन्तकहरु समेतबाट सञ्चालन गर्न प्रकिने विविध व्यवसायिक सम्भाव्यताको विस्तृत अध्ययन गरी सम्भाव्य क्षेत्रहरू पहिचान गर्ने र दीर्घकालमा गरिमा ग्रुप अफ कम्पनीको अवधारणालाई व्यापक बनाउने सोचका साथ अगाडि बढिरहेको जानकारी गराउन चाहान्छ।

गरिमा विकास बैंकले हाल सम्म हासिल गरेका उपलब्धिहरु तथा गतिविधिहरुका बारेमा वार्षिक प्रतिवेदनमा विस्तृत रूपमा उल्लेख गरिएको व्यहोरा जानकारी गराउदछ।

अन्त्यमा, यस विकास बैंकको उन्नित, प्रगित र सम्बृद्धिको यात्रामा हामा हरेक कृयाकलापहरुमा सदैव गहिरो अधिरुचि देखाई हामीलाई राय सुफाव दिनु हुने आदरणीय शेयरधर्नी महानुभावहरु, पूर्व अध्यक्ष एवं सञ्चालकञ्चूहरु, नियमनकारी निकायहरु, सञ्चार क्षेत्र, ग्राहक, सञ्चालक समितिका सदस्यहरु तथा कर्मचारी लगायत यस विकास बैंकलाई प्रत्यक्ष अप्रत्यक्ष रुपले सहयोग पुन्याउनु हुने सम्पूर्ण शुभेच्छुकहरु प्रति हार्दिक आधार व्यक्त गर्दछु। विकास बैंकको सेवा प्रवाह र कार्य सम्पादनको गुणस्तरलाई अभ्र माथि पुन्याउन आदरणीय ग्राहक महानुभावहरु, श्रोयरधनी महानुभावहरु लगायत सम्पूर्ण सरोकारवाला पश्चरुक्चाट आगामी दिनमा समेत सहयोगको अपेक्षा राख्दै यस विकास बैंकले अभ्र बढ़ी सेवा प्रवाह गर्दै संस्थागत सफलतामा थप उनाई लिनेछ भन्ने विश्वास लिएको छ।

धन्यवाद ।

मिति : २०७८/१२/१८

श्याम प्रसाद बस्याल अध्यक्ष सञ्चलक समिति



# प्रमुख कार्यकारी अधिकृतको प्रतिबद्धता

गरिमा विकास बैंक लिमिटेडको यस गरिमामय पन्ध्रौ वार्षिक साधारण सभाको अध्यक्षता गर्नु भएका यस विकास बैंकका आदरणीय अध्यक्षन्यू, सञ्चालकञ्चूहरु, पूर्व अध्यक्षन्यूहरु तथा सञ्चालकञ्चूहरु, संस्थापक शेयरधनी लगायत उपस्थित हुनुभएका शेयरधनी महानुभावहरु, नियमनकारी निकायका प्रतिनिधिज्यूहरु, बाह्य लेखापरीक्षकञ्चू, आमन्तित अतिथिगण, कर्मनारी मित्रहरु, पत्रकार एवं उपस्थित सम्पूर्ण महानुभावहरुमा विकास बैंक एवं मेरो व्यक्तिगत तर्फबाट यस सम्मानित साधारण सभामा हर्दिक स्वागत व्यक्त गर्दछ।

कोभिड १९ का कारण व्यवसायिक क्षेत्र साथै देशको अर्थतन्त्रमा समस्याहरु थपिएको र यसबाट बैकिङ्ग क्षेत्रलाई समेत कठिनाई भएको व्यहोरा सबैमा विदितै छ । विश्वव्यापी रूपमा फैलिएको कारोना महामारीको विषम परिस्थितिका कारण आर्थिक वर्ष २०७७/७८ चुनौतिपुणं रहयो । कोभिड-१९ को पहिलो लहरबाट नराम्नरी गाँजिएको उद्योग, व्यवसाय तथा मुलुकको अर्थतन्त्र राम्रोसँग तङ्ग्रिन नपाउँदै पनः सरु भएको दोस्रो लहरका कारण २०७८ वैशाख देखि पुन: भण्डै २ महिना पूर्ण र आशिक बन्दा-बन्दीको सामना गर्नुपन्यो । नेपालको बँकिङ्ग क्षेत्रमा रहेको तींब्र प्रतिस्पर्धात्मक वातावरण साथै विश्वभर महामारीको रूपमा फैलिईरहेको कोभिड १९ का कारण मानव जनजीवन र मुलुकको आर्थिक गतिविधिहरू प्रभावित भइरहेको परिवेशमा समेत सेवाग्राहीहरूको विश्वास तथा यहाँहरूको सहयोगले यस विकास बैंकले व्यावसाय विस्तार र मुनाफा बृद्धिमा उत्कष्ट पहिचान बनाउन सफल भएको छ । व्यवसायको विस्तार बिना कुनै पनि सँस्थाले गति लिन सक्दैन । असहज परिस्थितिका बाबजुद सञ्चालक समितिबाट स्वीकृत आर्थिक वर्ष २०७७/७८ को बजेट मार्फत निर्धारित निश्चेप संकलन तथा कर्जा प्रवाहको लक्ष्य हासिल गर्न सफल भएका छौ । विकास बैंकले आ.व. २०७७/७८ मा निक्षेपमा भागडे ४६.५२ प्रतिशतले बृद्धि गरी मिति २०७८ आषाढ मसान्त सम्म ६६ अर्व २५ करोड़ रुपैयां निक्षेप संकलन भएको छ भने कर्जा तथा सापटमा करिव ५२.६९ प्रतिशतले बुद्धि गरी मिति २०७८ आषाढ मसान्त सम्म ४३ अर्व ६६ करोड रुपैया पुगेको छ। निक्षेप संकलन तथा कर्जा प्रवाहका हिसावले विकास वैंकहरुका बिचमा गरिमा विकास बैंक दोस्रो स्थानमा रहेको जानकारी गराउन चाहन्छ। कोभिड महामारीको प्रभाव वित्तीय बजारमा कायम रहेको अवस्थामा समेत विकास बैंकले निष्क्रिय कर्जा अनुपात घटी २०७८ असार मसान्तमा ०.७२ प्रतिशत कायम भएको छ। अघिल्लो आर्थिक वर्षको तलनामा खद व्याज आम्दानीमा २२.२२ प्रतिशत, सञ्चालन मुनाफामा ४६.०८ प्रतिशत साथै खुद मुनाफामा ४४.८८ प्रतिशतले बुद्धि भएको छ। विकास बैंकले वित्तीय पहुच अभिबुद्धि साथै जोखिम समेतलाई मध्यनजर राख्दै साना कर्जा प्रवाहलाई विशेष जोड दिई आफनो व्यवसायिक गतिविधिलाई अगाडि बहाईरहेको छ। २०७८ आषाढ मसान्तको आँकडाको आधारमा हेर्दा



गोविन्द प्रसाद ढकाल प्रमुख कार्यकारी अधिकृत

कुल कर्जा प्रवाहमा एक करोड़ सम्मको कर्जाको अनुपात फण्डै ७८ प्रतिशत कायम रहेको छ। त्यस्तै मिति २०७८ आषाढ मसान्तमा विकास बैंकको पुँजिकोष अनुपात १९.४३ प्रतिशत, तरलता अनुपात २६.४६ प्रतिशत, मूल्य आम्दानी अनुपात २३.९९, प्रति शेयर आम्दानी रु.२२.७५, प्रति शेयर नेटवर्थ रु. १४५.४९ रहेको छ। यस विकास बैंकले समिक्षा अवधिमा आफ्ना समग्र परिसूचकहरुलाई नेपाल राष्ट्र बैंकले तोकेको सीमा धित्र कायम राखेको छ। विकास बैंकले डिजिटल बैंकिङ्ग व्यवसायलाई उच्च प्राथमिकतामा राख्नै एटिम कार्ड, मोवाईल बैंकिङ्ग, इन्टरनेट बैंकिङ्ग र क्यु आर कोडको व्यवसाय समेत उल्लेख्य रुपमा विस्तार गरिरहेको छ।

विकास बैंक र वाणिन्य बैंकले प्रवाह गर्ने सेवा सुविधामा खास दुलो अन्तर नभएको बर्तमान परिप्रेक्षमा सेवा प्रवाह मार्फत् ग्राहक सन्तुष्टि अभिवृद्धि गर्दै ग्राहक संख्या बढाउन् पर्ने आवश्यकता छ । बैंक व्यवस्थापन यस सन्दर्भमा सजग रहेको जानकारी गराउँदछ । विकास बैंकले निक्षेप संकलन, कर्जा प्रवाह, विदेशि विनिमय सुविधा, विग्रेषण सेवा, ABBS सुविधा, अन्तरबैंक भुक्तानी सुविधा, ३६५ दिने बैंकिङ्ग सेवा तथा सन्ध्याकालिन काउण्टर सेवा, सि–आश्वा (CASBA) सुविधा, लकर सेवा, ATM सुविधा, SMS Banking, Mobile Banking, Internet Banking, QR Code Payment System, Online खाता खोल्न सिकने सुविधा, Smart Teller सुविधा लगायतका अन्वाधुनिक बैंकिङ्ग सेवा सुविधा प्रवाह गरिने रहेकोछ र आगामी दिनमा सेवा प्रवाहमा थप प्रभावकारिता अधिवृद्धि गर्दै ग्राहक सन्तुष्टि मार्फत् व्यवसाय विस्तारमा ध्यान केन्द्रित गरिनेछ।



गरिमा विकास बैंकले समयानुकुल प्रविधि प्रयोगमा आफुलाई स्तरोन्नित गर्दै आईरहेको छ। चालु आर्थिक वर्षमा विकास बैंकको सभर (Server) को क्षमता बढाईसिकएको छ। त्यस्तै कागजी कामलाई कम गर्ने साथै समग्र कर्जा प्रवाह प्रक्रियालाई व्यवस्थित गर्नेका लागी Credit Automation प्रणालीको प्रयोग गरिसिकएको छ। आन्तरिक नियन्त्रण प्रणालीलाई मजबूत बनाउदै दैनिक कार्य सञ्चालनमा थप उत्कृष्टता हासिल गर्ने साथै जोखिम न्यूनिकरणका लागि बजेट अनुगमन तथा खर्च स्वीकृति प्रकृया, टिप्पणी तथा आदेशहरू तयार गर्ने लगायतका कार्यमा समेत अटोमेटेड प्रणाली (Automated System) प्रयोगको लागि आन्तरिक गृहकार्य भैरहेको छ।

विकास बैंकको उन्तती र प्रगतिमा मानव संशाधनको गुणस्तरले महत्वपूर्ण भुमिका खेल्ने भएकोले योग्य र उपयुक्त कर्मचारीको छनीट, नियुक्ति, क्षमता अभिवृद्धि र बृत्ति विकासलाई यस विकास बैंकले उच्च प्राथमिकतामा राख्दै आएकोछ। उच्च स्तत्को ग्राहक सेवा, सेवामा तत्परता, चुस्त आन्तरिक नियन्त्रण प्रणाली, नियमन र अनुपालनामा प्रतिवद्ध जनशक्ति तथार गर्न साथै विकास बैंकमा कार्यरत कर्मचारीहरूको दक्षता अभिवृद्धि गराउन कर्मचारीहरूलाई समय समयमा विभिन्न आन्तरिक तथा बाह्य तालिम, सेमिनार र गोष्ठीहरूमा सहभागी गराउने गरिएको छ। हरेक कर्मचारीहरूलाई संस्था प्रति प्रतिवद्ध र अनुशासित बनाउन यस विकास बैंकले बिभिन्न ब्यबरथापकीय नीति एव उपायहरू अवसन्वन गरिएहेको छ र आगामी दिनमा समेत निरन्तरता दिइनेछ।

विकास बैंकले संस्थागत सुशासनलाई आफ्नो स्थापना देखि नै उच्च प्राथमिकतामा राख्यै आएको छ । आगामी दिनमा संस्थागत सुशासन तथा पारदर्शिताका सन्दर्भमा अभ सुदृढ हुँदै जाने कुरामा विश्वस्त पानं चाहन्छु । संस्थागत सामाजिक उत्तरदायित्व अन्तर्गत विकास बैंकले विभिन्न सहयोगका गतिविधिहरु साथै वित्तीय साक्षरता लगायतका कार्यक्रमहरु सञ्चालन गरिनै रहेको र आगामी दिनमा सो को निरन्तरता साथै प्रभावकारितामा जोड दिई एक जिम्मेवार संस्थागत नागरिकको भुमिका निर्वाह गरिनेछ। कोभिड संक्रमण नियन्त्रणका निम्ति व्यवसायमा नकारात्मक प्रभाव पर्ने विभिन्न नियन्त्रणात्मक प्रावधानहरू कार्यान्वयन गर्नु पर्ने अवस्था समय समयमा देखिइरहेको साथै चालु आ.व.को पहिलो त्रैमासबाट वित्तीय क्षेत्रमा तरलता अभाव बढ्दै गएको, बचत निक्षेपको अनुपात घट्दै गएको, कोषको लागतमा बृद्धि भएका कारण ब्यवसाय विस्तार एवं आम्दानीमा संकुचन आउन सक्ने आदि अवस्थाले बँकिङ्ग क्षेत्रमा चुनौति थिपएको छ। तसर्थ संस्थाको दिगो विकासका लागि गुणस्तरीय कर्जा प्रवाह, निक्षेप संकलनमा बचत निक्षेपको अनुपात बृद्धि, समय सापेक्ष Digital Banking व्यवसायको कारोवार बृद्धि गर्न तर्फ थप ध्यान केन्द्रित गरिनेछ। आन्तरिक नीति नियमहरूको समयानुकुल तर्जुमा तथा पुनरावलोकन गर्ने कार्यलाई निरन्तरता दिईनेछ साथै जोखिम व्यवस्थापन कार्यलाई थप प्रभावकारी बनाउँदै आन्तरिक नियन्त्रण प्रणालिलाई अभ बिलयो बनाइनेछ।

अन्त्यमा, सञ्चालक समितिबाट प्राप्त निरन्तर मार्गदर्शन र विश्वासको लागि हार्दिक आभार व्यक्त गर्न चाहन्छु। आदरणीय शेयरधनी महानुभावहरु, पूर्व अध्यक्ष तथा सञ्चालक, नियमनकारी निकायहरु, सञ्चार क्षेत्र, सेवाग्राही तथा कर्मचारीहरु लगायत यस विकास बैंकलाई प्रत्यक्ष अप्रत्यक्ष रुपले सहयोग पुऱ्याउनु हुने सम्पूर्ण शुभेच्छुकहरु प्रति हार्दिक धन्यवाद व्यक्त गर्दछु। आगामी दिनमा समेत विगतमा जस्तै निरन्तर सहयोगको अपेक्षा राख्दै यस विकास बैंकलाई सँस्थागत सफलताको थप उचाईमा पुऱ्याउन निरन्तर लागिपरिरहने प्रतिबद्धता व्यक्त गर्दछु।

धन्यवाद ।

मिति : २०७८/१२/१८

गोविन्द प्रसाद हकाल प्रमुख कार्यकारी अधिकृत



# गरिमा विकास बैंक लिमिटेडको

# पन्ध्रौँ बार्षिक साधारण सभा सम्बन्धी सूचना

(प्रथम पटक प्रकाशित मिति : २०७८ फागुन २६ विहिवार, कारोबार राष्ट्रिय दैनिक)

यस गरिमा विकास बैंक लिमिटेडको मिति २०७८ फागुन २५ गते दिनको ४:०० बजे बसेको सञ्चालक समितिको २७२ औं बैठकको निर्णय अनुसार कम्पनीको पन्ध्रौँ वार्षिक साधारण सभा निम्न मिति, समय र स्थानमा देहायका विषयहरुमा छलफल गर्न बस्ने भएकोले सम्पूर्ण शेयरधनी महानुभावहरुको उपस्थितिको लागि यो सूचना प्रकाशित गरिएको छ।

सभा बस्ने मिति, समय र स्थान

मिति: - २०७८ चैत १८ गते शुक्रवार (तद्नुसार अप्रिल १, २०२२)

समय :- विहान १०:३० बजे

स्थान :- होटल पोखरा ग्राण्ड, बिरौटा, पोखरा, कास्की।

## (क) सामान्य प्रस्तावहरु

- (१) अध्यक्षज्यू को मन्तव्य सहित सञ्चालक समितिको आर्थिक बर्ष २०७७/७८ को वार्षिक प्रतिवेदन छलफल गरी पारित गर्ने।
- (२) लेखापरीक्षकको प्रतिवेदन सिहतको गरिमा विकास बैंक लिमिटेड तथा साविक सहारा विकास बैंक लिमिटेडको २०७८ आषाढ मसान्तको वासलात तथा आर्थिक बर्ष २०७७/७८ को नाफा नोक्सान हिसाव र नगद प्रवाह विवरण तथा सो सँग सम्बन्धित अनुसूचीहरु सिहतको वित्तीय विवरण पारित गर्ने।
- (३) लेखापरीक्षण सिमितिको सिफारिश बमोजिम गरिमा विकास बैंक लिमिटेडको आर्थिक बर्ष २०७८/७९ को लेखापरीक्षण गर्न तथा साविक सहारा विकास बैंक लिमिटेडको मिति २०७८/०७/२७ गते सम्मको वित्तीय विवरण प्रमाणित गर्नका लागि लेखापरीक्षक नियुक्त गर्ने र निजको पारिश्रमिक तोक्ने।

# (ख) विशेष प्रस्तावहरु

- (9) सञ्चालक सिमितिले प्रस्ताव गरे बमोजिम साविक सहारा विकास बैंक लिमिटेडलाई प्राप्ति गरे पश्चात हाल कायम चुक्ता पुँजी रु.३,९४,८१,८३,१०४।०८ (अक्षरेपी तीन अर्व चौरानब्बे करोड एकासी लाख त्रियासी हजार एक सय पाँच रुपैयाँ र पैसा आठ मात्र) को १६ प्रतिशतले हुन आउने रकम रु.६३,१७,० ९,२९६।८१ (अक्षरेपी त्रिसट्टी करोड सत्र लाख नौ हजार दुई सय छयानब्बे रुपैयां र पैसा एकासी मात्र) बराबरको बोनस शेयर बितरण गर्ने सम्बन्धी प्रस्ताव पारित गर्ने । साथै, बोनस शेयर जारी गर्दा दशमलव पछिको शेयर (Fraction Share) अंकलाई पछि समायोजन गर्ने गरी यथावत राख्ने । (गरिमा विकास बैंक लिमिटेडमा साविक सहारा विकास बैंक लिमिटेड प्राप्ति भई एकीकृत कारोबार गरिएको सन्दर्भमा प्रस्तावित लाभांशमा तिर्नु पर्ने कर मिति २०७८ कार्त्तिक २८ गते कायम शेयरधनीहरुको हकमा छुट पाउने भएकाले सो मिति भन्दा पछाडी दोस्रो बजारबाट शेयर खरिद बिक्री भई कायम शेयरधनीहरुले प्रस्तावित लाभांश बापत नियमानुसार तिर्नु बुभाउनु पर्ने लाभांश कर नगदै भुक्तान गर्नु पर्नेछ।)
- (२) बैंक तथा वित्तीय संस्था सम्बन्धी ऐन, २०७३ मा रहेको ब्यवस्था बमोजिम विकास बैंकको चुक्ता पुँजीको कम्तिमा ५१ प्रतिशत शेयर स्वामित्व संस्थापक समूहका शेयरधनीहरुको हुनुपर्नेमा गरिमा विकास बैंक लिमिटेडमा साविक सहारा विकास बैंक लिमिटेड प्राप्ति भई शेयर अभिलेखन हुँदा संस्थापक शेयरधनीहरुको स्वामित्व ५१ प्रतिशत कायम नहुने अवस्था सिर्जना भएकोले नेपाल राष्ट्र बैंक लगायतका नियामक निकायको स्वीकृति प्राप्त गरी विकास बैंकले प्रस्ताव गरेको बोनश शेयर वितरण पश्चात कायम हुने कूल चुक्ता पुँजीको ५१ प्रतिशत संस्थापक शेयर कायम हुने गरी अपुग १०९,८११ कित्ता संस्थापक शेयर निष्काशन गर्ने प्रस्ताव पारित गर्ने।
- (३) विशेष प्रस्ताव नं. (१) र (२) पारित भए बमोजिम हुने गरी विकास बैंकको प्रवन्धपत्रमा आवश्यक संशोधन गर्ने सम्बन्धी प्रस्ताव पारित गर्ने ।
- (४) गरिमा विकास बैंक लिमिटेड र अन्य ईजाजतपत्रप्राप्त बैंक तथा वित्तीय संस्था (हरु) एक आपसमा गाभ्ने/गाभिने (Merger) तथा गरिमा विकास बैंक लिमिटेडले अन्य बैंक तथा वित्तीय संस्था(हरु) प्राप्ति गर्ने (Acquisition) सम्बन्धमा उपयुक्त बैंक तथा वित्तीय संस्था(हरु) खोजी गर्न, उपयुक्त लागेको बैंक तथा वित्तीय संस्था सँग मर्जर तथा एक्विजिसन सम्बन्धी सहमतिपत्र (Memorendum of Understanding) तयार गरी हस्ताक्षर गर्न, सम्पूर्ण चल अचल सम्पत्ति तथा दायित्व मूल्यांकन (Due Diligence Audit) गर्ने मूल्यांकनकर्ता लेखापरीक्षक नियुक्त गर्न, निजको पारिश्रमिक तोक्न र निजबाट बैंकको सम्पूर्ण चल अचल सम्पत्ति तथा दायित्व मूल्यांकन (Due Diligence Audit) गराउने, तथा गाभ्ने/गाभिने (Merger) वा प्राप्ति गर्ने (Acquisition) सम्बन्धी निकायहरुसँग सहमित लिने, गाभ्ने/गाभिने (Merger) वा प्राप्ति गर्ने (Acquisition) सम्बन्धी कार्यको लागि प्रवन्धपत्र तथा नियमावलीमा आवश्यक संशोधन गर्नुपर्ने भएमा सो समेत गर्ने लगायतका सम्पूर्ण प्रऋ्या अवलम्बन गरी एक आपसमा गाभ्ने/गाभिने (Merger) वा प्राप्ति गर्ने (Acquisition) सम्बन्धी सम्पूर्ण कार्य गर्न सञ्चालक सिमितिलाई अख्तियारी प्रदान गर्ने सम्बन्धी प्रस्ताव पारित गर्ने।



(५) विकास बैंकको प्रवन्धपत्रमा भएका संशोधनको स्वीकृति लिने ऋममा नेपाल राष्ट्र बैंक, कम्पनी रिजष्ट्रारको कार्यालय, नेपाल धितोपत्र बोर्ड लगायतका नियमनकारी निकायबाट फेरबदल, परिमार्जन, थपघट तथा संशोधन गर्नको लागि निर्देशन प्राप्त भएमा सो कार्य गर्नका लागि सञ्चालक समितिलाई अख्तियारी प्रदान गर्ने सम्बन्धी प्रस्ताव पारित गर्ने।

# (ग) विविध

## साधारण सभा सम्बन्धी अन्य जानकारी:

- १. पन्ध्रौँ वार्षिक साधारण सभा प्रयोजनका लागि मिति २०७८ चैत ४ देखि २०७८ चैत १८ गते सम्म यस विकास बैंकको शेयरधनी दर्ता िकताब बन्द (Book Close) रहनेछ। मिति २०७८ चैत २ गते सम्म नेपाल स्टक एक्सचेञ्ज लिमिटेडमा कारोबार भई सि.डि.एस. एण्ड क्लियरिङ्क लिमिटेडबाट राफसाफ भएको र प्रचलित नियमानुसार शेयरधनी दर्ता किताबमा कायम रहेका शेयरधनीहरु सो सभामा भाग लिन तथा लाभांश प्राप्त गर्नको लागि योग्य हुनेछन्।
- २. शेयरधनी महानुभावहरूले आर्थिक बर्ष २०७७/७८ को वार्षिक प्रतिवेदन पुस्तिका यस विकास बैंकको केन्द्रीय कार्यालय लाजिम्पाट काठमाण्डौ, सभागृहचोक पोखरा कास्की स्थित विकास बैंकको पोखरा क्लस्टर कार्यालय वा शेयर रजिष्ट्रार एनआईविएल एस क्यापिटल लिमिटेड लाजिम्पाटबाट प्राप्त गर्न सक्नुहुनेछ। उक्त प्रतिवेदन विकास बैंकको वेभसाईट www.garimabank.com.np मा हेर्न र डाउनलोड गर्न समेत सिकनेछ।
- ३. सभामा उपस्थित हुने सम्पूर्ण शेयरधनीहरुले शेयर प्रमाण-पत्र वा डि-म्याट खाताको विवरण र आफ्नो परिचय खुल्ने प्रमाण (जस्तै: नागरिकता, मतदाता परिचय पत्र, वा अन्य कुनै परिचय-पत्र) अनिवार्य रुपमा साथमा लिई आउनुहुन अनुरोध छ। साथै विकास बैंकको पन्ध्रौं वार्षिक साधारण सभामा शेयरधनी महानुभावहरुले जुम मिटिङ (Zoom Meetting) प्रविधि मार्फत समेत अवलोकन गर्न सिकने ब्यवस्था मिलाइएको छ। यसको लागि विकास बैंकले शेयरधनी महानुभावहरुलाई शेयर रिजष्ट्रार मार्फत प्राप्त हुने अभिलेखमा उल्लेखित मोबाइल नम्बरमा मिटिङ आईडी र पासकोड सम्बन्धी जानकारी उपलब्ध गराइनेछ। कोभिड १९ को जोखिमलाई मध्यनजर गर्दे सभामा भौतिक रुपमा उपस्थित हुनुहुने शेयरधनी महानुभावहरुलाई मास्क लगाउने लगायतको प्रचलित सुरक्षा मापदण्डहरुको पालना गर्नुहुनका लागी अनुरोध गरिन्छ।
- ४. सभामा भाग लिन वा मतदान गर्नका लागि प्रतिनिधि (प्रोक्सी) नियुक्त गर्न वा प्रोक्सी बदर गरी नयाँ प्रतिनिधि (प्रोक्सी) नियुक्त गर्न अर्को प्रोक्सी दिन चाहने शेयरधनीहरुले सो सम्बन्धी निवेदन (प्रोक्सी फारम) भरी काठमाण्डौ जिल्ला काठमाण्डौ महानगरपालिका वार्ड नं. २ लाजिम्पाट स्थित विकास बैंकको केन्द्रीय कार्यालय वा कास्की जिल्ला, पोखरा महानगरपालिका वडा नं. द सभागृहचोक स्थित विकास बैंकको पोखरा क्लष्टर कार्यालयमा सभा शुरु हुनु भन्दा किम्तिमा ४८ घण्टा अगाडि अर्थात मिति २०७८ चैत १६ गते बिहान १०:३० बजे भित्र दर्ता गरी सक्नु पर्नेछ। यसरी प्रतिनिधि (प्रोक्सी) नियुक्त गर्दा विकास बैंकको शेयरधनीलाई मात्र नियुक्त गर्न सिकनेछ। विकास बैंकको शेयरधिन बाहेक अन्य व्यक्तिलाई प्रोक्सी दिन र एकभन्दा बढी व्यक्तिलाई आफ्नो शेयर विभाजन गरी तथा अन्य कुनै किसिमबाट छुट्याई प्रोक्सी दिन पाइने छैन्, यसरी दिएको प्रोक्सी बदर हुनेछ। प्रतिनिधि (प्रोक्सी) नियुक्त गरिसक्नु भएको शेयरधनी स्वयं सभामा उपस्थित भई हाजिरी किताबमा दस्तखत गर्नु भएमा उक्त प्रोक्सी स्वतः बदर हुनेछ।
- ४. नावालक वा मानसिक सन्तुलन ठीक नभएका शेयरधनीहरुको सन्दर्भमा शेयरधनी दर्ता किताबमा संरक्षकको रुपमा नाम लेखिएको व्यक्तिले मात्र संरक्षकको हैसियतले सभामा भाग लिन, छलफल गर्न, प्रतिनिधी नियुक्त गर्न र मतदान गर्न सक्नु हुनेछ।
- ६. संयुक्त रुपमा शेयर खरिद गर्ने शेयरधनीको हकमा शेयरधनी दर्ता किताबमा जसको नाम पहिले उल्लेख गरिएको छ, सो व्यक्ति वा संयुक्त शेयरधनीहरुको सर्वसम्मतिबाट आफुहरु मध्ये नियुक्त व्यक्तिले मात्र सभामा भाग लिन, छलफल गर्न, प्रतिनिधि नियुक्त गर्न र मतदान गर्न सक्नुहुनेछ।
- ७. शेयरधनी महानुभावहरुको सुविधाको लागि हाजिरी पुस्तिका सभा स्थलमा साधारण सभा सम्पन्न हुने दिन विहान ९:३० बजे देखि नै खुल्ला गरिनेछ। साधारण सभामा भाग लिने प्रत्येक शेयरधनी महानुभावहरुले सभा हुने स्थानमा उपस्थित भई तहाँ रहेको हाजिरी पुस्तिकामा दस्तखत गर्नुपर्नेछ।
- ८. विविध शिर्षक अन्तर्गत कुनै विषयमा छलफल गर्न आवश्यक ठानेमा शेयरधनी महानुभावहरुले आफुले प्रस्तुत गर्न चाहेको विषय बारे सभा हुनु भन्दा ७ दिन अगावै अर्थात मिति २०७८ चैत ११ गते कार्यालय समय भित्र विकास बैंकको केन्द्रीय कार्यालय, लाजिम्पाट, काठमाण्डौमा लिखित रुपमा जानकारी दिनु पर्नेछ। यसरी लिखित रुपमा पूर्व जानकारी नगराएको विषयमा सभामा छलफल तथा निर्णय गरिने छैन।
- ९. साधारण सभा सम्बन्धमा थप जानकारी आवश्यक परेमा कार्यालय समय भित्र विकास बैंकको केन्द्रीय कार्यालय, लाजिम्पाट, काठमाण्डौमा सम्पर्क राख्न समेत अनुरोध गरिन्छ।

सञ्चालक समितिको आज्ञाले, माधव प्रसाद उपाध्याय (कम्पनी सचिव)



# गरिमा विकास बैंक लिमिटेडको

# पन्ध्रौ बार्षिक साधारणसभा

# सञ्चालक समितिको तर्फबाट अध्यक्षद्धारा प्रस्तुत बार्षिक प्रतिवेदन

आर्थिक बर्ष २०७७/७८

आदरणीय शेयरधनी महानुभावहरु,

यस गरिमा विकास बैंक लिमिटेडको पन्ध्रौ बार्षिक साधारण सभामा उपस्थित हुनुभएका आदरणीय शेयरधनी महानुभावहरु, पूर्व अध्यक्ष तथा सञ्चालकज्यूहरु, नियमनकारी निकायका प्रतिनिधिज्यूहरु, बाह्रय लेखापरीक्षकज्यू, कर्मचारीहरु, पत्रकार महानुभावहरु एवं उपस्थित सम्पूर्ण महानुभावहरुलाई विकास बैंकको सञ्चालक सिमित तथा मेरो व्यक्तिगत तर्फबाट समेत यस सम्मानित साधारण सभामा हार्दिक स्वागत व्यक्त गर्दछु।

यस साधारण सभामा सञ्चालक सिमितिको तर्फबाट पेश गरिएको विकास बैंकको बार्षिक प्रतिवेदन तथा लेखापरीक्षकको प्रतिवेदन विकास बैंकको वेभसाईटमा राखिएको र शेयरधनी महानुभावहरुलाई समेत पठाईसिकएको हुनाले यहाँहरुबाट अध्ययन भइसकेको होला भन्ने विश्वास लिएको छु।

विकास बैंकका भावी कार्यक्रमहरु अभ प्रभावकारी बनाउन यहाँहरुबाट अमूल्य सल्लाह, सुभाव तथा मार्गनिर्देशनको अपेक्षा राख्दै बैंक तथा वित्तीय संस्था सम्बन्धी ऐन २०५३, कम्पनी ऐन २०६३, धितोपत्र दर्ता तथा निष्काशन नियमावली २०७३ को परिधिभित्र रही तयार गरिएको सञ्चालक सिमितिको बार्षिक प्रतिवेदन, लेखापरीक्षकको प्रतिवेदन सित २०७५ असार मसान्तको वासलात, आर्थिक बर्ष २०७७/७८ को नाफा नोक्सान हिसाव, नाफा नोक्सान बाँडफाँट हिसाव, नगद प्रवाह विवरण र सम्बन्धित अनुसूचीहरु लगायत मूख्य सुचकांङ्गहरु, राष्ट्रिय तथा अन्तराष्ट्रिय आर्थिक परिदृश्य, विकास बैंकको गत आर्थिक बर्षको कारोबारको सिमक्षा, यस अविधमा विकास बैंकले हाँसिल गरेको उपलब्धि तथा भावी कार्यक्रम तथा रणनीतिहरु लगायत आवश्यक अन्य विवरणहरु समेत प्रस्तुत गरेको छु। यस सम्मानित सभा समक्ष पेश गरिएका सम्पूर्ण प्रस्तावहरु सर्वसम्मतिबाट पारित गरिदिनुहुन सम्पूर्ण शेयरधनी महानुभावहरुमा हार्दिक अनुरोध गर्दछ।

# १. राष्ट्रिय तथा अन्तर्राष्ट्रिय आर्थिक परिदृश्य

## (क) विश्व अर्थतन्त्र

कोभिड-१९ संक्रमणको कारण संकुचनमा गएको विश्व अर्थतन्त्रको पुनरुत्थानमा खोपको उपलब्धताले मुख्य भूमिका खेल्ने देखिएकोछ। सन् २०२० मा ३.१ प्रतिशतले संकुचन भएको विश्व अर्थतन्त्र सन् २०२१ मा ४.९ प्रतिशतले विस्तार भएको अन्तर्राष्ट्रिय मुद्रा कोषको अनुमान रहेकोमा सन् २०२२ मा भने ४.४ प्रतिशतले विस्तार हुने प्रक्षेपण रहेको छ।

सन् २०२० मा ४.५ प्रतिशतले संकुचनमा रहेको विकसित मुलुकहरुको अर्थतन्त्र सन् २०२१ मा ५.० प्रतिशतले विस्तार भएको कोषको अनुमान छ। यसै गरी, उदीयमान तथा विकासशील अर्थतन्त्र सन् २०२० मा २.० प्रतिशतले संकुचन भएकोमा सन् २०२१ मा ६.५ प्रतिशतले विस्तार भएको अनुमान छ। सन् २०२२ मा विकसित मुलुकहरुको अर्थतन्त्र ३.९ प्रतिशतले र उदीयमान तथा विकासशील मुलुकहरुको अर्थतन्त्र ४.८ प्रतिशतले मात्र विस्तार हुने अन्तर्राष्ट्रिय मुद्रा कोषको प्रक्षेपण छ।

चीनको आर्थिक वृद्धिदर सन् २०२० मा २.३ प्रतिशत रहेकोमा सन् २०२१ मा ८.१ प्रतिशत तथा सन् २०२० मा ७.३ प्रतिशतले ऋणात्मक रहेको भारतको अर्थतन्त्र सन् २०२१ मा ९.० प्रतिशतले विस्तार भएको कोषको अनुमान छ। सन् २०२२ मा चीनको आर्थिक वृद्धिदर ४.८ प्रतिशत तथा भारतको आर्थिक वृद्धिदर ९.० प्रतिशत रहने अन्तर्राष्ट्रिय मुद्रा कोषको प्रक्षेपण छ।

पेट्रोलियम पदार्थको मूल्यमा भएको वृद्धि तथा आपूर्ति श्रृंखलामा आएको अवरोधका कारण सन् २०२२ मा सबैजसो मुलुकहरुले मूल्य वृद्धिको सामना गर्नुपर्ने प्रक्षेपण रहेको छ। अन्तर्राष्ट्रिय मुद्रा कोषका अनुसार सन् २०२० मा पेट्रोलियम पदार्थको मूल्यमा ३२.७ प्रतिशतले गिरावट आएकोमा सन् २०२१ मा ६७.३ प्रतिशतले वृद्धि भएको छ।

विकसित मुलुकहरुको मुद्रास्फीति सन् २०२० मा ०.७ प्रतिशत तथा सन् २०२१ मा ३.१ प्रतिशत रहेकोमा सन् २०२२ मा ३.९ प्रतिशत रहने कोषको प्रक्षेपण छ। उदीयमान तथा विकासशील मुलुकहरुको मुद्रास्फीति सन् २०२० मा ४.१ प्रतिशत तथा सन् २०२१ मा ४.७ प्रतिशत रहेकोमा सन् २०२२ मा ४.९ प्रतिशत रहने अन्तर्राष्ट्रिय मुद्रा कोषको प्रक्षेपण छ।

#### (ख) नेपालको समष्टिगत आर्थिक तथा वित्तीय स्थिति

# कुल ग्राहस्थ उत्पादन तथा मुद्रास्फीति

केन्द्रीय तथ्याङ्ग विभागका अनुसार आर्थिक बर्ष २०७७/७८ मा नेपालको कुल गार्हस्थ्य उत्पादन बृद्धिदर आधारभूत मूल्यमा ३.९८ प्रतिशत र उत्पादकको मूल्यमा ४.०९ प्रतिशतले धनात्मक रहेको प्रारम्भिक अनुमान छ। समिक्षा बर्षमा कृषि क्षेत्रको उत्पादन २.६४ प्रतिशतले बृद्धि भएको र गैर-कृषि क्षेत्रको उत्पादन ४.५७ प्रतिशतले विस्तार भएको अनुमान गरिएको छ।

आर्थिक बर्ष २०७७/७८ मा औसत उपभोक्ता मुद्रास्फीति ३.६ प्रतिशत रहेको छ। अघिल्लो बर्ष यस्तो मुद्रास्फीति ६.१४ प्रतिशत रहेको थियो। सिमक्षा बर्षमा खाद्य तथा पेय पदार्थ समूह र गैर-खाद्य तथा सेवा समूहको औसत मुद्रास्फीति ऋमशः ४ प्रतिशत र २.४१ प्रतिशत रहेको छ। आ.व. २०७८/७९ को पहिलो ६ महिनामा औषत उपभोक्ता मुद्रास्फीति ४.०३ प्रतिशत रहेको छ।



## चालु खाता तथा समग्र सोधनान्तर स्थिति र विप्रेषण प्रवाह

आर्थिक बर्ष २०७७/७८ मा चालु खाता रु.३३३ अर्ब ६७ करोडले घाटामा रहेको छ। अघिल्लो बर्ष यस्तो घाटा रु. ३३ अर्ब ७६ करोड रहेको थियो। सिमक्षा बर्षमा चालु खाता घाटाको कुल गार्हस्थ्य उत्पादन सँगको अनुपात ७.८ प्रतिशत रहेको छ। अघिल्लो बर्ष यस्तो अनुपात ०.९ प्रतिशत रहेको थियो। आर्थिक बर्ष २०७७/७८ मा व्यापार घाटा उच्च रहेको कारण चालु खाता घाटामा विस्तार भएको हो। सिमक्षा बर्षमा शोधनान्तर स्थिति रु. १ अर्ब २३ करोडले बचतमा रहयो। अघिल्लो बर्ष शोधनान्तर स्थिति रु. २८२ अर्ब ४१ करोडले बचतमा रहेको थियो। सिमक्षा बर्षमा विप्रेषण आप्रवाह ९.८ प्रतिशतले बृद्धि भई रु. ९६१ अर्ब ५ करोड पुगेको छ। अघिल्लो बर्ष यस्तो आप्रवाह ०.५ प्रतिशतले घटेको थियो। आ.व. २०७८/७९ को पहिलो ६ महिनामा चालु खाता रु. ३५४ अर्ब ७ करोड घाटामा रहेको छ भने सोधनान्तर स्थिति रु. २४१ अर्ब २३ करोड घाटामा रहेको छ। आ.व. २०७८/७९ को पहिलो ६ महिनामा सोधनान्तर स्थिति ब्रियेषण आप्रवाहमा समेत संकुचन आएकोले सोधनान्तर स्थिति घाटामा रहेको साथै बिदेशी विनिमय सञ्चित घटेको छ।

#### धितोपत्र बजार

नेप्से सूचकाङ्क बार्षिक विन्दुगत आधारमा १११.६ प्रतिशतले बृद्धि भई २०७८ असार मसान्तमा २८८३.४ पुगेको छ। उक्त सूचकाङ्क २०७७ असार मसान्तमा ८८, प्रतिशतले बृद्धि भई १३६२.४ पुगेको थियो। २०७७ असार मसान्तमा २८८.३ रहेको नेप्से सेन्सेटिभ सूचकाङ्क ८७.८ प्रतिशतले बृद्धि भई २०७८ असार मसान्तमा १४८.४ बाट १०९.८ प्रतिशतले बृद्धि भई २००.३ पुगेको छ। आर्थिक बर्ष २०७७/७८ मा धितोपत्र बजार कारोबार रकममा उल्लेख्य बृद्धि भएको छ। अघिल्लो बर्ष यस्तो कारोबार रकम रु. १४० अर्ब ४ करोड एरेकोमा सिमक्षा बर्षमा ८.७ गुणाले बृद्धि भई रु. १४४४ अर्ब ४४ करोड पुगेको छ।

#### वित्तीय क्षेत्रको अवस्थाः (कर्जा तथा निक्षेप)

आर्थिक वर्ष २०७७/७८ मा बैंक तथा वित्तीय संस्थाको निक्षेप परिचालन २१.४ प्रतिशतले बृद्धि भई रु.४,६६२ अर्ब ७३ करोड पुगेको छ। अघिल्लो वर्ष निक्षेप परिचालन १८.७ प्रतिशतले बृद्धि भई रु.३,८३९ अर्ब ७३ करोड रहेको थियो। आर्थिक वर्ष २०७७/७८ मा बैंक तथा वित्तीय संस्थाको निजी क्षेत्रतर्फ लगानीमा रहेको कर्जा २७.३ प्रतिशतले बृद्धि भई रु.४,०८४ अर्ब ८१ करोड पुगेको छ। अघिल्लो वर्ष यस्तो कर्जा १२.० प्रतिशतले बढेर रु.३,२०९ अर्ब ७९ करोड रहेको थियो। बैंक तथा वित्तीय संस्था (लघुवित्त वित्तीय संस्था समेत) को चुक्ता पुँजी २०७७ असार मसान्तमा रु. ३५२ अर्ब ३७ करोड रहेकोमा २०७८ असार मसान्तमा १०.८ प्रतिशतले बृद्धि भई रु.३९० अर्ब ४३ करोड पुगेको छ। २०७८ असार मसान्तमा वाणिज्य बैंकहरूको पुँजी कोष पर्याप्तता अनुपात १४.१ प्रतिशत, विकास बैंकहरूको १३.२ प्रतिशत र वित्त कम्पनीहरूको २२.० प्रतिशत रहेको छ। २०७७ असार मसान्तमा यी अनुपातहरू क्रमशः १४.० प्रतिशत, १४.४ प्रतिशत र १९.६ प्रतिशत रहेका थिए। २०७८ असार मसान्तमा वाणिज्य बैंकहरूको निष्क्रिय कर्जा अनुपात १.४ प्रतिशत, विकास बैंकहरूको १.४ प्रतिशत र १८.६ प्रतिशत रहेका थिए। २०७८ असार मसान्तमा वाणिज्य बैंकहरूको निष्क्रिय कर्जा अनुपात १.४ प्रतिशत, १.४ प्रतिशत र ६.२ प्रतिशत र हेका थिए। विगत एक दशक यता नेपाल राष्ट्र बैंकबाट वित्तीय स्थायित्व सुदृढीकरण गर्ने उद्देश्यले बैंक तथा वित्तीय संस्थाहरू एक आपसमा गाभ्ने/गाभिने नीतिगत व्यवस्था भए पश्चात् २०७८ असार मसान्तसम्म कुल २२९ बैंक तथा वित्तीय संस्थाहरू गाभ्ने/गाभिने प्रक्रियामा सामेल भएका छन्। योमध्ये १७९ संस्थाहरूको इजाजत खारेज भई ५८ संस्था कायम भएका छन्। बैंक तथा वित्तीय संस्थाका शाखा बिस्तारसँगै वित्तीय पहुँच बढेको छ। बैंक तथा वित्तीय संस्थाहरूको शाखा संख्या २०७७ असार मसान्तमा ९,७६५ रहेकोमा २०७८ असार मसान्तमा १०७२ असार मसान्तमा १०७२ असार मसान्तमा १००६ असार मसान्तमा १००६ असार मसान्तमा १००६ असार मसान्तमा १००८ असार मसान्तमा १००५ असार मसान्तमा १००६ असार मसान्तमा १००८ असार मसान्तमा १००

आर्थिक बर्ष २०७७/७८ मा विस्तृत मुद्राप्रदायको बार्षिक बृद्धिदर १८.० प्रतिशत हुने प्रक्षेपण रहेकोमा २१.८ प्रतिशत कायम भएको छ। आर्थिक बर्ष २०७७/७८ मा मौद्रिक क्षेत्रबाट प्रवाह हुने निजी क्षेत्रतर्फको कर्जाको बृद्धिदर २०.० प्रतिशत हुने प्रक्षेपण रहेकोमा २६.३ प्रतिशत कायम भएको छ।



# २. आर्थिक बर्ष २०७७/७८ को कारोबारको समिक्षा

कोभिड-१९ महामारीबाट मानव जीवन र आर्थिक गतिबिधि प्रभावित भइरहेको, सामाजिक न्याय सिहतको आर्थिक विकास र समृद्धि हासिल गर्ने दिशामा महामारीले अवरोध सिर्जना गरेको, महामारीको संक्रमण कायमै रहेकोले पर्यटन लगायत अति प्रभावित क्षेत्रको पुनरुत्थानमा थप समय लाग्ने देखिएको, बढ्दो प्रतिस्पर्धा तथा सीमित लगानीका क्षेत्र, तरलतामा भएको उतारचढाव र नेपाल सरकारद्धारा जारी बन्दाबन्दीका बाबजुद पनि विकास बैंकले आर्थिक बर्ष २०७७/७८ मा व्यवसायको विस्तार तथा प्रतिफलको हिसाबले उत्साहजनक उपलब्धिहरु हासिल गर्न सफल भएको छ। विकास बैंकको आर्थिक बर्ष २०७६/७७ र आर्थिक बर्ष २०७७/७८ को वित्तीय विवरणको तुलनात्मक स्थिति निम्नानुसार रहेको छ।

<del></del>	201010 377577 77777 (T.)	2010- 2000- 710- (T.)	बृद्धि/किम)		
विवरण	२०७७ आषाढ मसान्त (रु.)	२०७८ आषाढ मसान्त (रु.)	रकम	प्रतिशत	
चुक्ता पुँजी	३,२३,८६,८९,४२८	३,६७,४९,१२,४०१	४३,७२,२३,०७३	૧૩.५૦	
संचित मुनाफा तथा जगेडा कोषहरु	१,१०,७९,१२,५९७	१,६७,२१,५९,८२८	५६,४२,४६,९३१	५०.९३	
कुल सम्पत्ति	५०,२९,३६,४७,८७३	७२,९४,७४,५६,९४३	२२,६५,३९,०९,०७०	४५.०४	
कुल निक्षेप	४५,१८,८६,७३,१००	६६,२१,१७,९४,४०१	ર૧,૦૨,३૧,૨૧,३૦૧	४६.५२	
कुल कर्जा तथा सापट	३५,१४,४०,४६,०३७	५३,६६,१९,१⊏,३३४	१८,४१,७८,७२,२९७	५२.६९	
कुल लगानी	४७,४२, <i>≂</i> ९,०४७	१०,४७,७७,१०,५२२	૪,७२,४≂,૧૧,४६५	<b>८</b> २.१३	
संचालन मुनाफा	দ <b>্</b> ব,২७,५०,९७৮	१,१८,७२,३४,२०१	३७,४४,८३,२२३	४६.०८	
खुद मुनाफा	५७,७२,५५,७६९	द्ध३, <b>६३,१७,९</b> ०४	२५,९०,६२,१३५	४४.८८	
पुंजीकोष अनुपात	ঀঽ.ৼৢ৾	११.४३	(२.४४)	(१७.५९)	
प्रतिशेयर आम्दानी (रु.)	૧७.ᢑ२	૨૨.७४	8.९३	२७.६७	
कर्जा निक्षेप अनुपात (नेपाल राष्ट्र बैंकको निर्देशिका बमोजिम)	७७.७७	<del>८</del> २.०४	४.२७	¥.8°	
निष्कृय कर्जा (प्रतिशतमा)	০.দও	०.७२	(০.१४)	(૧૭.૨૪)	
शाखा संख्या	९१	१०६	૧૪.૦૦	१६.४८	
कर्मचारी संख्या	<b>८</b> २३	९३३	990.00	13.30	

चुक्ता पुँजी र पुँजीकोष प्रयाप्तता : आर्थिक बर्ष २०७६/७७ को अन्त्यमा विकास बैंकको चुक्ता पुँजी रु. ३,६७,५९,१२,५०१।०८ रहेको मा साविक सहारा विकास बैंक लिमिटेडलाई प्राप्ति गरे पश्चात एिककृत संस्थाको कायम भएको चुक्ता पूँजी रु. ३,९४,८१,८३,१०५।०८ को १६ प्रतिशत अर्थात रु. ६३,१७,०९,२९६।८१ बराबरको बोनश शेयर प्रस्ताव गरेकोले उक्त बोनश शेयरको वितरण पश्चात विकास बैंकको चुक्ता पुँजी रु. ४,५७,९८,९२,४०१।८९ पुग्नेछ । नेपाल राष्ट्र बैंकले राष्ट्रिय स्तरका विकास बैंकहरुको पुँजीकोष अनुपात १० प्रतिशत कायम गर्नु पर्ने बाध्यकारी व्यवस्था रहेकोमा आर्थिक बर्षको अन्त्यमा यस विकास बैंकको पुँजीकोष अनुपात ११.४३ प्रतिशत रहेको छ। जुन नेपाल राष्ट्र बैंकले तोकेको अनुपात भन्दा १.४३ प्रतिशतले बढी हो।

सञ्चित मुनाफा तथा जगेडा कोष : आर्थिक बर्ष २०७६/७७ को अन्त्यमा विकास बैंकको सञ्चित मुनाफा तथा जगेडा कोषमा रु. १,१०,७९,१२,८९७। - रहेकोमा अर्थिक बर्ष २०७७/७८ को मुनाफा पश्चात विकास बैंकको सञ्चित मुनाफा तथा जगेडा कोष ५०.९३ प्रतिशतले बृद्धि भई रु. १,६७,२१,४९,८२८।- पुगेको छ।

कुल सम्पत्ति : आर्थिक बर्ष २०७६/७७ को अन्त्यमा विकास बैंकको कुल सम्पत्ति रु. ५०,२९,३६,४७,८७३। - रहेकोमा आर्थिक बर्ष २०७७/७८ को अन्त्यमा ४५.०४ प्रतिशतले बृद्धि भई विकास बैंकको कुल सम्पत्ति रु. ७२,९४,७५,५६,९४३। - पुगेको छ।

कुल निक्षेप : आर्थिक बर्ष २०७६/७७ को अन्त्यमा विकास बैंकले रु. ४५,१८,८६,७३,१००।- को निक्षेप परिचालन गरेको थियो। Covid-19 को असरको बावजुद पनि यस विकास बैंकले समिक्षा बर्षमा निक्षेप संकलनमा ४६.५२ प्रतिशतको उत्साहजनक बृद्धि हासिल गरी आर्थिक बर्षको अन्त्यमा विकास बैंकको कुल निक्षेप दायित्व रु. ६६,२१,१७,९४,४०१।- पुगेको छ।

कुल कर्जा तथा सापट : विकास बैंकले आर्थिक बर्ष २०७६/७७ को अन्त्य सम्ममा कुल रु. ३४,१४,४०,४६,०३७।– कर्जा प्रवाह गरेकोमा आर्थिक बर्ष २०७७/७८ मा ४२.६९ प्रतिशतले बृद्धि भई कुल कर्जा तथा सापट रकम रु. ४३,६६,१९,१८,३३४।– पुगेको छ। विकास बैंकले अर्थतन्त्रका सिमित क्षेत्रमा मात्र केन्द्रित नरहेर अर्थतन्त्रका विभिन्न क्षेत्रहरुमा कर्जा लगानी गर्दे आईरहेको छ।



सञ्चालन मुनाफा : आर्थिक बर्ष २०७६/७७ मा विकास बैंकको सञ्चालन मुनाफा रु. ८१,२७,५०,९७८। – रहेकोमा आर्थिक बर्ष २०७७/७८ को मुनाफामा Covid-19 को प्रभावका बावजुद पनि सञ्चालन मुनाफामा ४६,०८ प्रतिशतले बुद्धि भई रु. १,१८,७२,३४,२०१। – मात्र सञ्चालन मुनाफा आर्जन गर्न सफल भएको छ।

खुद मुनाफा : विकास बैंकले आर्थिक बर्ष २०७६/७७ मा रु. ५७,७२,५५,७६९। - खुद मुनाफा आर्जन गरेकोमा आर्थिक बर्ष २०७७/७८ को अविधमा ४४.८८ प्रतिशतले बृद्धि गरी रु. ८३,६३,१७,९०४। - मात्र खुद मुनाफा आर्जन गर्न सफल भएको छ।

निष्क्रिय कर्जाको अनुपात : विकास बैंकले स्थापनाको अवधि देखि नै ऋणी र कर्जा परियोजनाको शुक्ष्म विष्लेषण तथा प्रभावकारी कर्जा असुली प्रक्रियालाई अवलम्बन गर्दै आईरहेको छ। जसको फलस्वरुप विकास बैंकको निष्क्रिय कर्जाको अनुपात नेपालको समग्र बैंकिङ्ग क्षेत्रको भन्दा न्यून विन्दुमा रहेको छ। तथापी आर्थिक बर्ष २०७६/७७ मा विकास बैंकको निष्क्रिय कर्जाको अनुपात ०.८७ प्रतिशत रहेकोमा आर्थिक बर्ष २०७७/७८ को अन्तमा Covid-19 को प्रभावका कारण देशब्यापी रुपमा भएको बन्दाबन्दीले गर्दा ऋणीहरुको आम्दानीको स्तरमा गिरावट आएको अवस्थामा समेत निष्क्रिय कर्जा घटी ०.७२ कायम भएको छ।

कर्जा निक्षेप अनुपात : विकास बैंकले निक्षेप संकलन तथा कर्जा प्रवाह कार्यलाई सन्तुलित राख्नुका साथै नेपाल राष्ट्र बैंकले तोकेको सिमा भित्र रहेर कर्जा निक्षेप अनुपात कायम गर्दै आईरहेको छ। आर्थिक बर्ष २०७७/७८ को अन्त्यमा विकास बैंकको कर्जा निक्षेप अनुपात ८२.०४ प्रतिशत रहेको छ। यसबाट विकास बैंकको निक्षेप संकलन तथा कर्जा प्रवाहको अनुपात सन्तुलित रहेको देखिन्छ।

प्रतिशेयर आम्दानी : आर्थिक बर्ष २०७६/७७ को अन्त्यमा विकास बैंकको प्रति शेयर आम्दानी रु. १७.५२ रहेकोमा आर्थिक बर्ष २०७७/७८ मा Covid-19 को प्रभावका बाबजुद बैंकको प्रतिशेयर आम्दानीमा ४.९३ विन्दुले बृद्धि हुन गई रु. २२.७५ कायम भएको छ।

शाखा संख्या : आर्थिक बर्ष २०७७/७८ को अन्त्यमा विकास बैंकका कुल ९१ शाखा कार्यालयहरु संचालनमा रहेकोमा आर्थिक बर्ष २०७७/७८ मा विकास बैंकले १५ वटा शाखा कार्यालय थप गरी आर्थिक बर्षको अन्त्य सम्ममा विकास बैंकका कुल १०६ शाखा कार्यालयहरु संचालनमा रहेको थियो।

कर्मचारी संख्या : विकास बैंकमा अघिल्लो आर्थिक बर्षको अन्त्य सम्ममा कुल ८२३ जना कर्मचारी कार्यरत रहेकोमा सिमक्षा आर्थिक बर्षमा शाखा संख्यामा भएको बृद्धि, क्लष्टर कार्यालयहरुको स्थापना र नयाँ बैंकिङ्ग सेवाहरुको थप संगै कर्मचारी संख्यामा बृद्धि भई सिमक्षा बर्षको अन्त्य सम्म आईपुग्दा विकास बैंकमा कर्मचारी संख्या ९३३ पुगेको छ।

# ३. विकास बैंकको विगत ५ आर्थिक बर्षको प्रमुख वित्तीय फलकहरु

ऋ.स.	विवरण	आषाढ २०७४	आषाढ २०७५	आषाढ २०७६	आषाढ २०७७	आषाढ २०७८
٩.	चुक्ता पुँजी	२, <i>२०,</i> ४२,४३,४७६	२,४३,४८,७९,९९७	२,७८,८३,६७,९९७	३,२३,८६,८९,४२८	३,६७,५९,१२,५०१
٦.	कुल सम्पत्ति	૧७,६६,२૧,૧४,७९६	२५,२८,६४,५६,३८८	३८,७४,९१,०७,२४२	५०,२९,३६,४७,८७३	७२,९४,७४,४६,९४३
₹.	कुल निक्षेप	१४,५१,३३,९०,५४०	ર૧,૨૨,૧૪,૪૪,૪૭૧	३३,१३,४१,९२,४६६	४५,१८,८६,७३,१००	६६,२१,१७,९४,४०१
٧.	कुल कर्जा तथा सापट	१२,८३,४९,६२,३१९	१८,७०,७७,६८,१००	२८,४३,८६,९२,१८६	३५,१४,४०,४६,०३७	५३,६६,१९,१८,३३४
ሂ.	लगानी	૧૬,७६,૪૧,૧૧૬	५०,५८,०४,०२१	१,३९,३६,७२,३३८	५,७५,२८,९९,०५७	१०,४७,७७,१०,५२२
٤.	खुद व्याज आम्दानी	७५,३९,৯६,৯७৯	1,02,81,38,128	<b>૧,</b> ४०,१९,३३,२७२	૧,૬૨,૨३,૨૬,९३५	१,९८,२८,७४,५५३
७.	सञ्चालन मुनाफा	५५,९६,५९,५१२	६५,६९,४८,८१६	द्ध,४६,२ <u>१,६</u> द्ध	দ <u>্</u> ব,२७,५०,९७৮	१,१८,७२,३४,२०१
<b>5</b> .	खुद मुनाफा	३४,९०,૧૧,૨७५	४६,९८,०५,२६९	५९,४४,२३,९२७	५७,७२,५५,७६९	द्ध३,६३,१७,९ <i>०</i> ४
۶.	हालसम्म वितरण गरिएको कुल लाभांश (समिक्षा बर्षको प्रस्तावित समेत)	ባሂ	૧૨.હ૪	૧૬.৯૪	18.21	૧૬.૦૦
90.	कुल पुँजी पर्याप्तता अनुपात (प्रतिशतमा)	२४.९६	१८.८४	98.87	१३.८७	<b>११.</b> ४३



विगत ५ आर्थिक बर्षहरूमा यस विकास बैंकको प्रमुख वित्तीय परिसूचकहरु देहाय बमोजिम रहेका छन् :

	-				आर्थिक बर्ष		
ऋ.स.	विवरण	सुचकांङ्ग '	२०७३/७४	२०७४/७५	२०७५/७६	२०७६/७७	२०७७/७८
٩.	खुद नाफा / कुल आम्दानी	प्रतिशत	२०.८२	१६.५१	१४.९२	99.88	१३.४८
٦.	प्रति शेयर आम्दानी	रु.	१५.८३	१७.४३	२१.३२	१७.८२	२२.७५
	प्रति शेयर आम्दानी (Basic)	रु.	१५.८३	१७.४३	२१.३२	१७.८२	२२.७५
	प्रति शेयर आम्दानी (Diluted)						
₹.	प्रति शेयर बजार मूल्य	रु.	२९६	२१८	२२४	२२३	४४४
٧.	मूल्य आम्दानी अनुपात	अनुपात	१८.६९	92.49	१०.५१	92.49	२३.९१
<b>X</b> .	शेयर पुँजीमा लाभाशं	रु.	१४	90	१६	१३.५	१६
٤.	शेयर पुँजीमा नगद लाभाशं	रु.	0	३.७५	०.5४	0.69	0
७.	व्याज आम्दानी / कर्जा तथा सापट	प्रतिशत	१२.४८	१४.९६	9२.९२	92.99	90.98
۲.	कर्मचारी खर्च / कुल संचालन खर्च	प्रतिशत	४९.७६	५४.१२	५७.८४	५६.५४	५२.३७
۶.	कर्मचारी खर्च / कुल निक्षेप तथा सापटी	प्रतिशत	०.७९	०.७३	०.६९	0.६१	0.99
90.	सटही घटबढ आम्दानी / कुल आम्दानी	प्रतिशत					
99	कर्मचारी बोनस / कुल कर्मचारी खर्च	प्रतिशत	<b>३</b> ४.४२	२६.२९	२२.८१	१८.५९	२६.९८
92	खुद नाफा / कर्जा सापट	प्रतिशत	२.६९	2.38	२.०९	१.६४	१.५४
93	खुद नाफा / कुल सम्पत्ति	प्रतिशत	0.07	0.02	٩.५३	٩.٩٤	٩.٩٤
98	कुल कर्जा तथा सापटी / कुल निक्षेप	प्रतिशत	<b>८</b> ९.४१	<b>८८</b> .८३	<b>८</b> ४.८३	७७.७७	<b>द</b> २.०४
9٤	कुल संचालन खर्च / कुल सम्पत्ति	प्रतिशत	٩.७	૧.७२	0.5	૦.७૪	0.६२
१६	पुँजी पर्याप्तता अनुपात						
	क. प्राथमिक पुँजी	प्रतिशत	२३.७४	१७.६८	१३.३४	१२.६२	१०.१८
	ख. पुरक पुँजी	प्रतिशत	१.२५	٩.٩٪	9.09	१.२५	१.२४
	ग. कुल पुँजी कोष	प्रतिशत	28.99	१८.८४	98.88	१३.८७	११.४३
ঀ७	नगद कोष अनुपात (CRR)	प्रतिशत	६.२२	५.५७	४.०६	३.९४	३.४६
१८	निष्कृय कर्जा / कुल कर्जा तथा सापटी	प्रतिशत	0.28	०.२७	0.70	0.99	०.७२
१९	आधार दर	प्रतिशत	१२.५	१२.४१	११.०९	९.३१	<u> </u>
<del>2</del> 0	ब्याज दर अन्तर (Weighthed Average Interest Rate Spread)	प्रतिशत	६.३४	५.९८	४.८१	४.९५	٧.٧
२१	बुक नेटवर्थ	रकम	२,८२,८३,६७,४३४	३,१६,७३,१३,२०४	३,७९,०४,१३,१४८	४,३४,६६,०२,३२५	४,३४,८०,७२,३२९
२२	कुल शेयर	संख्या	२,२०,४२,४३५	२,५३,४८,८००	२,७८,८३,६८०	३,२३,८६,८९४	३६,७५,९१३
२३	कर्मचारी संख्या	संख्या	४३३	४४८	७१९	८२३	९३३
२४	अन्य						
	प्रति कर्मचारी व्यवसाय	रु.	६,३४,२०,०७३	૭,३૧,२४,५३૧	८,४६,३६,८३४	९,७६,०९,६२२	१२,९१,८६,४०९
	कमचारी खर्च / कुल आम्दानी	प्रतिशत	93.92	१०.९९	१०.६५	९.७३	<b>द.</b> २४

नोट : साविक सहारा विकास बैंक लिमिटेड गरिमा विकास बैंक लिमिटेडमा प्राप्ति भई मिति २०७८/०७/२८ देखि गरिमा विकास बैंक लिमिटेडको नाउँबाट एकीकृत कारोवार संचालन भैसकेकोले साविक सहारा विकास बैंक लिमिटेडको वित्तीय परिसूचकहरुलाई यस खण्डमा उल्लेख गरिएको छैन । साविक सहारा विकास बैंक लिमिटेडको लेखापरीक्षण भएको वित्तीय विवरण बार्षिक प्रतिवेदनमा छुट्टै समावेश गरिएको छ।



# ४. चालु बर्षको उपलब्धि र भविष्यमा गर्नुपर्ने कुराको सम्बन्धमा सञ्चालक समितिको धारणा

# (क) यस विकास बैंकको चालु आर्थिक बर्षको पुष मसान्त सम्मको प्रमुख वित्तीय भलकहरु निम्नानुसार रहेको छ

ऋ.स.	विवरण	पौष मसान्त २०७७	आषाढ मसान्त २०७८	पौष मसान्त २०७८
٩.	चुक्ता पुँजी	३,२३,८६,८९,४२८	३,६७,४९,१२,४०१	३,९४,८१,८३,१०५
٦.	जगेडा तथा कोषहरु	१,४४,३७,४९,६९३	१,६७,२१,५९,८२८	२,१३,७६,९३,०९२
₹.	कुल सम्पत्ति	६०,४४,४३,६७,८३७	७२,९४,७५,५६,९४३	७७,६३,१४,११,३०४
٧.	कुल निक्षेप	५४,४१,३९,४४,४८८	६६,२१,१७,९४,४०१	६८,५३,०१,६८,९९८
ሂ.	कुल कर्जा तथा सापट	४६,५०,०३,९१,५४६	५३,६६,१९,१८,३३४	६१,१०,२२,६१,९६२
Ę.	लगानी	३,९०,११,३२,२५९	१०,४७,७७,१०,५२२	९,००,९९,७७,७१९
७.	खुद व्याज आम्दानी	<i>५</i> ४,२६,३४,४७२	१,९८,२८,७४,५५३	<b>૧,૧७,५०,९७,९०</b> ૧
۲.	कुल सञ्चालन खर्च	४९,४९,२०,९४५	१,०५,३४,२६,०५५	६३,३४,४२,२०९
۶.	सञ्चालन मुनाफा	५६,२२,७१,४८७	१,१८,७२,३४,२०१	७०,३९,१९,९३८
90.	खुद मुनाफा	३९,३५,९०,०४१	द्ध३,६३,१७,९ <i>०</i> ४	४९,२९,४३,९५७
99.	कुल पुँजी पर्याप्तता अनुपात (प्रतिशतमा)	૧૨.૦૬	11.83	१३.५४

विश्वभर फैलिएको कोभिड महामारीका कारण व्यवसायिक गतिविधीहरु शिथिल प्राय रहेको साथै बैकिङ्ग क्षेत्रमा देखिएको तरलता अभाव तथा लगानी योग्य रकमको अभाव भैरहेको स्थितीमा समेत यस विकास बैंकले २०७७ पुष मसान्तको तुलनामा २०७८ पुष मसान्तमा प्रमुखत कर्जा तथा सापट, निक्षेप, खुद व्याज आम्दानी, सञ्चालन मुनाफा र खुद मुनाफामा बृद्धि गर्न सफल भएको छ। तुलनात्मक हिसावले हेर्दा सस्थाको समग्र प्रमुख परिसुचकहरुमा उपलब्धी हासिल गर्न सफल भएको छ। तरलता अभावको बर्तमान परिस्थितिका कारण यस विकास बैंकको निक्षेप बृद्धि दरमा भने के ही संकुचन आएको छ।

### (ख) साविकको सहारा विकास बैंक लिमिटेड प्राप्ति

विकास बैंकले सर्लाही जिल्लाको मंलङ्गवामा केन्द्रीय कार्यालय रहेको साविकको सहारा विकास बैंक लिमिटेडलाई प्राप्ति गरि मिति २०७८/०७/२८ बाट एकिकृत कारोवार सम्पन्न गरेको छ। जसबाट विकास बैंकको व्यवसाय विस्तार साथै संस्थागत सफलतामा सकारात्मक प्रभाव पर्ने विश्वास लिएका छैं। आर्थिक बर्ष २०७७/७८ को यो बार्षिक प्रतिवेदनमा साविकको सहारा विकास बैंक लिमिटेडको लेखापरीक्षण भएको वित्तीय विवरणलाई समेत छुट्टै समावेश गरिएको छ।

### (ग) डिबेञ्चर निष्काशन

विकास बैंकले चालु आर्थिक बर्षमा पुँजी कोष बृद्धि गर्न ७ बर्ष अवधिको, बार्षिक ८.७५ प्रतिशत व्याजदर प्रदान गर्ने गरी १ (एक) अर्ब रुपैयाँ बराबरको १,०००।– अंकित दरका १०,००,००० कित्ता "गरिमा डिबेञ्चर २०८५" निष्काशन गरेको छ। जसले विकास बैंकको पुँजीकोष, कर्जा निक्षेप अनुपात ब्यवस्थापन साथै ब्यवसाय विस्तारमा मद्धत पुगेको छ।

### (घ) कार्यालय सञ्जाल

विकास बैंकले सिमक्षा बर्ष २०७७/७८ मा मुलुकभर १०६ शाखा र ४१ ए.टि.एम. मार्फत आर्थिक/वित्तीय पहुच पुऱ्याउन सहयोग गरेको व्यहोरा यहाहरुलाई जानकारी गराउन चाहान्छौं। सिमक्षा बर्षमा विकास बैंकले १४ वटा नयाँ शाखा सञ्चालनमा ल्याएको थियो भने चालु आर्थिक बर्षमा हाल सम्म ८ वटा नयाँ शाखा कार्यालय तथा १ वटा एक्सटेन्सन काउन्टर सञ्चालनमा ल्याईसकेको छ। विकास बैंकले चालु आर्थिक बर्षमा साविक सहारा विकास बैंक लिमिटेडलाई प्राप्ति गरे पश्चात् थिएको ४ शाखा कार्यालय तथा १ एक्सटेन्सन काउन्टर समेत गरी हाल जम्मा ११८ शाखा कार्यालयहरु तथा २ एक्सटेन्सन काउन्टरबाट सेवा प्रवाहका व्यवसायिक गतिविधीहरु सञ्चालन गरिरहेको छ। आगामी दिनहरुमा यस विकास बैंकले प्रदान गर्ने सेवालाई व्यावसायिक विविधता र गहनता दुवै दृष्टिले सम्भाव्य क्षेत्रमा प्रतिस्प्रधीत्मक फाईदा र तुलनात्मक लाभका दृष्टिले कार्यमूलक सञ्जालको विस्तार गर्दे लैजान यस विकास बैंक सक्षम र प्रतिवद्ध रहेको कुरामा सञ्चालक सिमितिका तर्फबाट यहाँहरु सबैलाई विश्वास दिलाउन चाहन्छौ। हाल यस विकास बैंकको कास्कीको पोखरा, चितवनको नारायणगढ, सुनसरीको धरान, काठमाण्डौको कुमारीपाटी साथै बाँकेको कोहलपुरमा क्लष्टर कार्यालयहरु सञ्चालनमा रहेका छन् भने शाखा कार्यालयहरुको अनुगमनलाई थप प्रभावकारी बनाउन साथै संस्थागत लाभ हासिल गर्न रुपन्देहीको बुटवल, स्याङजाको वालिङ्ग तथा सर्लाहीको लालबन्दीमा कलष्टर कार्यालयहरु स्थापना गर्ने प्रक्रिया अगाडि बढाईएको छ।



# (ङ) विकास बैंकले आगामी दिनमा गर्ने कार्यहरु/योजनाहरु सम्बन्धमा

एकातिर कोरोना भाइरस Covid-19 ले निम्त्याएको विषम परिस्थिति छ भने अर्कातिर बजारमा तरलता अभाव चर्किएको अवस्था छ। बैकिङ्ग व्यवसायको आम्दानीमा समेत संकुचन हुदै गएको बर्तमान परिस्थितिले बैकिङ्ग व्यवसाय थप चुनौतिपूर्ण बन्दै गएको छ। तथापी, लगानीकर्तालाई उचित प्रतिफलको सुनिश्चितता प्रदान गर्न र विकास बैंकलाई देशको बैंकिङ्ग परिदृश्यमा सशक्त विकास बैंकको रुपमा स्थापित एवं कायम गर्न यस विकास बैंकले निकट भविष्यमा निम्नानुसारका योजना तथा कार्यक्रमहरु अघि सारेको कुरा सम्पूर्ण शेयरधनी महानुभावहरुमा जानकारी गराउन चाहन्छ।

- 💠 🛮 सस्थागत सुशासनलाई कायम राख्दै निक्षेप तथा कर्जा लगानीलाई सन्तुलित रुपमा बृद्धि गर्दै लगिने छ।
- विकास बैंकले ग्राहकलाई आफ्नो रणनीतिको केन्द्र भागमा राखी सेवाको गुणस्तरलाई बृद्धि गर्दै लैजानेछ साथै सेवा प्रवाहमा थप प्रभावकारितामा जोड दिईनेछ।
- डिजिटल बैंकिङ्ग सेवा विस्तारलाई समेत बैंकले मुख्य प्राथिमकता दिई सोही बमोजिम आफ्नो काम कारवाहीहरुलाई अघि बढाई रहेको छ।
   यसलाई अभ प्रभावकारी रुपमा विस्तार गिरने छ।
- 💠 🏻 कर्जाको गुणस्तरमा सुधार गर्दै खुद्रा कर्जा, कृषि कर्जा र साना तथा मभ्गौला कर्जाहरुको आकारलाई बृद्धि गर्दै लैजाने रणनीति लिएको छ।
- 💠 🏻 कर्जा असुलीलाई थप प्रभावकारी बनाउदै निष्क्रिय कर्जा घटाउन जोड दिईनेछ।
- कर्जा स्वीकृति तथा प्रवाह प्रक्रियामा Automation System को प्रयोग भैसकेको छ र आगामी दिनमा विकास बैंकले गर्ने आन्तरिक कामहरु तथा
   सेवा प्रवाहमा प्रविधि प्रयोगमा थप जोड दिईनेछ।
- विकास बैंकले संस्थागत सामाजिक उत्तरदायित्व अन्तर्गत विभिन्न कार्यक्रमहरु संचालन गर्दै आएकोमा आगामी दिनहरुमा समेत सोलाई निरन्तरता दिनेछ।
- 💠 वित्तीय साक्षरता कार्यक्रमलाई अभ्र प्रभावकारी रुपमा सञ्चालन गर्दै व्यवसायिक लाभ प्राप्तिका लागी ग्राहक संख्या बृद्धिमा थप जोड दिईनेछ।
- ❖ निक्षेप संकलन तथा कर्जा लगानी संगै अन्य विविध सेवा प्रवाहमा थप जोड दिई आम्दानीको स्रोत विविधिकरण गर्न आगामी दिनमा विदेशी मुद्रा कारोवारलाई संभावित शाखाहरुमा विस्तार गर्ने, गिरमा रेमिटलाई थप प्रभावकारी बनाउदै व्यवसाय बृद्धि गर्ने, लकर सुविधालाई सम्भाव्यता हेरी थप शाखाहरुमा विस्तार गर्ने लगायत तुलनात्मक लाभका क्षेत्रहरुको पिहचान गर्ने तर्फ थप ध्यान केन्द्रित गरिनेछ। साथै सञ्चालन खर्चको मितव्ययितामा थप जोड दिईनेछ।
- यस विकास बैंकको बस्तु तथा सेवाको बजारीकरणमा थप जोड दिईनेछ साथै विकास बैंकको ब्रान्डिङ्गलाई थप उचाईमा पुऱ्याउन र संस्थागत ख्याति अभिबृद्धि गर्न थप ध्यान केन्द्रित गरिनेछ।
- 💠 संस्थाको नीति, कार्यविधी, मार्गदर्शनहरुलाई समयानुकुल स्तरीय बनाउँदै आन्तरिक कार्यप्रणालीलाई थप व्यवस्थित बनाउँदै लगिनेछ।
- कोभिड-१९ को महामारीका कारण देशको अर्थतन्त्रमा परेको प्रभाव, आगामी दिनमा यस विकास बैंकलाई पर्न सक्ने नकारात्मक प्रभावबाट बच्न समयानुकुल आवश्यक रणनीतिको अवलम्बन गरिनेछ।

#### मानव संशाधन व्यवस्थापन तथा विकास

सञ्चालक सिमितबाट स्वीकृत संगठनात्मक ढाँचा तथा दरबन्दी बमोजिम कर्मचारी व्यवस्थापन गरिएको छ। विकास बैंकले व्यावसायको आकार तथा शाखा संख्यामा भएको बृद्धि संगसंगै आवश्यक कर्मचारीको नियुक्ति तथा पदस्थापन गर्दै आईरहेको छ। २०७८ पुष मसान्त सम्ममा व्यवस्थापिकय तहमा २०, अधिकृत तहमा १७३, सहायक तहमा ६९४, सहयोगी तहमा १३८ गरी जम्मा १०२४ जना कर्मचारीहरु कार्यरत रहनु भएको छ जसमा मिहला कर्मचारीको संख्या ४६९ अर्थात् कुल कर्मचारी संख्याको ४६ प्रतिशत रहेको छ। बैंकको उन्नती र प्रगितको लागी मानव संशाधन एक अत्यावश्यक तथा महत्वपूर्ण सम्पित रहेकोले योग्य र उपयुक्त कर्मचारीको छनौट, नियुक्ति, क्षमता अभिवृद्धि र बृत्ति विकासलाई यस विकास बैंकले उच्च प्राथमिकतामा राख्दै आएको छ। उच्च स्तरको ग्राहक सेवा, सेवामा तत्पर ता, चुस्त आन्तरिक नियन्त्रण प्रणाली, नियमन र अनुपालनामा प्रतिबद्ध जनशक्ति तथार गर्न साथै विकास बैंकमा कार्यरत कर्मचारीहरुको दक्षता अभिवृद्धि गराउन कर्मचारीहरुलाई समय समयमा विभिन्न अन्तरिक तथा बाह्चय तालिम, सेमिनार र गोष्ठीहरुमा सहभागी गराउने गरिएको छ। आ.व. २०७७/७८ मा विभिन्न तहका ६३४ जना कर्मचारीहरुलाई विभिन्न तालिम प्रदान गरिएको छ। विकास बैंकलाई नेतृत्व तहमा आवश्यक पर्ने जनशक्ति सकेसम्म संस्था भित्र कार्य गरी सकेका र अनुभवी तथा योग्य व्यक्तिलाई जिम्मेवारी दिने रणनीति लिएको छ। विकास बैंकले बजारको मुल्यबृद्धि, विकास बैंकको मुनाफाको स्थित तथा अन्य बैंक तथा वित्तीय संस्थाहरुमा उपयुक्त योग्यता र अनुभव भएका जनशक्तिलाई नियुक्त गर्ने गरिएको छ। विकास बैंकले बजारको मुल्यबृद्धि, विकास बैंकको मुनाफाको स्थित तथा अन्य बैंक तथा वित्तीय संस्थामा कार्यरत कर्मचारीहरुको लवा भत्ताहरूको समेत अध्ययन र मूल्यांकन गरी कर्मचारीहरुलाई बढी भन्दा बढी प्रतिफल दिई काम प्रति उत्तरिरित गराउदै कर्मचारी उत्तपदकत्व अभिवृद्धि गरि प्रयत्न गरिरहेको छ। हरेक कर्मचारीहरुलाई संस्था प्रति प्रतिवद्ध र अनुशासित बनाउन यस विकास बैंकले विभिन्न व्यवस्थापकीय नीति एंच उपायहरु अवलम्बन गरिरहेको छ।



# ६. सूचना प्रविधिको प्रयोग

गरिमा विकास बैंकले समयानुकुल प्रविधी प्रयोगमा आफुलाई स्तरोन्नित गर्दै आईरहेको छ। आफ्नो दैनिक बैंकिङ्ग कार्यप्रणाली Pumori IV नामको बैंकिङ्ग सफ्टवेयरबाट सञ्चालन गर्दै आईरहेको छ भने यस विकास बैंकले कर्मचारी व्यवस्थापनका लागी NIMBUS, सम्पत्ति शुद्धिकरण निवारण तथा Go-AML रिर्पोटिङ्ग प्रयोजनका लागी INFICARE नामक सफ्टवेयर को प्रयोग गरेको छ भने चालु आ.व. बाट कर्जा स्वीकृति तथा प्रवाह गर्ने कार्यलाई थप व्यवस्थित गर्न अटोमेसन प्रणालिको प्रयोग गरिसिकिएको छ। आन्तरिक नियन्त्रण प्रणालीलाई मजबुत बनाउदै दैनिक कार्यसञ्चालनमा थप उत्कृष्टता हासिल गर्न साथै जोखिम न्यूनिकरणका लागि बजेट अनुगमन तथा खर्च स्वीकृति प्रकृया, टिप्पणी तथा आदेशहरु तयार गर्ने लगायतका कार्यमा समेत अटोमेटेड प्रणालि (Automated System) प्रयोगको लागि आन्तरिक गृहकार्य भैरहेको छ। प्रविधीको प्रयोगले समयको बचत, कागजी खर्चको अत्याधिक बचत तथा छिटो छरितो सेवा प्रवाहमा प्रभावकारीता कायम गर्न सहयोग पुगेको छ।

यस विकास बैंकले Online KYC Update, Online Account Opening, E-Teller, Chip Based ATM Card, QR Payment, Mobile Banking, Internet Banking लगायतका प्रविधी मैत्री बैकिङ्गसेवाहरु प्रवाह गरिरहेको छ। आगामी दिनमा सेवा प्रवाहमा प्रविधी प्रयोगमा थप जोड दिईनेछ। यस विकास बैंकले IT Server लाई चालु आर्थिक बर्षमा स्तरोन्नति समेत गरिसकेको छ।

## ७. संस्थाको स्तरोन्नती तथा अन्य बैंक तथा वित्तीय संस्थासंग गाभ्ने/गाभिने सम्बन्धमा

नेपाल राष्ट्र बैंकको प्राथमिकता बमोजिम गरिमा विकास बैंक लिमिटेड Merger/Acquition को लागि सकारात्मक रहेको छ। विकास बैंकसंग गाभिएर व्यवसाय विस्तार गर्न ईच्छुक उपयुक्त क्षेत्रीय स्तरका विकास बैंक तथा वित्त कम्पनीहरुलाई गाभ्ने/प्राप्ति गर्ने कार्यलाई प्राथमिकता दिइनेछ।

# सम्पत्ति शुद्धिकरण निवारण सम्बन्धमा

गरिमा विकास बैंकले सम्पत्ति शुद्धिकरण तथा आतंकबादी क्रियाकलापमा वित्तीय लगानी निवारण सम्बन्धमा प्रचिलत ऐन, नियम तथा नेपाल राष्ट्र बैंकबाट जारी एकीकृत निर्देशन र अन्य परिपत्रहरुको कार्यान्वयन तथा पालना गर्दे आएको छ र आगामि दिनमा समेत सो सम्बन्धमा पूर्ण प्रतिबद्ध रहेको जानकारी गराउन चाहन्छौं। यस विकास बैंकले सम्पत्ति शुद्धिकरण तथा आतंकबादी क्रियाकलापमा वित्तीय लगानी निवारण सम्बन्धमा काम गर्न साथै संस्थालाई मार्गदर्शन प्रदान गर्न AML CFT Policy, AML CFT Measure and KYC Mannual, STR Guideline आदि कार्यान्वयनमा ल्याएको छ। यस विकास बैंकना गैरकार्यकारी सञ्चालकको संयोजकत्वमा सम्पत्ति शुद्धीकरण निवारण सम्बन्धी समिति रहेको छ जसले यस सम्बन्धमा भए गरेको कार्यहरुको नियमित रुपमा प्रतिवेदन लिने, विश्लेषण गर्ने र सञ्चालक समितिलाई आवश्यक सुभाव दिने गरेको छ। विकास बैंकले सम्पत्ति शुद्धिकरण जाँचको लागि छुट्टै सफ्टवेयरमा आधारित प्रणाली (Icare AML/CFT Software) को जडान र उपयोग गरेको छ। यस विकास बैंकसंग कारोबार गर्न चाहने ब्यक्ति तथा संस्थाको Screening पश्चात् मात्र खाता संचालन गर्न पाउने ब्यवस्था लागु गरिएको छ। विकास बैंकले समय समयमा कर्मचारीहरुलाई सम्पत्ति शुद्धिकरण तथा आतंकबादी क्रियाकलापमा वित्तीय लगानी निवारण सम्बन्धमा आन्तरिक तथा बाह्रय तालिम प्रदान गर्ने, गोष्टि तथा सेमिनारहरुमा सहभागी गराउने लगायतका कार्यहरु मार्फत् कर्मचारीको दक्षता अभिबृद्धि गराउने कार्यमा जोड दिईरहेको व्यहोरा जानकारी गराउन चाहन्छौं।

# ९. संस्थागत सामाजिक उत्तरदायित्व

गरिमा विकास बैंक नाफा आर्जन गर्ने उद्देश्यका अलावा देशको एक जिम्मेवार संस्थाको हैसियतले आफ्नो सामाजिक उत्तरदायित्व प्रति सदैव अग्रसर रिह सामाजिक सेवा कार्यमा योगदान पुन्याउदै आइरहेको छ। यस विकास बैंकले विशेष गरी शिक्षा, स्वास्थ्य र सामाजिक विकास र उत्थानको लागि टेवा पुग्ने कार्यमा आफ्नो संस्थागत सामाजिक उत्तरदायित्व अर्न्तगतको कोष परिचालन गर्दै आईरहेको इतिहासलाई निरन्तरता दिंदै सामिक्षा बर्षमा विभिन्न स्थानहरुमा स्वच्छ खानेपानी तथा स्यानिटेसनका लागि आवश्यक सामाग्रीहरु वितरण गरिएको थियो। विकास बैंकले यस अन्तर्गत कर्मचारीहरुको लागि कोभिड १९ को माहामारीजन्य रोगबाट सुरक्षित राख्न उपचार तथा रोकथाम गर्दा लाग्ने खर्च उपलब्ध गराएको तथा कोभिड १९ बाट सुरक्षित रहनका लागि आवश्यक स्नानिटाईजर, माक्स लगायतका सामाग्रीहरु वितरण गरिएको थियो। यसका साथसाथै विभिन्न स्थानहरुमा फरक ढंगले सक्षम ब्यिक्तहरु, पिछडिएका क्षेत्रका विद्यार्थिहरु, कोभिड आइसोलेसन सेन्टर, ट्राफिक प्रहरीलाई विभिन्न सहयोगहरु गरिएको थियो। त्यस्तै बैंकले समय समयमा रक्तदान कार्यक्रमहरु सञ्चालन गर्ने गरेको छ। यस विकास बैंकमा प्रमुख कार्यकारी अधिकृत संवस्य, लेखा विभाग प्रमुख सदस्य र सामान्य प्रशासन विभाग प्रमुख सदस्य सचिव रहने गरी समाजिक उत्तरदायित्वका लागि खर्च गरेको छ। आगामी दिनमा पिन यस किसिमका संस्थागत सामाजिक उत्तरदायित्वका कार्यक्रमहरुलाई सिक्रिय एवं प्रभावकारी रुपमा सञ्चालन गरिने व्यहोरा जानकारी गराउदछाँ।

# १०. गुनासो सुनुवाई सम्बन्धी व्यवस्था

सेवाग्राहीलाई पर्ने असुविधा तथा सर्वसाधारणको गुनासो सुनवाई गर्नका लागि यस विकास बैंकको नायब प्रमुख कार्यकारी अधिकृत श्री माधव प्रसाद उपाध्यायलाई गुनासो सुनवाई अधिकृत तोिकएको छ। ग्राहकहरुले आफ्नो अनुकुलको माध्यमहरु जस्तैः सुभाव पेटिका, वेवसाईट, ईमेल वा टेलिफोनबाट गुनासो तथा सुभावहरु राख्न सक्ने व्यवस्था गरिएको छ। लिखित गुनासो राख्नको लागि सबै कार्यालयहरुमा सुभाव पेटिका राखिएको छ। इमेल मार्फत गुनासो राख्नको लागि info@ garimabank.com.np को व्यवस्था गरिएको छ। त्यसै गरी विकास बैंकको वेवसाईटमा पिन गुनासो र सुभाव राख्न सक्ने व्यवस्था गरिएको छ। प्राप्त जिज्ञासा तथा गुनासोहरुलाई समयमै सुनुवाई गर्ने गरिएको छ।



# ११. कम्पनीको औद्योगिक तथा व्यवसायिक सम्बन्ध

विकास बैंकले आफ्नो बैकिङ्ग व्यवसायसँग प्रत्यक्ष तथा अप्रत्यक्ष रुपमा सम्बन्ध राख्ने सम्पूर्ण नियमनकारी निकायहरु, औद्योगिक प्रतिष्ठान, व्यापारिक संस्था तथा व्यापारी, शैक्षिक संस्था, सरकारी तथा गैर सरकारी संस्था, सहकारी संस्था तथा समाजका सबै पक्षसंग सौहार्दपूर्ण सम्बन्ध कायम राख्दै आएको छ। डेभलपमेण्ट बैंकर्स एसोसिएसन, विकास बैंकका केन्द्रीय तथा शाखा कार्यालयहरु रहेका स्थानहरुमा सम्बन्धित उद्योग वाणिज्य संघ, व्यापारिक तथा अन्य संस्था लगायतका व्यावसायिक प्रतिष्ठानहरुको सदस्यता लिनुको साथै आफ्नो कार्यक्षेत्र भित्र क्रियाशिल अन्य बैंक एवं वित्तीय संस्थाहरुसंग पनि यस संस्थाले मित्रवत् सम्बन्ध कायम गरेको छ। आगामी दिनहरुमा यस्तो सम्बन्धलाई अभ बलियो र फराकिलो बनाउँदै लगिनेछ।

# १२. शेयरधनीसँगको सम्बन्ध तथा शेयरधनीहरुलाई सूचना व्यवस्था

विकास बैंकले शेयरधनीहरुसँग सूचना आदान प्रदान गर्ने कार्यलाई उच्च प्राथमिकता दिएको छ। बार्षिक साधारणसभामा शेयरधनी महानुभावहरुसँगको प्रत्यक्ष संवादको माध्यमबाट विकास बैंकले मार्ग निर्देशन प्राप्त गर्ने गरेको छ। यस विकास बैंकको बार्षिक प्रतिवेदन, त्रैमासिक प्रतिवेदन, प्रेस विज्ञप्ती लगायत अन्य जानकारीहरु विभिन्न सञ्चार माध्यम एवं बैंकको वेबसाइट www.garimabank.com.np द्वारा उपलब्ध गराउने गरिएको छ। यसै गरी शेयरधनीहरुको हकहितलाई मध्यनजर गरी संस्थागत सुशासन तथा अनुपालनको स्तरलाई उच्चतम राख्ने कार्यमा विकास बैंकले सदैव महत्व दिदै आएको छ।

# १३. सञ्चालक समितिमा भएको हेरफेर र सोको कारण

सिमक्षा अविधमा विकास बैंकको सञ्चालक सिमितिमा हेरफेर भएको छ। यस विकास बैंकको मिति २०७७/१०/३० गते सम्पन्न १४औं बार्षिक साधारण सभा पश्चात् तत्कालिन अध्यक्ष श्री चन्द्रकान्त बरालज्यू र सञ्चालक डा. भुपेन्द्र बहादुर खड्काज्यू को कार्यकाल पूरा भएको र वहाँहरु सञ्चालक सिमितिमा दोहोरिनु भएन भने मिति २०७७/१०/३० बाट लागु हुने गरी श्री दिपेन्द्र श्रेष्ठज्यू र श्री सरस्वती पाठकज्यू सञ्चालक पदमा सर्वसम्मत निर्वाचित हुनुभएको छ। साथै मिति २०७७/१०/३० मा बसेको २५३ औ सञ्चालक सिमितिको बैंठकको निर्णय मार्फत् सञ्चालक श्री श्याम प्रसाद बस्यालज्यू सञ्चालक सिमितिको अध्यक्ष पदमा सर्वसम्मत निर्वाचित हुनुभएको छ। त्यस्तै सिमक्षा बर्षमा विकास बैंकको नियमावलीमा भएको व्यवस्था बमोजिम विकास बैंकको सञ्चालक सिमितिमा संस्थापक शेयरधनीहरुको (समुह "क") बाट ३ जना र सर्वतान्त्र सञ्चालक १ जना समेत कुल ७ जनाको सञ्चालक सिमिति कायम रहेकोमा चालु आ.व.को मिति २०७८/०५/१२ बाट कार्यकाल समाप्त भई स्वतन्त्र सञ्चालकबाट श्री कुञ्जराज थापाज्यू को कार्याविध सिकएको छ। हाल विकास बैंकमा निम्नानुसारको सञ्चालक सिमिति रहेको छ।

ऋ.सं.	नाम	ठेगाना	पद	प्रतिनिधित्व समूह
٩.	श्री श्याम प्रसाद बस्याल	जगत्रदेवी -८, स्याङजा	अध्यक्ष	संस्थापक
٦.	डा.आनन्दप्रसाद श्रेष्ठ	काठमाण्डौ -३४, नयाँबानेश्वर	सञ्चालक	संस्थापक
₹.	श्री दिपेन्द्र श्रेष्ठ	बेनी -६, म्याग्दी	सञ्चालक	संस्थापक
٧.	श्री विमल पाण्डे	गितानगर – ६, चितवन	सञ्चालक	सर्वसाधारण
ሂ.	श्री संजिव ढकाल	पोखरा -७, कास्की	सञ्चालक	सर्वसाधारण
€.	श्री सरस्वती पाठक	बगनासकाली -८, पाल्पा	सञ्चालक	सर्वसाधारण

# १४. कारोवारलाई असर पार्ने मुख्य कुराहरु

विकास बैंकको कारोबारलाई असर पार्ने मुख्य कुराहरु निम्नानुसार रहेका छन:

- 💶 तरलता उतार चढावको बर्तमान अवस्थाका कारण बढ्दै गएको कोषको लागत तथा निक्षेप र कर्जाको ब्याजदर व्यवस्थापनमा देखिएको चुनौती।
- निक्षेप संकलन तथा निक्षेप सिमश्रणमा बचत निक्षेपको अंशमा आउने गिरावट।
- व्यवसाय वृद्धिमा आउन सक्ने जोखिमहरू र लगानीको क्षेत्रमा देखिएको संकुचनबाट विकास बैंकको आम्दानीमा पर्न सक्ने असर।
- विगत लामो समयदेखी विश्वभर महामारीको रुपमा फैलिएको कोभिड-१९ प्रकोपका कारण कर्जा असूलीमा थिपएको चुनौती ।
- सूचना प्रविधिको विकास सँगै यससँग जोडिएका सञ्चालन जोखिम सम्बन्धी चुनौतीहरू।
- देशको आर्थिक अवस्थामा आउने परिवर्तनबाट पर्न सक्ने जोखिमहरू।
- राष्ट्रको आर्थिक, मौद्रिक तथा वित्तीय नीति र नियमनकारी निकायहरुबाट जारी हुने निर्देशन, परिपत्रहरुको व्यवस्थामा परिवर्तनबाट हुन सक्ने प्रभावहरु ।
- विदेशी विनिमय कारोवार गर्दा विनिमयदरमा हुने परिवर्तनबाट हुन सक्ने जोखिमहरू।



- अन्तर्राष्ट्रिय बजारमा हुने मन्दीबाट नेपाली बजारमा पर्न सक्ने असरबाट हुन सक्ने आर्थिक जोखिमहरू ।
- पुँजी बजारमा आउन सक्ने उतारचढावबाट हुन सक्ने जोखिमहरू।
- वैकल्पिक लगानीका क्षेत्रको अभाव ।
- विप्रेषण आयमा आउन सक्ने उतार चढावबाट अर्थ व्यवस्थामा नकारात्मक प्रभाव परी सिर्जना हुन सक्ने जोखिमहरू।
- तिब्र बैंकिङ्ग प्रतिस्पर्धाका कारण पर्न सक्ने असरहरू।

# १५. लेखापरिक्षकको नियुक्ति

गरिमा विकास बैंक लिमिटेडको आ.व.२०७७/७८ को लेखापरीक्षण २०७७/१०/३० मा सम्पन्न चौधौँ बार्षिक साधारण सभाले नियुक्त गरेको लेखापरीक्षक एफ.सी.ए. बिजयराज घिमिरे, जी एण्ड जी एसोसिएट्स, काठमाण्डौबाट तथा साविक सहारा विकास बैंक लिमिटेडको आ.व. २०७७/०७८ को लेखापरीक्षण २०७८/०५/१२ मा सम्पन्न बिशेष साधारण सभाले नियुक्त गरेको लेखापरीक्षक जी एण्ड जी एसोसिएट्स (सी.ए. अनिस ज्ञवाली) काठमाण्डौबाट सम्पन्न भएको छ। गरिमा विकास बैंकको चालु आर्थिक बर्षको लेखापरिक्षण गर्न तथा साविक सहारा विकास बैंक लिमिटेडको मिति २०७८/०७/२७ गते सम्मको वित्तीय विवरण प्रमाणित गर्न लेखापरीक्षक जी एण्ड जी एसोसिएट्स, काठमाण्डौ पुनः नियुक्तिका लागि योग्य हुन्हुन्छ।

# १६. लेखापरीक्षण प्रतिवेदनमा कुनै कैफियत उल्लेख भएको भए सो उपर सञ्चालक सिमतिको प्रतिक्रिया

विकास बैंकको नियमित व्यावसायिक कार्यसम्पादनका ऋममा भएका सामान्य कमी कमजोरी बाहेक नेपाल राष्ट्र बैंकको नीति निर्देशन तथा प्रचलित कानून विपरित कार्य गरेका गम्भिर प्रकृतिका टिप्पणीहरु लेखापरीक्षण प्रतिवेदनमा उल्लेख छैन। आन्तरिक तथा बाह्रय लेखापरीक्षकले दिएका सुभावहरुको कार्यान्वयन गर्नका लागि व्यवस्थापनलाई निर्देशन दिइसिकएको छ र अधिकांश सुभावहरु कार्यान्वयन समेत भइसकेको जानकारी व्यवस्थापनबाट प्राप्त भएको व्यहोरा जानकारी गराउन चाहन्छ।

# १७. लाभांश वितरण गर्न प्रस्ताव गरिएको रकम

गरिमा विकास बैंक लिमिटेड र साविकको सहारा विकास बैंक लिमिटेडको आ.व.२०७७/७८ को नियमनकारी समायोजन पिछको सञ्चित मुनाफा तथा शेयर प्रिमियमबाट साविकको सहारा विकास बैंक लिमिटेडलाई प्राप्ति गरे पश्चात् एिककृत संस्थाको कायम भएको चुक्ता पुँजी रु.३,९४,८१,८३,१०४,०८ (अक्षरेपी तीन अर्ब चौरानब्बे करोड एकासी लाख त्रीयासी हजार एक सय पाँच रुपैयाँ आठ पैसा मात्र) को १६(सोइ) प्रतिशतले हुन आउने रकम रु.६३,१७,०९,२९६।८९ (अक्षरेपी त्रीसट्टी करोड सत्र लाख नौ हजार दुई सय छयानब्बे रुपैयाँ एकासी पैसा मात्र) बराबरको बोनस शेयर नेपाल राष्ट्र बैंकबाट स्वीकृत प्राप्त भए बमोजिम वितरण गर्ने प्रस्ताव गरिएको छ। यस सम्मानित सभाबाट लाभांश वितरणको उक्त प्रस्ताव सर्वसम्मित्तबाट पारित हुने अपेक्षा गरेको छ।

# १८. शेयर संरचना सम्बन्धमा

बैंक तथा वित्तीय संस्था सम्बन्धी ऐन, २०७३ मा रहेको ब्यवस्था बमोजिम विकास बैंकको चुक्ता पुँजीको कम्तिमा ५१ प्रतिशत शेयर स्वामित्व संस्थापक समूहका शेयरधनीहरुको हुनुपर्नेमा गरिमा विकास बैंक लिमिटेडमा साविक सहारा विकास बैंक लिमिटेड प्राप्ति भई शेयर अभिलेखन हुँदा संस्थापक शेयरधनीहरुको स्वामित्व ५१ प्रतिशत कायम नहुने अवस्था सिर्जना भएकोले नेपाल राष्ट्र बैंक लगायतका नियामक निकायको स्वीकृति प्राप्त गरी विकास बैंकले प्रस्ताव गरेको बोनश शेयर वितरण पश्चात कायम हुने कूल चुक्ता पुँजीको ५१ प्रतिशत संस्थापक शेयर कायम हुने गरी अपुग १,०९,८११ कित्ता संस्थापक शेयर प्रचलित कानूनी ब्यवस्था बमोजिम उपयुक्त तरिकाबाट निष्काशन तथा बाँडफाँट गर्ने प्रस्ताव समेत यस सम्मानित सभा समक्ष प्रस्तुत गरिएको छ।

### १९. आन्तरिक नियन्त्रण प्रणालीको विवरण

विकास बैंकमा प्रभावकारी आन्तरिक नियन्त्रण कायम राख्नको लागि विभिन्न नीति, नियम, निर्देशिका तर्जुमा तथा आवश्यकता बमोजिम संसोधन र परिमार्जन गरी कार्यान्वयन गर्ने गरिएको छ। आन्तरिक लेखापरीक्षण कार्यलाई अभ्र बढी चुस्त, दुरुस्त बनाउन, समग्र कारोबारको निरीक्षण गर्न र जोखिमलाई न्युनीकरण गर्न नियमित आन्तरिक लेखापरीक्षण गर्नुका साथै लेखापरीक्षकले औंल्याएका कैफियतहरु र बाह्रय लेखापरीक्षकले उठाएका टिप्पणीहरु लेखापरीक्षण समितिमा छलफल भै उक्त समितिको सिफारिश बमोजिम सञ्चालक समितिको वैठकमा छलफल गर्ने गरिएको छ। आ.व.२०७७/७८ को आन्तरिक लेखापरीक्षण आधिकारीक लेखापरीक्षक फर्म एस.आर.पाण्डे एण्ड कम्पनीबाट सम्पन्न भएको छ। विकास बैंकको समग्र जोखिम संरचना हेर्न र जोखिम व्यवस्थापन प्रणालीको प्रभावकारीताको समिक्षा र अनुगमन गर्नको लागि जोखिम व्यवस्थापन समिति, मानव संसाधनसंग सम्बन्धित नीति निर्माण, योजना तर्जुमा गर्ने उद्देश्यले कर्मचारी सेवा सुविधा समिति, प्रभावकारी ग्राहक पहिचान तथा सम्पत्ति गुद्धीकरण निवारण सम्बन्धी कार्यलाई व्यवस्थित बनाउनको लागि सम्पत्ति गुद्धीकरण निवारण सम्बन्धी समिति, खरिद सम्बन्धी कार्यलाई प्रभावकारी तथा पारदर्शी बनाउनको लागि नायब प्रमुख कार्यकारी अधिकृतको नेतृत्वमा खरिद उप(समिति तथा प्रमुख कार्यकारी अधिकृतको संयोजकत्वमा आर्थिक निर्देशन उपसमिति, सम्पत्ति दायित्व सम्बन्धी प्रभावकारी व्यवस्थापनको लागि सम्पत्ति दायित्व व्यवस्थापन उप–समिति लगायतका समिति, उप–समितिहरु गठन गरिएको छ। सम्पूर्ण सञ्चालक स्तरीय समितिहरुबाट भए गरेका निर्णयहरु समेत सञ्चालक समितिको आसन्न बैठकमा जानकारी गराउने पद्धितको विकास



गरिएकोले बैंकका सम्पूर्ण गतिविधिहरुका बारेमा सञ्चालक सिमितिमा नियमित जानकारी हुने प्रणालीको विकास गरिएको जानकारी गराउन चाहुन्छ । आन्तरिक नियन्त्रण प्रणालीलाई थप प्रभावकारी बनाउने सर्न्दभमा सूचना प्रणाली लेखापरीक्षण (Information System Audit) गर्ने र लेखापरीक्षकाट औंल्याईएका कैफियतहरुको सुधार गर्ने र प्राप्त सुभावहरुको कार्यान्वयन गर्ने व्यवस्थाको सुरुवात गरिसिकएको छ । विकास बैंकको सूचना प्रविधिको क्षेत्रमा उत्पन्न हुनसकने जोखिम न्यूनिकरण गर्न र डाटाहरु सुरक्षित गर्नको लागि डाटा सेण्टरमा सर्भर राख्नुका साथै Disaster Recovery Site को समेत स्थापना गरिएको छ । विकास बैंकको नियमित तथा दैनिक काम कारवाही सहायक स्तरका कर्मचारीहरुबाट गराई कारोबारको प्रकृति एवं नियन्त्रण प्रणाली बमोजिम अधिकृत र व्यवस्थापन स्तरका कर्मचारीहरुबाटस्वीकृतगर्नेसंयन्त्रकोविकासगरिएकोलेDuelControlहुनेसंयन्त्रकोविकासगरिएकोछ।विकासबैंकमागठनभएकाविभिन्नसिमितिहरुरउक्तसिमितिहरुले गरेका कार्यहरुको विवरण संक्षेपमा निम्नानुसार प्रस्तुत गरिएको छ ।

# (क) आन्तरिक लेखापरीक्षण समिति

विकास बैंकमा सिमक्षा बर्षको मिति २०७७/१०/३० सम्म सञ्चालक श्री बिमल पाण्डेज्यूको संयोजकत्वमा सञ्चालक श्री संजिव ढकालज्यू सदस्य र वित्त तथा लेखा विभाग प्रमुख सदस्य सिचव रहेको आन्तरिक लेखापरीक्षण सिमिति क्रियाशिल रहेकोमा २०७७ माघ ३० मा सम्पन्न चौधौँ साधारण सभाबाट सञ्चालक सिमिति गठन भए पश्चात सञ्चालक श्री दिपेन्द्र श्रेष्ठज्यूको संयोजकत्वमा सञ्चालक श्री कुञ्जराज थापाज्यू सदस्य र वित्त तथा लेखा विभाग प्रमुख सदस्य सिचव रहने एक आन्तरिक लेखापरीक्षण सिमिति रहेको छ । आन्तरिक लेखापरीक्षण सिमितिमा यस सिमितिले विकास बैंकको आर्थिक बर्षमा सम्पादन गरिने लेखापरीक्षण योजना (Audit Plan) तयार गर्ने, नियमनकारी निकायहरुबाट दिएका निर्देशनहरुको पालनाको निरीक्षण गर्ने, आन्तरिक तथा अन्तिम लेखापरीक्षकको नियुक्तिको लागि सिफारिस गर्ने, आन्तरिक तथा बाह्रय लेखापरीक्षकले प्रस्तुत गरेको प्रतिवेदनमा औंल्याइएका कैफियतहरुको बारेमा छलफल गरी सुधारका लागि व्यवस्थापनलाई निर्देशन दिने, आन्तरिक नियन्त्रण प्रणालीको सिमक्षा तथा पुनरावलोकन गर्ने, नियमनकारी निकायबाट समय समयमा गरिने स्थलगत निरीक्षण प्रतिवेदनमा औल्याइएका कैफियतहरु र उक्त कैफियतहरु सुधार गर्न दिइएका निर्देशन तथा सुभावहरुको अध्ययन गरी सुधार गर्न व्यवस्थापनलाई निर्देशन दिने तथा सञ्चालक सिमितिलाई सुभाव दिने जस्ता कामहरु गरिरहेको छ। आर्थिक बर्ष २०७७/७८ अविधमा लेखापरीक्षण सिमितिको बैठक ८ (आठ) पटक बसेको थियो।

# (ख) जोखिम व्यवस्थापन समिति

विकास बैंकमा सिमक्षा बर्षको मिति २०७७/१०/३० सम्म सञ्चालक डा. आनन्द प्रसाद श्रेष्ठज्यूको संयोजकत्वमा सञ्चालक श्री विमल पाण्डेज्यू सदस्य र सञ्चालन विभाग प्रमुख सदस्य तथा जोखिम व्यवस्थापन विभाग प्रमुख सदस्य सिंचव रहेको जोखिम व्यवस्थापन सिमिति क्रियाशिल रहेकोमा २०७७ माघ ३० मा सम्पन्न चौधौँ साधारण सभाबाट सञ्चालक सिमित गठन भए पश्चात हाल सञ्चालक श्री विमल पाण्डेज्यूको संयोजकत्वमा सञ्चालक श्री दिपेन्द्र श्रेष्ठज्यू पदेन सदस्य, सञ्चालन विभाग प्रमुख सदस्य तथा जोखिम व्यवस्थापन विभाग प्रमुख सदस्य सिंचव रहने गरी जोखिम व्यवस्थापन सिमिति रहेको छ। यस सिमिति व्यवसायसंग सम्बन्धत जोखिमहरु जस्तै: तरलता सम्बन्धी जोखिम, व्याजदर जोखिम, कर्जा लगानी सम्बन्धमा नीहित जोखिम, संचालन जोखिम लगायतका जोखिमहरुको पहिचान गर्ने, छलफल गर्ने, सो जोखिम न्युनीकरणको लागि आवश्यक मार्गदर्शन प्रदान गर्ने साथै नेपाल राष्ट्र बैंकको निर्देशन बमोजिम आवश्यक नीति नियम बनाउने कार्य गर्ने गर्दछ। आर्थिक बर्ष २०७७/७८ अविधमा जोखिम व्यवस्थापन सिमितिको बैठक ४ (चार) पटक बसेको छ।

# (ग) कर्मचारी सेवा सुविधा समिति

विकास बैंकमा सिमक्षा बर्षको मिति २०७७/१०/३० सम्म सञ्चालक श्री श्याम प्रसाद बस्यालज्यूको संयोजकत्वमा प्रमुख कार्यकारी अधिकृत सदस्य, लेखा विभाग प्रमुख सदस्य तथा जनशक्ति व्यवस्थापन विभाग प्रमुख सदस्य सिचव रहेको कर्मचारी सेवा सुविधा सिमिति क्रियाशिल रहेकोमा २०७७ माघ ३० मा सम्पन्न चौधौँ साधारण सभाबाट सञ्चालक सिमिति गठन भए पश्चात हाल सञ्चालक श्री संजिव ढकालज्यूको संयोजकत्वमा प्रमुख कार्यकारी अधिकृत सदस्य, लेखा विभाग प्रमुख सदस्य तथा जनशक्ति व्यवस्थापन विभाग प्रमुख सदस्य सिचव रहने एक कर्मचारी सेवा सुविधा सिमिति रहेको छ । यस सिमितिले कर्मचारीहरुलाई प्रदान गरिने सेवा सुविधा सम्बन्धी आवश्यक अध्ययन गरी सो को कार्यान्वयनका लागि सञ्चालक सिमितिमा सिफारिस गर्दछ।

#### (घ) सम्पत्ति शुद्धीकरण निवारण सम्बन्धी समिति

विकास बैंकमा सिमक्षा बर्षको मिति २०७७/१०/३० सम्म सञ्चालक श्री कुञ्जराज थापाज्यूको संयोजकत्वमा सञ्चालक डा. भुपेन्द्र बहादुर खडकाज्यू सदस्य र Compliance & AML/CFT विभाग प्रमुख सदस्य सचिव रहेको सम्पत्ति शुद्धीकरण निवारण सम्बन्धी सिमिति क्रियाशिल रहेकोमा २०७७ माघ ३० मा सम्पन्न चौधौँ साधारण सभाबाट सञ्चालक सिमिति गठन भए पश्चात हाल सञ्चालक डा. आनन्द प्रसाद श्रेष्ठज्यूको संयोजकत्वमा सञ्चालक श्री सरस्वती पाठकज्यू सदस्य, Compliance & AML/CFT विभाग प्रमुख सदस्य सिचव रहने एक सम्पत्ति शुद्धीकरण निवारण सम्बन्धी सिमिति रहेको छ। यस सिमितिले विकास बैंकमा ग्राहक पिक्चान सम्बन्धी विद्यमान व्यवस्थाको निरीक्षण तथा अनुगमन गर्ने, ग्राहक पिक्चान पद्धित तथा सम्पत्ति शुद्धीकरण सम्बन्धमा हुनसक्ने सम्भावित क्रियाकलाप र सो को नियन्त्रणको लागि नीति निर्माण गर्ने र सो सम्बन्धमा सञ्चालक सिमिति समक्ष सुभाव पेश गर्ने कार्य गर्दछ। आर्थिक बर्ष २०७७/७८ अविधमा सम्पत्ति शुद्धीकरण निवारण सम्बन्धी सिमितिको बैठक ४ पटक बसेको छ।



# २०. संस्थागत सुशासन तथा पारदर्शिताको घोषणा

विकास बैंकले संस्थागत सुशासनलाई आफ्नो स्थापना देखि नै उच्च प्राथमिकतामा राख्दै आएको छ। विकास बैंकले संस्थागत सुशासनको सम्बन्धमा नेपाल राष्ट्र बैंक, कम्पनी रजिष्ट्रारको कार्यालय, नेपाल धितोपत्र बोर्ड, नेपाल स्टक एक्सचेञ्ज लिमिटेड लगायतका नियमनकारी निकायहरुबाट जारी भएको निर्देशन तथा परिपत्रहरुको पालना गर्दै आएको छ र सो बमोजिमको संगठनात्मक व्यवहारको विकास गरिएको छ। संस्थागत सुशासनको कार्यलाई थप प्रभावकारी बनाउनको लागि विकास बैंकमा सञ्चालक स्तरीय तथा व्यवस्थापन स्तरीय विभिन्न समिति र उप-समिति क्रियाशिल रहेका छन्। नेपाल राष्ट्र बैंकबाट जारी एकीकृत निर्देशन तथा अन्य प्रचलिन ऐन नियम बमोजिम विकास बैंकका सञ्चालक तथा कर्मचारीबाट पालना गर्नुपर्ने आचरणहरु पालना भएको र बैंक सञ्चालक समिति तथा व्यवस्थापन आफ्ना शेयरधनीहरु, सर्वसाधारण निक्षेपकर्ताहरु लगायत सम्पूर्ण सरोकारवालाहरुको हितको संरक्षण तथा संस्थागत सुशासन प्रति सदैव सजग तथा प्रतिवद्ध रहेको छ।

साथै, आगामी दिनहरुमा पनि यस विकास बैंक संस्थागत सुशासन तथा पारदर्शिताका सन्दर्भमा अभ बढी सुदृढ हुदै जाने कुरामा यहाँहरुलाई विश्वस्त पार्न चाहान्छौ।

### २१. कृतज्ञता ज्ञापन

विकास बैंकको अग्रगामि प्रगतिको सिलसिलेवार यात्रामा हामीलाई विश्वास गर्ने हाम्रा ग्राहक महानुभावहरु, विकास बैंक संचालनार्थ हामीलाई जिम्मेवारी सुम्पिन शेयरधनी महानुभावहरु तथा विकास बैंकको ब्यवस्थापन र संचालनमा कर्तब्यनिष्ठ र लगनशील भई योगदान पुन्याउनुहुने सम्पूर्ण कर्मचारीहरु लगायत हाम्रा शुभिचन्तक महानुभावहरु सहयोगी ब्यक्ति तथा संघ संस्थाहरु प्रति मेरो ब्यक्तिगत तथा विकास बैंकको तर्फबाट हार्दिक आभार ब्यक्त गर्दे, विकास बैंकको आगामी दिन थप चुनौतीपूर्ण छन् भन्ने यथार्थ तर्फ समेत सम्पूर्ण पक्षको ध्यानाकर्षण गराउन चाहन्छु। समयमै लेखापरीक्षण कार्य सम्पन्न गरी विभिन्न सल्लाह सुभाव प्रदान गर्नुभएकोमा लेखापरीक्षकज्यूहरु तथा शेयर रिजध्रारको रुपमा प्रभावकारी सेवा प्रवाह गरेकोमा एन.आई.विएल. एस क्यापिटल लिमिटेडलाई सञ्चालक सिमितको तर्फबाट हार्दिक धन्यवाद दिन चाहन्छु। साथै नियमनकारी संस्थाहरु नेपाल राष्ट्र बैंक, नेपाल सरकारका विभिन्न निकायहरु, कम्पनी रिजध्रारको कार्यालय, नेपाल धितोपत्र बोर्ड, नेपाल स्टक एक्सचेञ्ज लिमिटेड, सिडिएस एण्ड क्लियरिङ्ग लिमिटेड लगायतका सम्पूर्ण निकायहरुलाई समय समयमा विभिन्न रचनात्मक सुभाव प्रदान गरी सहयोग पुन्याउनुभएकोमा आगामी दिनहरुमा पनि यस्तै सहयोगको अपेक्षा राख्दै हार्दिक आभार व्यक्त गर्दछ।

धन्यवाद !

मिति: २०७८/१२/१८

श्याम प्रसाद बस्याल अध्यक्ष सञ्चालक समिति





# गरिमा विकास बैंक लिमिटेडको

# कम्पनी ऐन, २०६३ को दफा १०९ अन्तर्गत सञ्चालक समितिको प्रतिवेदनमा छुट्टै उल्लेख हुनु पर्ने विवरणहरुको बाँकी बुँदागत विवरण

- 9) शेयर जफत भएको भए जफत भएको शेयर संख्या, त्यस्तो शेयरको अंकित मूल्य, त्यस्तो शेयर जफत हुनुभन्दा अगावै सो बापत कम्पनीले प्राप्त गरेको जम्मा रकम र त्यस्तो शेयर जफत भएपछि सो शेयर बिक्री गरी कम्पनीले प्राप्त गरेको रकम तथा जफत भएको शेयर वापत रकम फिर्ता गरेको भए सोको विवरण :
  - आर्थिक बर्ष २०७७/७८ मा कुनै पनि शेयर जफत गरिएको छैन।
- २) विगत आर्थिक बर्षमा कम्पनी र यसको सहायक कम्पनीको कारोवारको प्रगति र सो आर्थिक बर्षको अन्तमा रहेको स्थितिको पुनरावलोकन :
  - यस प्रतिवेदनमा संलग्न रहेको विकास बैंकको आर्थिक बर्ष २०७७/७८ को अन्त्यको वासलात, नाफा नोक्सान हिसाब र नगद प्रवाह विवरणले विकास बैंकको कारोबारको प्रगति सम्बन्धमा प्रष्ट पार्दछन्। सञ्चालक समितिको आ.व. २०७७/७८ को प्रतिवेदनमा विकास बैंकको कार्य सम्पादन समिक्षा समेत समावेश गरिएको छ। साथै, समिक्षा आर्थिक बर्ष सम्म यस विकास बैंकको कुनै पनि सहायक कम्पनी नरहेको।
- ३) कम्पनी तथा त्यसको सहायक कम्पनीले आर्थिक बर्षमा सम्पन्न गरेको प्रमुख कारोबारहरु र सो अवधिमा कम्पनीको कारोबारमा आएको कुनै महत्वपूर्ण परिवर्तन :
  - आर्थिक बर्ष २०७७/७८ मा यस विकास बैंकले गरेका सम्पूर्ण कारोबार, गतिविधि र त्यसबाट प्राप्त भएको उपलब्धिलाई यसै प्रतिवेदनको विभिन्न बुंदाहरुमा आवश्यकता अनुसार प्रस्तुत गरिएको छ। साथै, समिक्षा आर्थिक बर्ष सम्म विकास बैंकको कुनैपनि सहायक कम्पनी नरहेको।
- ४) विगत आर्थिक बर्षमा कम्पनीको आधारभूत शेयरधनीले कम्पनीलाई उपलब्ध गराएको जानकारी :

प्राप्त नभएको।

५) विगत आर्थिक बर्षमा कम्पनीका सञ्चालक तथा पदाधिकारीहरुले लिएको शेयरको स्वामित्वको विवरण र कम्पनीको शेयर कारोवारमा निजहरु संलग्न रहेको भए सो सम्बन्धमा निजहरुबाट कम्पनीले प्राप्त गरेको जानकारी :

विकास बैंकका अध्यक्ष र सञ्चालकहरुको स्वामित्वमा रहेको शेयरको विवरण निम्नानुसार रहेको छ। विकास बैंकका सञ्चालक तथा उच्च व्यवस्थापनमा कार्यरत पदाधिकारीहरु विकास बैंकको शेयर कारोबारमा संलग्न भएको जानकारी छैन।

#### सञ्चालकहरुको स्वामित्वमा रहेको शेयर सम्बन्धी विवरण :

ऋ.सं.	सञ्चालकको नाम	पद	प्रतिनिधित्व	शेयर संख्या		
				संस्थापक	सर्वसाधारण	जम्मा
٩.	श्री श्याम प्रसाद बस्याल	अध्यक्ष	संस्थापक	६,२२,५६५।६६	२४,४२६।३३	૬,૪૬,९९૧ ९९
٦.	डा.आनन्द प्रसाद श्रेष्ठ	सञ्चालक	संस्थापक	२,५२,०९०।२३	ঀ,৹३,७२०।७८	३,५४,५११।०१
₹.	श्री दिपेन्द्र श्रेष्ठ	सञ्चालक	संस्थापक	ર,૪૧,૪૧૭ા૬૦	૬૧,૪૧૬ા૭૧	३,३२, <u>≂</u> ३७ ६१
٧.	श्री विमल पाण्डे	सञ्चालक	सर्वसाधारण		૧૬,૨૦૪ ૨૦	૧૬,૨૦૪ ૨૦
<b>x</b> .	श्री संजिव ढकाल	सञ्चालक	सर्वसाधारण		३,६५६ ९७	३,६५६ ९७
Ę.	श्री सरस्वती पाठक	सञ्चालक	सर्वसाधारण		૧,૧३५।૦૦	૧,૧३५(૦૦

(नोट : विकास बैंकको संस्थापक शेयर सर्वसाधारण शेयरमा रुपान्तरणको कारणबाट माथि उल्लेखित सञ्चालकहरुको नाममा विकास बैंकको संस्थापक र सर्वसाधारण दुवै समुहको शेयर रहेको ब्यहोरा जानकारी गराइन्छ।)

६) विगत आर्थिक बर्षमा कम्पनीसँग सम्बन्धित सम्भौताहरुमा कुनै सञ्चालक वा निजको निजको नातेदारहरुको व्यक्तिगत स्वार्थको बारेमा उपलब्ध गराइएको जानकारीको व्यहोरा :

यस्तो कुनै कारोबारको जानकारी प्राप्त भएको छैन।

७) कम्पनीले आफ्नो शेयर आफैले खरीद गरेको भए त्यसरी आफ्नो शेयर खरीद गर्नुको कारण, त्यस्तो शेयरको संख्या र अंकित मूल्य तथा त्यसरी शेयर खरीद गरेवापत कम्पनीले भुक्तानी गरेको रकम :

कम्पनीले आफ्नो शेयर आफै खरिद गरेको छैन।

जान्तरिक नियन्त्रण प्रणाली भए वा नभएको र भएको भए सोको विस्तृत विवरण :

आन्तरिक नियन्त्रण प्रणालीका सम्बन्धमा सञ्चालक समितिको प्रतिवेदनमा विस्तृत रुपमा विवरण समावेश गरिएको।

- ९) विगत आर्थिक बर्षको कुल व्यवस्थापन खर्चको विवरण :
  - (क) गरिमा विकास बैंक लिमिटेडको आर्थिक बर्ष २०७७/७८ को कुल व्यवस्थापन खर्चको विवरण देहाय बमोजिम रहेको छ।



कर्मचारी खर्च	रु. ६१,४२,६९,५२३
सञ्चालन खर्च	रु. ३४,०२,४३,८१२
जम्मा ब्यवस्थापन खर्च	रु. ९६,४४,२३,३३४

(ख) साविक सहारा विकास बैंक लिमिटेडको आर्थिक बर्ष २०७७/७८ को कुल व्यवस्थापन खर्चको विवरण देहाय बमोजिम रहेको छ।

कर्मचारी खर्च	रु. २,५३,६७,६९५
सञ्चालन खर्च	रु. १,४०,९८,९७०
जम्मा ब्यवस्थापन खर्च	रु. ३,९४,६६,६६५

#### १०) लेखापरीक्षण सिमितिका सदस्यहरुको नामावली, निजहरुले प्राप्त गरेको पारिश्रमिक, भत्ता तथा सुविधा, सो सिमितिले गरेको काम कारवाहीको विवरण र सो सिमितिले कुनै सुभाव दिएको भए सो को विवरण :

कम्पनी ऐन २०६३ को दफा १६४ तथा नेपाल राष्ट्र बैंकबाट बैंक तथा वित्तीय संस्थाहरुलाई जारी गरिएको एकीकृत निर्देशनमा भएको व्यवस्थाको अधिनमा रही यस विकास बैंकमा ३ जना सदस्य रहेको १ लेखापरीक्षण समिति रहेको छ । उक्त समितिले समय समयमा आन्तरिक लेखापरीक्षण प्रतिवेदन, बार्षिक लेखापरीक्षण प्रतिवेदन, नेपाल राष्ट्र बैंकको स्थलगत निरीक्षण प्रतिवेदन लगायतका विषयहरु उपर छलफल गरी सञ्चालक समितिमा प्रतिवेदन पेश गर्नुका साथै विकास बैंकको वित्तीय स्थिति, आन्तरिक नियन्त्रण प्रणाली, जोखिम न्यूनीकरण सम्बन्धमा व्यवस्थापनलाई निर्देशन र सुभाव दिनुका साथै सञ्चालक समितिलाई आवश्यक जानकारी प्रदान गर्ने गरेको छ । समिक्षा आर्थिक बर्षको मिति २०७७/१०/३० सम्म सञ्चालक श्री बिमल पाण्डेज्यूको संयोजकत्वमा सञ्चालक श्री संजिव ढकालज्यू सदस्य र वित्त तथा लेखा विभाग प्रमुख सदस्य सचिव रहेको आन्तरिक लेखापरीक्षण समिति रहेकोमा २०७७ माघ ३० मा सम्पन्न चौधौँ साधारण सभाबाट सञ्चालक समिति गठन भए पश्चात् निम्नानुसारका सदस्यहरु रहेको लेखापरीक्षण समिति क्रियासिल थियो।

सञ्चालक श्री दिपेन्द्र श्रेष्ठ	संयोजक
सञ्चालक श्री कुञ्जराज थापा	सदस्य
लेखा विभाग प्रमुख	सदस्य सचिव

समिक्षा अविधमा यस सिमितिको कुल ८ वटा बैठकहरु बसेको थियो। लेखापरीक्षण सिमितिको बैठक भत्ता वापत संयोजकलाई प्रति बैठक रु. ९,०००। – र अन्य सञ्चालक सदस्यलाई रु. ८,०००। – वैठक भत्ता स्वरुप प्रदान गर्ने गरिएको छ। उक्त सिमितिको सदस्य सिचवलाई भत्ता तथा अन्य सुविधा प्रदान गरिएको छैन।

99) सञ्चालक, प्रवन्ध सञ्चालक, कार्यकारी प्रमुख कम्पनीका आधारभूत शेयरधनी वा निजको निजकका नातेदार वा निज संलग्न रहेको फर्म, कम्पनी वा संगठित संस्थाले कम्पनीलाई कुनै रकम बुभाउन बाँकी भए सो कुरा :

केही नभएको।

१२) सञ्चालक, प्रबन्ध सञ्चालक, कार्यकारी प्रमुख तथा पदाधिकारीहरुलाई भुक्तानी गरिएको पारिश्रमिक, भत्ता तथा सुविधाको रकम :

सञ्चालक, कार्यकारी प्रमुख तथा पदाधिकारीहरुलाई भुक्तानी गरिएको पारिश्रमिक, भत्ता तथा सुविधाको रकम देहाय बमोजिम रहेको छ।

(क) अध्यक्ष तथा सञ्चालकको वैठक भत्ता सम्बन्धमा :

सिमक्षा अविधमा सञ्चालक सिमितिको बैठक भत्ता बापत सञ्चालक सिमितिका अध्यक्ष र सदस्यलाई प्रति बैठक ऋमशः रु. १०,०००। - र रु.९,०००। - तथा सञ्चालक स्तरीय सिमितिहरु (लेखापरीक्षण सिमिति, कर्मचारी सेवा सुविधा सिमिति, जोखिम व्यवस्थापन सिमिति र सम्पत्ति शुद्धीकरण निवारण सम्बन्धी सिमिति) को बैठकमा सहभागी संयोजकलाई प्रति बैठक रु. ९,०००। - तथा सञ्चालक सदस्यहरुलाई ८,०००। - बैठक भत्ता प्रदान गर्ने व्यवस्था रहेको छ। सिमक्षा अविधमा सञ्चालक सिमितिको बैठक १७ पटक बसेको र सञ्चालक सिमितिका अध्यक्ष तथा सञ्चालक सदस्यहरुलाई सञ्चालक सिमिति र अन्य सिमितहरुको बैठक भत्ता समेत गरी देहाय बमोजिमको रकम भुक्तानी गरिएको ब्यहोरा जानकारी गराइन्छ। साथै सिमितिका अध्यक्ष र सञ्चालकलाई टेलिफोन खर्च तथा पत्रपत्रिका बापत मासिक रु. २,५००। - प्रदान गर्ने गरिएको छ।



#### आर्थिक बर्ष २०७७/७८ मा अध्यक्ष तथा सञ्चालकज्युहरुलाई प्रदान गरिएको वैठक भत्ता सम्बन्धी विवरण :

ऋ.सं.	सञ्चालकको नाम	पद	ठेगाना	भत्ता रकम (रु.)
٩.	श्री श्यामप्रसाद बस्याल	अध्यक्ष	जगत्रदेवी -८, स्याङजा	૧,૬૦,૦૦૦
٦.	डा. आनन्दप्रसाद श्रेष्ठ	सञ्चालक	काठमाण्डौ -३४, नयांबानेश्वर	१,८९,०००
₹.	श्री दिपेन्द्र श्रेष्ठ	सञ्चालक	बेनी - ६, म्याग्दी	९५,०००
٧.	श्री बिमल पाण्डे	सञ्चालक	गितानगर-६, चितवन	२,६३,०००
ሂ.	श्री संजिव ढकाल	सञ्चालक	पोखरा -७, कास्की	२,०९,०००
₹.	श्री सरस्वती पाठक	सञ्चालक	बगनासकाली – ८, पाल्पा	<del>८</del> ५,०००
७.	श्री कुञ्जराज थापा	सञ्चालक	पोखरा - १६, कास्की	१,८८,०००

आर्थिक बर्ष २०७७/७८ मा पदमा बहाल रहदा सम्म पूर्व अध्यक्ष तथा सञ्चालकलाई प्रदान गरिएको वैठक भत्ता सम्बन्धि विवरण :

ऋ.सं.	नाम र पद	ठेगाना	भत्ता रकम (रु.)	कैफियत
٩.	श्री चन्द्रकान्त बराल	पुम्दीभुम्दी – ३, कास्की	٩,٥٥,٥٥٥	समिक्षा बर्षको मिति २०७८/१०/३० सम्म अध्यक्ष
٦.	डा. भुपेन्द्र बहादुर खड्का	बेनी - ८, म्याग्दी	9,9४,०००	समिक्षा बर्षको मिति २०७८/१०/३० सम्म सञ्चालक

आ.व. २०७७/७८ मा बैंठक भत्ता स्वरुप सञ्चालकहरुलाई कुल रु.१४,०३,०००।- (अक्षरेपी चौंध लाख तीन हजार मात्र) भुक्तानी गरिएको छ।

(नोट : गरिमा विकास बैंक लिमिटेडमा साविक सहारा विकास बैंक लिमिटेड प्राप्ति भई एकीकृत कारोबार समेत प्रारम्भ भईसकेकोले साविक सहारा विकास बैंक लिमिटेडका सञ्चालक ज्यूहरुलाई प्रदान गरिएको पारिश्रमिक तथा भत्ताको विवरण यसमा समावेश गरिएको छैन।)

(ख) आर्थिक बर्ष २०७७/७८ मा प्रमुख कार्यकारी अधिकृत, नायव प्रमुख कार्यकारी अधिकृत तथा कम्पनी सचिवलाई प्रदान गरिएको पारिश्रमिक, भत्ता र अन्य सुविधा विवरण :

आर्थिक बर्ष २०७७/७८ मा तलव, भत्ता, पोशाक, दशैं भत्ता, कर्मचारी संचयकोष योगदान लगायतका शिर्षकहरुमा प्रमुख कार्यकारी अधिकृतलाई रु. ८७,८२,००४।२१ (अक्षरेपी सतासी लाख वयासी हजार चार रुपैया र पैसा एकाइस मात्र), नायब प्रमुख कार्यकारी अधिकृत तथा कम्पनी सिचवलाई रु. ४७,९१,६७९।६५ (अक्षरेपी सडचालीस लाख एकानव्वे हजार छ सय उनासी रुपैया र पैसा पैसट्टी मात्र) भुक्तानी गरिएको छ। सो वाहेक प्रमुख कार्यकारी अि धकृत र नायव प्रमुख कार्यकारी अधिकृतलाई नियमानुसार कर्मचारी बोनश र बिदा वापतको रकम समेत प्रदान गरिएको छ। साथै, प्रमुख कार्यकारी अधिकृत र नायव प्रमुख कार्यकारी अधिकृतलाई आवासको लागि घर भाडामा लिई उपलब्ध गराईएको छ।

#### १३) शेयरधनीहरुले बुिफलिन बांकी रहेको लाभांशको रकम:

आर्थिक बर्ष २०७७/७८ को अन्त्यसम्ममा विकास बैंक र विकास बैंकको शेयर रजिष्ट्रार एनआईविएल एस क्यापिटल लिमिटेड समेतमा गरी शेयरधनीहरूले बुिफिलिन बाँकी रहेको लाभांशको रकम रु. १,२८,१४,१२४।३९ (अक्षरेपी एक करोड अट्टाइस लाख चौध हजार एक सय चौवीस रुपैयाँ र पैसा उनान्चालीस मात्र) रहेको छ।

#### १४) दफा १४१ बमोजिम सम्पत्ति खरीद वा बिक्री गरेको कुराको विवरण :

- (क) विकास बैकलाई आवश्यक पर्ने आफ्नो सम्पत्तिहरुको खरिद तथा विक्रोको विवरण वासलात सिहत संलग्न वित्तीय विवरणको अनुसुची ४.१४ मा उल्लेख गरिएको छ।
- (ख) सम्पत्ति खरीद तथा बिक्री गर्दा विकास बैंकको आर्थिक प्रशासन विनियमावलीले तोकेको कार्यविधि अवलम्वन गरिएको छ।
- १५) दफा १७५ बमोजिम सम्बद्ध कम्पनी बीच भएको कारोबारको विवरण :

नभएको।

१६) यस ऐन तथा प्रचलित कानुन बमोजिम सञ्चालक समितिको प्रतिवेदनमा खुलाउनु पर्ने अन्य कुनै कुरा :

नभएको।

१७) अन्य आवश्यक कुराहरु :

नभएको।



अनुसूची-ख

# **गरिमा विकास बैंक लिमिटेडको** धितोपत्र दर्ता तथा निष्काशन नियमावली २०७३ को नियम २६ को उपनियम (२) सँग सम्बन्धित बार्षिक प्रतिवेदन

#### सञ्चालक समितिको प्रतिवेदन :

बार्षिक प्रतिवेदनमा संलग्न गरिएको।

#### २. लेखापरीक्षकको प्रतिवेदन :

बार्षिक प्रतिवेदनमा संलग्न गरिएको।

## ३. लेखापरीक्षण भएको वित्तीय विवरण :

बार्षिक प्रतिवेदनमा संलग्न गरिएको।

## ४. कानुनी कारवाही सम्बन्धी विवरण:

- (क) संगठित संस्थाले वा संस्थाको विरुद्ध कुनै मुद्दा दायर भएको भए : सिमक्षा आर्थिक बर्षमा कारोबार सर्न्दभमा पर्ने नियमित प्रकृतिका मुद्दा मामिला बाहेक यस अविधमा विकास बैंकले वा यस विकास बैंकको विरुद्ध कुनै मुद्दा दायर भएको छैंन।
- (ख) संगठित संस्थाको संस्थापक वा सञ्चालकले वा संस्थापक वा सञ्चालकको विरुद्धमा प्रचलित नियमको अवज्ञा वा फौजदारी अपराध गरेको सम्बन्धमा कुनै मुद्दा दायर गरेको वा भएको भए :

सो सम्बन्धमा कृनै जानकारी प्राप्त नभएको।

(ग) कुनै संस्थापक वा सञ्चालक विरुद्ध आर्थिक अपराध गरेको सम्बन्धमा कुनै मुद्दा दायर भएको भए : सो सम्बन्धमा कुनै जानकारी प्राप्त नभएको।

#### ४. संगठित संस्थाको शेयर कारोबार तथा प्रगतिको विश्लेषण :

(क) धितोपत्र बजारमा भएको संगठित संस्थाको शेयरको कारोबार सम्बन्धमा व्यवस्थापनको धारणा :

धितोपत्र बजारमा शेयर कारोबारमा हुने उतार चढावमा खुल्ला बजारले तय गरेको मुल्यको आधारमा हुने भएकोले यसलाई विकास बैंकको व्यवस्थापनले स्वभाविक रुपमा लिएको छ र सो सम्बन्धमा व्यवस्थापन एवं सञ्चालकहरुको धारणा तटस्थ रहेको छ।

(ख) आ.व. २०७७/७८ मा संगठित संस्थाको शेयरको अधिकतम, न्यूनतम र अन्तिम मूल्यका साथै कुल कारोबार शेयर संख्या र कारोबार दिन।

त्रैमास	शेयरको अधिकतम मुल्य	शेयरको न्यूनतम मुल्य	शेयरको अन्तिम मुल्य	कुल कारोबार शेयर संख्या	कुल कारोबार दिन
असोज मसान्त प्रथम त्रैमास	२७७	२२३	२६५	२१,५६,६७०	६४
पुष मसान्त दोस्रो त्रैमास	३३२	२५५	३२५	५२,९२३	ሂട
चैत मसान्त तेस्रो त्रैमास	३६०	३०१	३४८	५१,४२,६३७	५९
असार मसान्त चौथो त्रैमास	६२७	३२३	ሂ४४	१,४२,३७,५१२	६५

# ६. समस्या तथा चुनौती :

(क) समस्या तथा चुनौती

आन्तरिक

- बह्दो सञ्चालन लागत तथा घट्दो व्याजदर अन्तर,
- कर्मचारी व्यवस्थापन.



- आयको विविधिकरण,
- निष्क्रिय कर्जामा बृद्धि,
- आय संकुचित भएको प्रतिकूल परिस्थितिमा समेत नियमित संचालन खर्च निरन्तर बृद्धि उन्मुख नै हुनु,
- कारोबार तथा शाखाहरुको बृद्धि संगसगैं सञ्चालन जोखिम व्यवस्थापन थप चुनौतीपूर्ण हुंदै जानु ।

#### बाह्य

- कोभिड-१९ को महामारी र यसको असर तथा यसबाट सिर्जना भएको परिस्थिति ।
- व्याजदर र तरलतामा भैरहेको/हुने उतारचढाव,
- कूल निक्षेपमा बचत निक्षेपको अनुपातमा आएको गिरावट,
- बैंकिङ्ग क्षेत्रमा बह्दो निष्क्रिय कर्जा,
- बैंकिङ्ग बजारमा देखिएको अनुचित प्रतिस्पर्धा
- रियलस्टेटको कारोवार तथा मूल्यमा आउन सक्ने उतारचढावबाट हुन सक्ने जोखिम,
- प्रविधिको विकास संगै यसले निम्त्याएको अन्तरनिहित जोखिमहरु।

#### (ख) त्यस्तो समस्या तथा चुनौती समाधान गर्न व्यवस्थापनले अवलम्बन गरेको रणनीति :

- कोभिड महामारी र यसबाट हुन सक्ने असरलाई कम गर्न समयानुकुल व्यवस्थापिकय उपायहरु अवलम्बन गरिएको छ।
- तरलता व्यवस्थापनका लागि कम लागतमा निक्षेप संकलन गर्न प्रयास गरिएको छ।
- संचालन खर्च न्यूनीकरण गर्नका लागि प्रभावकारी अनुगमन प्रणालीको विकास गरिएको छ।
- कर्जा लगानीका विभिन्न नयाँ क्षेत्रहरुको खोजी गर्नुका साथै उत्कृष्ट ग्राहकहरु पिहचान र गुणस्तिरिय कर्जा प्रवाहमा जोड दिइएको छ।
- कर्मचारीको कार्यक्षमता अभिबृद्धिको लागि आन्तरिक तथा बाह्रय तालिमको व्यवस्था गरिएको छ।
- समय सापेक्ष प्रविधिमा आधारित सेवाहरुको पिह्चान तथा प्रयोगमा जोड दिईएको छ।
- सेवाग्राहीहरु संग राम्रो एव सुमधुर सम्बन्ध कायम गर्न निरन्तर प्रयास गरिएको छ।
- निष्क्रिय कर्जामा बृद्धि हुन सक्ने परिस्थितिको विश्लेषण गरी ग्राहकहरुको कर्जा चुक्ता गर्न सक्ने क्षमताको विश्लेषण गरेर मात्र कर्जा प्रवाह गर्ने गरिएको साथै कर्जाको गुणस्तरमा जोड दिइएको छ।

#### ७. संस्थागत सुशासन :

- 💶 सुशासन सम्बन्धमा नेपाल राष्ट्र बैंक तथा अन्य नियमनकारी निकायबाट जारी गरिएको परिपत्र तथा निर्देशनको पालनामा सजग भई कार्य गरिएको छ।
- विभागीय प्रमुख तथा शाखा प्रमुखहरुको नियमित वैठक गरी आन्तरिक तथा बाह्रय लेखापरीक्षण प्रतिवेदन, नेपाल राष्ट्र बैंकबाट सम्पन्न स्थलगत निरीक्षण प्रतिवेदन तथा आन्तरिक अनुगमनबाट औंल्याइएका कैंफियतहरुको कार्यान्वयनका लागि निर्देशन दिने तथा कार्यान्वयन भए नभएको समेत अनुगमन गर्ने गरिएको छ।
- सञ्चालक सिमिति र सञ्चालक सिमितिद्वारा गठित सिमितिहरुको बैठक नियमित रुपमा हुनुका साथै उक्त सिमितिहरुबाट प्राप्त निर्देशनहरुको कार्यान्वयन गर्ने गरिएको छ।
- सम्पत्ति तथा दायित्व र जोखिम व्यवस्थापन सम्बन्धी सिमितिका बैठक नियमित रुपमा हुने गरेको छ।
- सञ्चालक सिमिति तथा व्यवस्थापन संस्थागत सुशासन कायम राख्न पूर्ण प्रतिवद्ध रहेको छ।
- आन्तरिक नियन्त्रण प्रणालीलाई थप प्रभावकारी बनाउन पोखरा, नारायणगढ, धरान, काठमाण्डौ र कोहल्पुरमा क्लष्टर अफिस सञ्चालनमा ल्याईएको र थप स्थानमा क्लष्टर कार्यालय सञ्चालनमा ल्याउने प्रक्रिया अगाडी बढाईएको छ।

आजका मितिसम्म यस प्रतिवेदनमा उल्लेखित जानकारी तथा विवरणहरूको शुद्धता सम्बन्धमा म व्यक्तिगत रुपमा उत्तरदायित्व लिन्छु। साथै म यो उद्घोष गर्दछु की मैले जाने बुभेत्सम्म यस प्रतिवेदनमा उल्लेखित विवरणहरू सत्य, तथ्य तथा पूर्ण छन र लगानीकर्ताहरूलाई सुसूचित हुन, निर्णय लिन आवश्यक कुनै विवरण, सूचना तथा जानकारीहरू लुकाईएको छैन।

> गोविन्द प्रसाद ढकाल प्रमुख कार्यकारी अधिकृत



# गरिमा विकास बैंक लिमिटेड

लाजिम्पाट, काठमाण्डौ

# संस्थागत सुशासन सम्बन्धी वार्षिक अनुपालना प्रतिवेदन

आर्थिक बर्ष २०७७/७८

सुचीकृत संगठित संस्थाको नाम गरिमा विकास बैंक लिमिटेड

ठेगाना, इमेल र वेभसाइट सहित ठेगाना : काठमाण्डौ महानगरपालिका वार्ड नं. २, लाजिम्पाट, काठमाण्डौ

इमेल : info@garimabank.com.np

वेभसाइट : www.garimabank.com.np

फोन नं. ०१-४४४५४२४/२५/२६

प्रतिवेदन पेश गरिएको आर्थिक बर्ष २०७७/७८

## १. सञ्चालक समिति सम्बन्धी विवरण

(क) सञ्चालक समितिको अध्यक्षको नाम तथा नियूक्ति मिति:

नाम : श्री श्याम प्रसाद बस्याल नियूक्ति मिति : २०७७ माघ ३० गते

(ख) संस्थाको शेयर संरचना सम्बन्धी विवरण (संस्थापक, सर्वसाधारण तथा अन्य):

समुह	शेयर संख्या	प्रतिशत
संस्थापक समुह	२,००,८९,३४८.५६	५०.८८२५ प्रतिशत
सर्वसाधारण समुह	१,९३,९२,४८२.५	४९.११७५ प्रतिशत
जम्मा	३,९४,८१,८३१.०६	१०० प्रतिशत

#### (ग) सञ्चालक समिति सम्बन्धी विवरण:

ऋ. सं.	सञ्चालकहरूको नाम तथा ठेगाना	प्रतिनिधित्व भएको समूह	शेयर संख्या	पछिल्लो पटक नियूक्ति भएको मिति	पद तथा गोपनियताको शपथ लिएको मिति	सञ्चालक नियूक्तिका तरिका (विधि)
٩	श्री श्यामप्रसाद बस्याल ठेगानाः जगत्रदेवी <i>५</i> , स्याङ्जा	संस्थापक	संस्थापक : ६,२२,५६५।६६ सर्वसाधारण : २४,४२६।३३ जम्मा : ६,४६,९९॥९९	२०७७ माघ ३० (अध्यक्ष पदमा मनोनित)	२०७७ फागुन ०३ (अध्यक्ष पदमा सपथ)	१४ओं वार्षिक साधारण सभावाट सर्वसम्मत निर्वाचित
2	डा.आनन्दप्रसाद श्रेष्ठ ठेगानाः काठमाण्डौं ३४, नयाँबानेश्वर	संस्थापक	संस्थापक : २,५२,०९०।२३ सर्वसाधारण : १,०३,७२०।७५ जम्मा : ३५४,५११।०१	२०७७ माघ ३०	२०७७ फागुन ०३	१४औं वार्षिक साधारण सभावाट सर्वसम्मत निर्वाचित
₩	श्री दिपेन्द्र श्रेष्ठ ठेगानाः बेनी -६, म्याग्दी	संस्थापक	संस्थापक : २,४१,४१७।९० सर्वसाधारण : ९१,४१९।७१ जम्मा : ३,३२,८३७।६१	२०७७ माघ ३०	२०७७ फागुन ०३	१४ओं वार्षिक साधारण सभावाट सर्वसम्मत निर्वाचित
8	श्री विमल पाण्डे ठेगानाः गितानगर ६, चितवन	सर्वसाधारण	૧૬,૨૦૪ ૨૦	२०७७ माघ ३०	२०७७ फागुन ०३	१४औं वार्षिक साधारण सभाबाट सर्वसम्मत निर्वाचित
¥	श्री संजिव ढकाल ठेगानाः पोखरा ७, कास्की	सर्वसाधारण	३,६५६।९७	२०७७ माघ ३०	२०७७ फागुन ०३	१४औं वार्षिक साधारण सभाबाट सर्वसम्मत निर्वाचित
ε	श्री सरस्वती पाठक ठेगानाः बग्नासकाली ज, पाल्पा	सर्वसाधारण	१,१३५।००	२०७७ माघ ३०	२०७७ फागुन ०३	१४औं वार्षिक साधारण सभाबाट सर्वसम्मत निर्वाचित
૭	श्री कूञ्जराज थापा ठेगानाः पोखरा १६, कास्की	स्वतन्त्र	नरहेको	२०७४ भदौ १२	२०७४ भदो १२	२०७४ भदौ १२ गते सञ्चालक समितिको १९८औं बैठकबाट



#### नोट :

- (अ) पछिल्लो साधारणसभा पछि सञ्चालकहरु नियुक्ति भए सो सम्बन्धी जानकारी र सो सम्बन्धमा बोर्डलाई जानकारी गराएको मिति समेत छूट्टै उल्लेख गर्नु पर्ने : नियुक्त नभएको।
- (आ) अध्यक्ष श्री चन्द्रकान्त वरालज्यूको कार्यकाल मिति २०७७/१०/३० मा पुरा भई मिति २०७७/१०/३० मा सम्पन्न १४ औं वार्षिक साधारण सभाबाट सञ्चालक समितिको सदस्य पदमा सर्वसम्मत निर्वाचित हुनुभएका संचालक श्री श्याम प्रसाद बस्यालज्यूलाई सञ्चालक समितिको २५३ औं बैठकले अध्यक्ष पदमा मनोनित गर्ने निर्णय भएको।
- (इ) सञ्चालक डा. भुपेन्द्र बहादुर खड्काज्यूको कार्यकाल मिति २०७७/१०/३० मा पुरा भई मिति २०७७/१०/३० मा सम्पन्न १४औं वार्षिक साधारण सभाबाट श्री दिपेन्द्र श्रेष्ठज्यू र श्री सरस्वती पाठकज्यू सञ्चालक समितिको सदस्य पदमा सर्वसम्मत निर्वाचित हुनुभएको।
- (ई) स्वतन्त्र सञ्चालक श्री कुञ्जराज थापाज्यूको मिति २०७८/०५/१२ देखि कार्यकाल पुरा भई स्वतन्त्र सञ्चालक नियुक्ती भै नसकेको।
  - (घ) सञ्चालक समितिको बैठक

सञ्चालक समितिको बैठक सञ्चालन सम्बन्धी विवरण :

समिक्षा आ.व.मा बसेको सञ्चालक समितिको बैठकको मिति		बैंठकको निर्णयमा भिन्न मत	गत आ.व.मा बसेको बैठकको मिति		
बैठक नं.	बैठक बसेको मिति	उपस्थित सञ्चालक संख्या	राखी हस्ताक्षर गर्ने सञ्चालकको संख्या	बैठक नं.	बैठक बसेको मिति
२४३	२०७७ साउन १६	૭	फरक मत नरहेको	<b>२</b> ३०	२०७६ साउन १०
२४४	२०७७ भदो १३	9	फरक मत नरहेको	२३१	२०७६ भदौ १३
२४५	२०७७ असोज ०७	9	फरक मत नरहेको	२३२	२०७६ असोज ५
२४६	२०७७ असोज १६	9	फरक मत नरहेको	२३३	२०७६ असोज १०
२४७	२०७७ असोज २९	Q	फरक मत नरहेको	२३४	२०७६ कार्त्तिक १४
२४८	२०७७ मंसिर १५	O	फरक मत नरहेको	२३५	२०७६ मंसिर ४
२४९	२०७७ मंसिर २९	9	फरक मत नरहेको	२३६	२०७६ मंसिर १९
२५०	२०७७ पुष १०	9	फरक मत नरहेको	२३७	२०७६ पुष ११
રધ્ર૧	२०७७ पुष २९	9	फरक मत नरहेको	२३८	२०७६ पुष २७
२५२	२०७७ माघ ०५	9	फरक मत नरहेको	२३९	२०७६ माघ ६
२५३	२०७७ माघ ३०	9	फरक मत नरहेको	२४०	२०७६ फागुन २२
२५४	२०७७ फागुन ०३	9	फरक मत नरहेको	ર૪૧	२०७७ बैशाख २१
२५५	२०७७ फागुन २८	Q	फरक मत नरहेको	२४२	२०७७ असार १६
२५६	२०७७ चैत १३	Q	फरक मत नरहेको		
२५७	२०७८ बैशाख १०	Q	फरक मत नरहेको		
२५८	२०७८ जेठ १४	<sub>9</sub>	फरक मत नरहेको		
२५९	२०७८ असार १८	Q	फरक मत नरहेको		

कुनै सञ्चालक सिमितिको बैठक आवश्यक गणपुरक संख्या नपुगी स्थगित भएको भए सोको विवरण :

नभएको



#### सञ्चालक समितिको बैठक सम्बन्धी अन्य विवरण

सञ्चालक समितिको बैठकमा सञ्चालक वा बैकल्पिक सञ्चालक उपस्थित भए नभएको (नभएको अवस्थामा बैठकको मिति सहित कारण खुलाउने)	सिमक्षा वर्षमा सञ्चालक सिमितिको सबै बैठकमा सबै सञ्चालक उपस्थित भएको र सिमक्षा आ.व.मा विकास बैंकमा बैंकित्पिक सञ्चालक नभएको
सञ्चालक समितिको बैठकमा उपस्थित सञ्चालकहरू, छलफल भएको विषय र तत्सम्बन्धमा भएको निर्णयको विवरण (माइन्युट) को छुट्टै अभिलेख राखे/नराखेको	राखेको
सञ्चालक सिमतिको लगातार बसेको २ वटा बैठकको अधिकतम अन्तर (दिनमा)	बढीमा ३५ दिनसम्म रहेको
सञ्चालक समितिको बैठक भत्ता निर्धारण सम्बन्धमा बसेको वार्षिक साधारणसभाको मिति	२०७६ मंसिर २७ गते
सञ्चालक समितिको प्रति बैठक भत्ता	१३औं साधारण सभाले निर्धारण गरे पश्चात अध्यक्ष रू. १०,०००।- सञ्चालक रू.९,०००।-
आ.व.को सञ्चालक समितिको कुल बैठक खर्च (बैठक भत्ता तथा अन्य खर्च समेत)	रू. १४,०३,०००।-

## २. सञ्चालकहरुको आचरण तथा अन्य विवरण

सञ्चालकको आचरण सम्बन्धमा सम्बन्धित संस्थाको आचार संहिता भए/नभएको :

विकास बैंकको छुट्टै आचार संहिता नभएको, बैंक तथा वित्तीय संस्था सम्बन्धी ऐन, एकीकृत निर्देशन, कम्पनी ऐन, धितोपत्र सम्बन्धी ऐन र विकास बैंकको नियमावलीमा उल्लेख भए बमोजिमका आचरण सम्बन्धी व्यवस्थाको पालना भएको।

एकाघर परिवारको एक भन्दा बढी सञ्चालक भए सो सम्बन्धी विवरण :

नभएको

सञ्चालकहरूको वार्षिक रूपमा सिकाई तथा पुर्नताजगी कार्यक्रम सम्बन्धी विवरण

ऋ.सं.	विषय	कार्यक्रम भएको मिति	सहभागी सञ्चालकको संख्या	तालिम सञ्चालन भएको स्थान
٩.	"Knowledge Sharing Program"	चैत १२, २०७७	७ जना	Park Village Resort Budanilkantha, Kathmandu

प्रत्येक सञ्चालकले आफु सञ्चालक पदमा नियुक्त वा मनोनयन भएको पन्ध्र दिनभित्र देहायका कुराको लिखित जानकारी गराएको/नगराएको र नगराएको भए सोको विवरण :

- संस्थासंग निज वा निजको एकाघरको परिवारको कुनै सदस्यले कुनै किसिमको करार गरेको वा गर्न लागेको भए सोको विवरण.
- निज वा निजको एकाघरको परिवारको कुनै सदस्यले संस्था वा सो संस्थाको मुख्य वा सहायक कम्पनीमा लिएको शेयर वा डिबेञ्चरको विवरण,
- निज अन्य कुनै संगठित संस्थाको आधारभुत शेयरधनी वा सञ्चालक रहेको भए त्यसको विवरण,

 निजको एकाघरको परिवारको कुनै सदस्य संस्थाको पदाधिकारी वा कर्मचारीको हैसियतमा काम गरिरहेको भए स्रोको विवस्ता

 सञ्चालकले उस्तै प्रकृतिको उद्देश्य भएको सूचिकृत संस्थाको सञ्चालक, तलबी पदाधिकारी, कार्यकारी प्रमुख वा कर्मचारी भई कार्य गरेको भए सोको विवरण,

सञ्चालकहरूलाई नियमनकारी निकाय तथा अन्य निकायहरूबाट कुनै कारवाही गरिएको भए सोको विवरण,

उपलब्ध गराएको



#### ३. संस्थाको जोखिम व्यवस्थापन तथा आन्तरिक नियन्त्रण प्रणाली सम्बन्धी विवरण

(क) जोखिम व्यवस्थापनको लागि कुनै सिमिति गठन भए/नभएको, गठन नभएको भए सोको कारण : गठन भएको

- (ख) जोखिम व्यवस्थापन समिति सम्बन्धी जानकारी:
  - (अ) समितिको संरचना (संयोजक तथा अन्य सदस्यहरुको नाम र पद)

विकास बैंकमा सिमक्षा बर्षको मिति २०७७/१०/३० सम्म सञ्चालक डा. आनन्द प्रसाद श्रेष्ठज्यूको संयोजकत्वमा सञ्चालक श्री विमल पाण्डेज्यू सदस्य र सञ्चालन विभाग प्रमुख सदस्य तथा जोखिम व्यवस्थापन विभाग प्रमुख सदस्य सिचव रहको जोखिम व्यवस्थापन सिमिति क्रियाशिल रहेकोमा २०७७ माघ ३० मा सम्पन्न १४औं वार्षिक साधारण सभाबाट सञ्चालक सिमिति गठन भएपश्चात सिमक्षा आ.व.मा तपशिल बमोजिमको जोखिम व्यवस्थापन सिमिति रहेको।

#### तपशिल :

श्री विमल पाण्डे - संयोजक

श्री दिपेन्द्र श्रेष्ठ - सञ्चालक (पदेन सदस्य लेखापरीक्षण समिति)

श्री रोशन तिमिल्सिना - सदस्य(संचालन विभाग प्रमुख)

श्री लक्ष्मण नेपाल - सदस्य सचिव (जोखिम व्यवस्थापन विभाग प्रमुख)

नोट : सिमक्षा आ.व.मा अनुपालना विभाग प्रमुख श्री लक्ष्मण नेपालज्यू सदस्य सिचव रहेकोमा हाल जोखिम व्यवस्थापन विभाग प्रमुख श्री दिपक राज भण्डारीज्यू सदस्य सिचव रहेको।

(आ) सिमतिको बैठक संख्या – ४

(इ) सिमतिको कार्य सम्बन्धी छोटो विवरण - यो सिमितिले त्रैमासिक रुपमा पुंजी पर्याप्तता सम्बन्धी आन्तरिक विश्लेषण, क्षेत्रगत

सीमा निर्धारण तथा अनुपालना, दवाव परीक्षण आदिको अनुगमन गर्ने गरेको छ र त्रैमासिक रुपमा सञ्चालक समितिमा प्रतिवेदन पेश गर्ने गरेको छ। यसका साथै, बैंकको जोखिम सम्बन्धमा अन्य जानकारी लिने तथा त्यस सम्बन्धमा सञ्चालक समितिमा राय सुभाव तथा सिफारिस पेश गर्ने आदि जस्ता क्रियाकलापहरु पनि यस

समितिले गर्ने गरेको छ।

- (ग) आन्तरिक नियन्त्रण कार्यविधि भए/नभएको : विकास बैंकले आन्तरिक नियन्त्रण प्रणालीलाई प्रभावकारी बनाउनको लागि विभिन्न आन्तरिक कार्यविधिहरु बनाई लागु गरेको छ।
- (३) आन्तरिक नियन्त्रण प्रणालीको लागि कुनै समिति गठन भए/नभएको, गठन नभएको भए सोको कारण :

आन्तरिक नियन्त्रण प्रणालीको लागि गठन भएको समिति सम्बन्धी विवरण : आन्तरिक नियन्त्रण प्रणालीलाई प्रभावकारी बनाउनको लागि विकास बैंकमा सञ्चालक तथा व्यवस्थापन स्तरीय विभिन्न समितिहरु गठन भई क्रियाशिल रहेका छन्।

समितिको नाम	समितिको संरचना	बैठक संख्या	समितिको कार्य सम्बन्धी छोटो विवरण
लेखापरीक्षण समिति	संयोजक : सञ्चालक श्री दिपेन्द्र श्रेष्ठ सदस्य : सञ्चालक श्री कुञ्जराज थापा सदस्य सचिव : श्री सुमन कुमार मल्ल	٦	विकास बैंकको वित्तीय रिपोर्टिङ्गको अनुगमन, लेखापरीक्षण प्रक्रियामा सहजीकरण, लेखापरीक्षकको नियुक्तिको सिफारिस र संस्थाको आन्तरिक नियन्त्रण कार्यलाई प्रभावकारी बनाउने तथा सञ्चालक समिति समक्ष सिफारिस गर्ने।
कर्मचारी सेवा सुविधा समिति	संयोजक : सञ्चालक श्री संजिव ढकाल सदस्य : श्री गोविन्द प्रसाद ढकाल सदस्य : श्री सुमन कुमार मल्ल सदस्य सचिव : श्री संजु प्रसाद जैसवाल		कर्मचारीसँग सम्बन्धित सेवा सुविधाहरूको समयानुकुल संसोधन तथा परिमार्जनको लागि सञ्चालक समिति समक्ष सुभाव पेश गर्ने।
जोखिम व्यवस्थापन समिति	संयोजक : सञ्चालक श्री विमल पाण्डे सदस्य : सञ्चालक श्री दिपेन्द्र श्रेष्ठ सदस्य : श्री रोशन तिमिल्सिना सदस्य सचिव : श्री दिपक राज भण्डारी	8	व्यवसाय सञ्चालनको ऋममा उत्पन्न हुनसक्ने आर्थिक तथा गैर- आर्थिक जोखिमहरूलाई न्यूनिकरणका लागि आवश्यक रणनीति तयार गर्ने तथा सञ्चालक समिति समक्ष सुभाव पेश गर्ने ।



समितिको नाम	समितिको संरचना	बैठक संख्या	समितिको कार्य सम्बन्धी छोटो विवरण
सम्पत्ति शुद्धीकरण निवारण सम्बन्धी समिति	संयोजकः सञ्चालक डा. आनन्द प्रसाद श्रेष्ठ सदस्यः सञ्चालकः श्री सरस्वती पाठक सदस्य सचिवः श्री लक्ष्मण नेपाल	8	सम्पत्ति शुद्धीकरणलाई नियन्त्रण तथा आतंककारी क्रियाकलापमा वित्तीय लगानी निरूत्साहित गर्नका लागि रणनीति तयार गर्ने तथा सञ्चालक समितिमा सुभाव तथा सिफारिस पेश गर्ने ।
आर्थिक निर्देशन समिति	संयोजक : प्रमुख कार्यकारी अधिकृत श्री गोविन्द प्रसाद ढकाल सदस्य : श्री रोशन तिमिल्सिना सदस्य : श्री सुमन कुमार मल्ल सदस्य : श्री नविन प्याकुरेल सदस्य सचिव : श्री अनुमान श्रेष्ठ	४२	संस्थाको आर्थिक प्रशासन विनियमावली अर्न्तगत तथा वस्तू तथा सेवा खरिदको निर्णय तथा सञ्चालक समिति समक्ष सिफारिस पेश गर्ने कार्य।
खरिद समिति	संयोजक : श्री माधव प्रसाद उपाध्याय सदस्य : श्री सुमन कुमार मल्ल सदस्य सचिव : श्री अनुमान श्रेष्ठ	₹	संस्थाको आर्थिक प्रशासन विनियमावली अर्न्तगत तथा वस्तु तथा सेवा खरिदको निर्णय तथा आर्थिक निर्देशन समिति र सञ्चालक समिति समक्ष सिफारिस पेश गर्ने कार्य।
पदपूर्ति समिति	संयोजक : श्री माधव प्रसाद उपाध्याय सदस्य : श्री रोशन तिमिल्सिना सदस्य सचिव : श्री संजु प्रसाद जैसवाल	२०	विकास बैंकमा कर्मचारी छनौट, भर्ना तथा बढुवा सम्बन्धि कार्यहरू।
सम्पत्ति दायित्व व्यवस्थापन समिति	संयोजक : प्रमुख कार्यकारी अधिकृत श्री गोविन्द प्रसाद ढकाल सदस्य : श्री माधव प्रसाद उपाध्याय सदस्य : श्री अनुमान श्रेष्ठ सदस्य सचिव : श्री सुमन कुमार मल्ल	দ	विकास बैंकमा अल्पकालिन तथा दीर्घकालिन सम्पत्ति तथा दायित्वहरूको सन्तुलन राख्ने सम्बन्धि कार्य।
सूचना प्रविधि समिति	संयोजक : श्री माधव प्रसाद उपाध्याय सदस्य : श्री अनुमान श्रेष्ठ सदस्य : श्री भक्त बहादुर के.सी सदस्य : श्री रोशन तिमिल्सिना सदस्य : श्री सूमन कुमार मल्ल सदस्य : श्री लक्ष्मण नेपाल सदस्य सचिव : श्री कमल अर्याल	٦	विकास बैंकमा सूचना प्रविधिसंग सम्बन्धित संरचना, कार्यप्रणाली भौतिक प्रर्याप्तताको विश्लेषण गर्ने तथा सिफारिस सम्बन्धि कार्य।
सूचना प्रविधि अनुगमन समिति	संयोजक : प्रमुख कार्यकारी अधिकृत श्री गोविन्द प्रसाद ढकाल सदस्य : श्री लक्ष्मण नेपाल सदस्य सचिव : श्री अनुमान श्रेष्ठ	2	विकास बैंकमा सूचना प्रविधिसंग सम्बन्धित संरचना, कार्यप्रणाली तथा सो संग सम्बन्धित क्रियाकलापहरूको अनुगमन ।
संस्थागत सामाजिक उत्तरदायित्व समिति	संयोजक : प्रमुख कार्यकारी अधिकृत श्री गोविन्द प्रसाद ढकाल सदस्य : श्री माधव प्रसाद उपाध्याय सदस्य : श्री सुमन कुमार मल्ल सदस्य सचिव : श्री अनुमान श्रेष्ठ	ર	विकास बैंकले संस्थागत सामाजिक उत्तरदायित्व अर्न्तगत सम्पादन गर्ने कार्यहरूको योजना तयार गर्ने तथा कार्यान्वनयको लागि आवश्यक सहजीकरण तथा अनुगमन गर्ने।
कर्जा असूली समिति	संयोजक : श्री माधव प्रसाद उपाध्याय सदस्य : श्री दयाराज अर्याल सदस्य सचिव : श्री रामचन्द्र बराल	१८	कर्जा असूली सम्बन्धि कार्य।

(ङ) आर्थिक प्रशासन विनियमावली भए/नभएको :

भएको



#### ४. सूचना तथा जानकारी प्रवाह सम्बन्धी विवरण

(क) संस्थाले सार्वजनिक गरेको सूचना तथा जानकारी प्रवाहको विवरण:

विषय	माध्यम	सार्वजनिक गरेको मिति	
वार्षिक साधारण सभाको सूचना (आ.व. २०७६/७७)	राष्ट्रिय दैनिक	२०७७ माघ २ (अन्नपूर्ण पोष्ट) २ २०७७ माघ २३ (कारोवार) दोस्रोपटक	
	कारोबार राष्ट्रिय दैनिक(प्रथम पटक)	२०७८ साउन ३२	
विशेष साधारणसभाको सूचना	राजधानी राष्ट्रिय दैनिक(दोस्रो पटक)	२०७५ भदौ ९	
वार्षिक प्रतिवेदन (आ.व. २०७६/७७)	प्रतिवेदन पुस्तिका र विकास बैंकको वेभसाईटमा	२०७६ मंसिर १७	
त्रैमासिक प्रतिवेदन (आ.व २०७७/७¤)	पहिलो त्रैमास : राजधानी राष्ट्रिय दैनिक दोस्रो त्रैमास : कारोवार राष्ट्रिय दैनिक तेस्रो त्रैमासः कारोवार राष्ट्रिय दैनिक चौथो त्रैमासः अभियान राष्ट्रिय दैनिक	प्रथम त्रैमास दोश्रो त्रैमास दोश्रो त्रैमास द	प्रकाशित मिति २०७७ कार्तिक २९ २०७७ माघ १४ २०७८ बैशाख ०७ २०७८ साउन २८
धितोपत्रको मुल्यमा प्रभाव पार्ने मूल्य संवेदनशील सूचना	पत्राचार (नेपाल स्टक एक्सचेञ्ज, नेपाल धितोपत्र वोर्ड, सि.डि.एस एण्ड क्लियरिङ्ग लि.मा)	২০৬৬ १० २ ২০৬৬ १० ३०	
अन्य	-		-

(ख) सूचना सार्वजनिक नगरेको वा अन्य कारणले धितोपत्र वोर्ड तथा अन्य निकायबाट कारवाहीमा परेको भए सो सम्बन्धी जानकारी : नपरेको

(ग) पछिल्लो वार्षिक तथा विशेष साधारणसभा सम्पन्न भएको मिति:

२०७७ माघ ३० गते (१४औं वार्षिक साधारण सभा) २०७८ भदौ १५ गते (विशेष साधारण सभा)

#### ५. संस्थागत संरचना र कर्मचारी सम्बन्धी विवरण

(क) कर्मचारीहरुको संरचना, पदपूर्ति, वृत्ति विकास, तालिम, तलब, भत्ता तथा अन्य सुविधा, हाजिर र विदा, आचारसंहिता लगायतका कुराहरु समेटिएको कर्मचारी सेवा शर्त विनियमावली/व्यवस्था भए/नभएको : भएको

(ख) सांगठनिक संरचना संलग्न गर्ने : संलग्न गरिएको ।

(ग) उच्च व्यवस्थापन तहका कर्मचारीहरूको नाम, शैक्षिक योग्यता तथा अनुभव सम्बन्धी विवरण :

ऋ.सं.	नम	पद	शैक्षिक योग्यता	अनूभव
٩	श्री गोविन्द प्रसाद ढकाल	प्रमुख कार्यकारी अधिकृत	स्नातकोत्तर (व्यवस्थापन)	२६ वर्ष वित्तीय क्षेत्रको अनुभव
2	श्री माधव प्रसाद उपाध्याय	नायब प्रमुख कार्यकारी अधिकृत	स्नातकोत्तर (व्यवस्थापन)	× करिब १७ बर्ष शिक्षण पेशामा संलग्न × १४ बर्ष वित्तीय क्षेत्रको अनुभव



#### (घ) कर्मचारी सम्बन्धी अन्य विवरण :

संरचना अनुसार कर्मचारी पदपूर्ति गरे/नगरेको	गरेको
नयाँ कर्मचारीहरूको पदपूर्ति गर्दा अपनाएको प्रक्रिया	राष्ट्रिय स्तरको पत्रिकामा विज्ञापन प्रकाशित गरी आवश्यकता अनुसार लिखित परिक्षा तथा मौखिक अर्न्तवार्ता मध्ये दुवे वा कुनै एक माध्यमबाट पदपूर्ति गर्ने गरिएको। ट्यालेण्ट हण्टेड कर्मचारीको सर्न्दभमा मौखिक अर्न्तवार्ताको माध्यमबाट पदपूर्ति गर्ने गरिएको।
व्यवस्थापन स्तरका कर्मचारीको संख्या (२०७८ असार मसान्तमा)	२०
कुल कर्मचारी संख्या (२०७= असार मसान्तमा)	९३३
कर्मचारीहरूको सक्सेसन प्लान भए/नभएको	भएको
आ.व. कर्मचारीहरूलाई दिईएको तालिम संख्या तथा सम्मिलित कर्मचारीको संख्या	३५ वटा तालिममा करिव ६५० जना कर्मचारीहरूको सहभागिता रहेको
आ.व.को कर्मचारी तालिम खर्च रू.	रू. १,२८८,३२३।४०
कुल सञ्चालन खर्चमा कर्मचारी खर्चको प्रतिशत	ধূল.३१%
कुल कर्मचारी खर्चमा कर्मचारी तालिम खर्चको प्रतिशत	০.২৭%

#### ६. संस्थाको लेखा तथा लेखापरीक्षण सम्बन्धी विवरण

#### (क) लेखासम्बन्धी विवरण

संस्थाको पछिल्लो आ.व.को वित्तीय विवरण NFRS अनुसार तयार गरे/नगरेको, नगरेको भए सोको कारण	गरेको
सञ्चालक समितिबाट पछिल्लो (आ.व. २०७६/७७) वित्तीय विवरण स्वीकृति भएको मिति	२०७७ पुष १० गते
त्रैमासिक वित्तीय विवरण प्रकाशन गरेको मिति	बुंदा नं. ४ मा प्रस्तुत गरिएको ।
(आ.व. २०७६/७७) मा अन्तिम लेखापरीक्षण सम्पन्न भएको मिति	२०७७ पुष १०
(आ.च. २०७६/७७) मा साधारणसभाबाट वित्तीय विवरण स्वीकृत भएको मिति	२०७७ पुष १०
संस्थाको आन्तरिक लेखापरीक्षण सम्बन्धी विवरण	
(अ) आन्तरिक रूपमा लेखा परीक्षण गर्ने गरिएको वा बाह्य विज्ञ नियुक्त गर्ने गरिएको	बाह्य विज्ञ नियुक्त गर्ने गरिएको
(आ) बाह्य विज्ञ नियुक्त गरिएको भए सोको विवरण	S R Pandey & Associates, Chartered Accountants Maharajgunj, Kathmandu
(इ) आन्तरिक लेखापरीक्षण कति अवधिको गर्ने गरिएको (त्रैमासिक, चौमासिक वा अर्धवार्षिक)	त्रैमासिक

#### (ख) लेखापरीक्षण समिति सम्बन्धी विवरण :

विकास बैंकमा सिमक्षा बर्षको मिति २०७७/१०/३० सम्म सञ्चालक श्री विमल पाण्डेज्यूको संयोजकत्वमा सञ्चालक श्री संजिव ढकालज्यू सदस्य र वित्त तथा लेखा विभाग प्रमुख सदस्य सचिव रहेको आन्तरिक लेखापरीक्षण सिमिति क्रियाशिल रहेकोमा २०७७ माघ ३० मा सम्पन्न १४औं वार्षिक साधारण सभाबाट सञ्चालक सिमिति गठन भएपश्चात सिमक्षा आ.व.मा तपशिल बमोजिमको सिमित रहेको छ ।

#### तपशिल:

संयोजक तथा सदस्यहरूको नाम, पद तथा योग्यता

नाम	पद	योग्यता
संयोजक श्री दिपेन्द्र श्रेष्ठ	सञ्चालक	स्नातकोत्तर
सदस्य श्री कुञ्जराज थापा	सञ्चालक	स्नातकोत्तर
सदस्य सचिव श्री सुमन कुमार मल्ल	विभागिय प्रमुख-लेखा वित्त तथा कर	सि.ए., स्नातक

नोट : स्वतन्त्र सञ्चालक श्री कुञ्जराज थापाको मिति २०७५ भदौ १२ गतेदेखि कार्यकाल पुरा भएको ।



बैठक बसेको मिति तथा उपस्थित सदस्य संख्या	
बैठक बसेको मिति	उपस्थित सदस्य संख्या
२०७७ साउन ३०	ą
२०७७ असोज ०९	3
২০৩৩ कार्त्तिक २७	3
२०७७ मंसिर २८	ą
२०७७ पुष ०९	ą
२०७७ पुष २५	ą
२०७७ माघ १२	ą
২০৩৩ जेठ १६	₹
प्रति बैठक भत्ता रू.	संयोजकलाई प्रति बैठक रू. ९,०००।- र अन्य सञ्चालक सदस्यलाई रू.¤,०००।-
लेखापरीक्षण समितिले आफ्नो काम कारवाहीको प्रतिवेदन र समितिमा पेश गरेको मिति	सञ्चालक लेखापरीक्षण सिमितिको बैठक बसे पश्चात लगत्तै बसे को सञ्चालक सिमितिको बैठकमा पेश गर्ने गरिएको।

#### ७. अन्य विवरण

संस्थाले सञ्चालक तथा निजको एकाघर परिवारको वित्तीय स्वार्थ भएको व्यक्ति, बैंक तथा वित्तीय संस्थाबाट ऋण तथा सापटी वा अन्य कुनै लिए/नलिएको	नलिएको
प्रचलित कानून बमोजिम कम्पनीको सञ्चालक, शेयरधनी, कर्मचारी, सल्लाहकार, परामर्शदाताको हैसियतमा पाउने सुविधा वा लाभ वाहेक सूचीकृत संगठित संस्थाको वित्तीय स्वार्थ भएको कुनै व्यक्ति, फर्म, कम्पनी, कर्मचारी, सल्लाहकार वा परामर्शदाताले संस्थाको कुनै सम्पत्ति कुनै किसिमले भोगचलन गरे/नगरेको	नगरेको
नियमनकारी निकायले इजाजतपत्र जारी गर्दा तोकेको शर्तहरूको पालना भए/नभएको	भएको
नियमनकारी निकायले संस्थाको नियमन निरीक्षण वा सुपरिवेक्षण गर्दा संस्थालाई दिईएको निर्देशन पालना भए/नभएको	भएको
संस्था वा सञ्चालक विरूद्ध अदालतमा कुनै मुद्दा चिलरहेको भए सो को विवरण	आर्थिक वर्ष २०७७/७८ आविधमा कर्जा असूलीको सर्न्दभमा चल्ने लगायतका नियमित प्रकृतिको मुद्दा बाहेक अन्य मुद्दा नचलेको।

अनुपालन अधिकृतको नाम : लक्ष्मण नेपाल

पद : प्रबन्धक

मिति : २०७८/१२/०१

संस्थाको छाप :

प्रतिवेदन सञ्चालक समितिबाट स्वीकृत मिति : २०७५/१२/०१



# **GARIMA BIKAS BANK LIMITED**

**Financial Statements** 



# G&G Associates

#### Chartered Accountants

New Plaza, Putalisadak, P.O. Box 4204, Kathmandu-29, Nepal

T: \*977-01-4434985 E: info@gandg.com.np PAN No.: 301216742

ii. Information Technology

The preparation of financial statement is highly dependent on various reports generated by Core Banking System of bank. Adequate and appropriate IT controls are required to ensure that IT application processes the data as expected. Audit outcome is dependent on the extent of IT controls and systems, and accordingly the above areas are determined to be as key audit matter.

Our audit approach regarding Information Technology included:

- Testing the design, operation and effectiveness of IT control
- Understanding the data input and output system of CBS
- Review of output reports on sample basis and its validation with source

We considered the IT system and its control to be adequate.

#### Other Information

Management is responsible for the other information.

The other information comprises the financial or non-financial information included in the annual report, but does not include the financial statements and our auditor's report thereon. The annual report is expected to be made available for our review after the date of this auditor's report.

Our opinion on the financial statements does not cover the other information and we do not express any form of assurance conclusion thereon.

In connection with our audit of financial statements, our responsibility is to read the other information identified above when it becomes available and, in doing so, we will consider whether the other information is materially inconsistent with the financial statements or our knowledge obtained in the audit, or otherwise appears to be materially misstated.

When we read the annual report, if we conclude that there is a material misstatement therein, we are required to request management and those charged with governance to correct the material misstatement.

### Responsibilities of Management and Those Charged with Governance for the financial statements

Management is responsible for the preparation and fair presentation of financial statements in accordance with NFRSs, and for such internal control as the directors determine is necessary to enable the preparation of financial statements that are free from material misstatement, whether due to fraud or error.

In preparing the financial statements, management is responsible for assessing the company's ability to continue as a going concern, disclosing, as applicable, matters related to going concern and using the going concern basis of accounting unless management either intends to liquidate the company or to cease operations, or have no realistic alternative but to do so.

Board of Directors are responsible for overseeing the Company's financial reporting process.

#### Auditor's responsibilities for the audit of the financial statements

Our objectives are to obtain reasonable assurance about whether the financial statements as a whole are free from material misstatement, whether due to fraud or error, and to issue an auditor's report that includes our opinion. Reasonable assurance is a high level of assurance, but is not a guarantee that an audit conducted in accordance with NSAs will always detect a material misstatement when it exists. Misstatements can arise from fraud or error and are considered material if, individually or in the aggregate, they could reasonably be expected to influence the economic decisions of users taken on the basis of these financial statements.

As part of an audit in accordance with NSAs, we exercise professional judgment and maintain professional skepticism throughout the audit. We also:

i) Identify and assess the risks of material misstatement of the financial statements, whether due to fraud or error, design and perform audit procedures responsive to those risks, and obtain audit evidence that is sufficient and appropriate to provide a basis for our opinion. The risk of not detecting a material misstatement resulting from fraud is higher than for one resulting from error, as fraud may involve collusion, forgery, intentional omissions, misrepresentations, or the override of internal control.



# G & G Associates

Chartered Accountants

New Plaza, Putalisadak, P.O. Box 4204, Kathmandu-29, Nepal T:+977-01-4434985 E:info@gandg.com.np

PAN No.: 301214742

## INDEPENDENT AUDITOR'S REPORT TO THE SHAREHOLDERS OF GARIMA BIKAS BANK LTD.

#### Report on the Audit of the Financial Statements

#### Opinion

We have audited the financial statements of Garima Bikas Bank Ltd. (the 'Company'), which comprise the Statement of Financial Position as at Ashadh 31, 2078, Statement of Profit or Loss, Statement of Other Comprehensive Income, Statement of Changes in Equity, Statement of Cash Flows for the year then ended, and notes to the financial statements, including a summary of significant accounting policies.

In our opinion, the accompanying financial statements present fairly, in all material respects, the financial position of the company as at Ashadh 31, 2078 and its financial performance and its cash flows for the year then ended in accordance with Nepal Financial Reporting Standards (NFRSs).

#### Basis for opinion

We conducted our audit in accordance with Nepal Standards on Auditing (NSAs). Our responsibilities under those standards are further described in the Auditor's Responsibilities for the Audit of the Financial Statements section of our report. We are independent of the company in accordance with the ICAN's Handbook of Code of Ethics for Professional Accountants together with the ethical requirements that are relevant to our audit of the financial statements in Nepal, and we have fulfilled our other ethical responsibilities in accordance with these requirements. We believe that the audit evidence we have obtained is sufficient and appropriate to provide a basis for our opinion.

#### **Key Audit Matters**

Key audit matters are those matters that, in our professional judgement, were of most significance in our audit of the financial statements of the current period. These matters were addressed in the context of our audit of the financial statements as a whole, and in forming our audit opinion thereon, and we do not provide a separate opinion on these matters. Our assessed key audit matters and how we addressed them are outlined below:

#### **Key Audit Matters**

#### i. Impairment of Loans & Advances

Bank's policy regarding impairment of loans & advances has been described in Note 3.4 (f).

As per para 58 of NAS 39, the Bank has assessed at the end of reporting period whether there is any objective evidence that the financial assets or group of financial assets measured at amortized cost is impaired, and in case such evidence existed, it has applied para 63 to determine the amount of impairment loss.

However, as per carve out on para 58 of NAS 39, the Bank has assessed and measured impairment loss on loans and advances as the higher of amount derived as per norms prescribed by Nepal Rastra Bank for loan loss provision and amount derived as per para 63 of NAS 39.

Given the fact that the impairment of loans and advances under para 63 of NAS 39 require assessment of future cash flows and subsequent discounting to present value and impairment of loans and advances under NRB norms require assessment of various factors like overdue status along with other factors like utilization of loan, whereabouts of borrowers, etc. which has certain limitations regarding availability of accurate information, this is considered as key audit matters.

#### Auditor's Response

Our audit approach regarding impairment of loans and advances included:

- Examination of loans and advances on sample basis including recovery
- Testing the design, existence and operating effectiveness of internal controls on income recognition, loan classification and impairment
- Testing controls on credit appraisal process
- Assessment of control over mortgage and its calculation

We considered the process to be adequate.





# G&G Associates

#### Chartered Accountants

New Plaza, Putalisadak, P.O. Box 4204, Kathmandu-29, Nepal

T: +977-01-4434985 E: info@gandg.com.np PAN No.: 301216742

- ii) Obtain an understanding of internal control relevant to the audit in order to design audit procedures that are appropriate in the circumstances, but not for the purpose of expressing an opinion on the effectiveness of the Company's internal control.
- iii) Evaluate the appropriateness of accounting policies used and the reasonableness of accounting estimates and related disclosures made by management.
- iv) Conclude on the appropriateness of management's use of the going concern basis of accounting and, based on the audit evidence obtained, whether a material uncertainty exists related to events or conditions that may cast significant doubt on the Company's ability to continue as a going concern. If we conclude that a material uncertainty exists, we are required to draw attention in our auditor's report to the related disclosures in the financial statements or, if such disclosures are inadequate, to modify our opinion. Our conclusions are based on the audit evidence obtained up to the date of our auditor's report. However, future events or conditions may cause the Company to cease to continue as a going concern.
- v) Evaluate the overall presentation, structure and content of the financial statements, including the disclosures, and whether the financial statements represent the underlying transactions and events in a manner that achieves fair presentation.

We communicate with those charged with governance regarding, among other matters, the planned scope and timing of the audit and significant audit findings, including any significant deficiencies in internal control that we identify during our audit.

We also provide those charged with governance with a statement that we have complied with relevant ethical requirements regarding independence, and to communicate with them all relationships and other matters that may reasonably be thought to bear on our independence, and where applicable, related safeguards.

#### Report on Other Legal and Regulatory Requirements

On examination of the financial statements as aforesaid, we further report that:

- We have obtained all the information and explanations, which to the best of our knowledge and belief were necessary for the purpose for our audit.
- The accounts and records of the Bank has been maintained as required by law.
- Financial statements are in agreement with the books of account maintained by the Bank.
- Iv. The capital fund, risk bearing fund and the provision for possible impairment of asset of the Bank are adequate as per the Directives issued by Nepal Rastra Bank.
- v. In our opinion and to the best of our information and according to the explanation given to us, the Board of Directors, the representative or any employee of the Bank has not acted contrary to the provision of law relating to accounts nor caused direct loss or damage to the Bank deliberately or acted in a manner that would jeopardize the interest and security of the Bank.
- vi. The operations of the Bank were within its jurisdiction.
- vii. The Bank has not acted in a manner to jeopardize the interest and security of the depositors and investors.
- viii. The Bank has a centralized core accounting system. The details received from branches of the Bank, though are independently not audited, were adequate for the purpose of our audit, and
- We have not come across any fraudulence in the accounts, so far as it appeared from our examination of the book of accounts.

CA Bijaya Raj Ghimire

Partner

G & G Associates, Chartered Accountants

UDIN: 220106CA 000979pp M3

Place : Kathmandu Date : 2078/09/22



#### **Statement of Financial Position**

As on 31st Ashad 2078

Bank

Particulars	Notes	31 Ashad 2078	31 Ashad 2077
	Notes	3 i Asilau 2076	31 Asilau 20//
Assets	4.1	5 6 47 507 204	6 020 070 554
Cash and cash equivalent	4.1	5,647,587,394	6,930,070,554
Due from Nepal Rastra Bank	4.2	2,154,426,998	1,798,069,116
Placement with Bank and Financial Institutions	4.3	-	-
Derivative financial instruments	4.4	-	-
Other trading assets	4.5	-	-
Loan and Advances to B/FIs	4.6	1,974,547,491	282,149,603
Loans and advances to customers	4.7	51,687,370,843	34,861,896,434
Investment securities	4.8	10,473,161,475	5,749,373,568
Current Tax Assets	4.9	71,180,483	26,306,044
Investment in subsidiaries	4.10	-	-
Investment in Associates	4.11	4,549,047	3,525,489
Investment property	4.12	39,880,571	32,114,800
Property and equipment	4.13	415,037,915	391,237,359
Goodwill and Intangible Assets	4.14	7,984,058	7,340,899
Deferred tax assets	4.15	-	13,576,560
Other assets	4.16	471,830,668	197,987,446
Total Assets		72,947,556,943	50,293,647,873
Liabilities			
Due to Bank and Financial Institutions	4.17	2,309,707,201	2,755,650,877
Due to Nepal Rastra Bank	4.18	631,516,408	134,573,512
Derivative Financial instruments	4.19	-	
Deposit from customers	4.20	63,902,087,200	42,433,022,223
Borrowings	4.21	-	-
Current Tax Liabilities	4.9	_	
Provisions	4.22	_	
Deferred tax liabilities	4.15	65,522,962	
Other liabilities	4.23	690,650,845	623,798,936
Debt securities issued	4.24	-	023,770,730
Subordinated Liabilities	4.25	-	-
Total liabilities		67.599.484.614	45.947.045.548
Total Habilities		07,399,464,014	43,947,043,346
Equity Characterists	436	2 (75 042 504	2 222 622 422
Share Capital	4.26	3,675,912,501	3,238,689,428
Share Premium		97,068	97,068
Retained Earning	4.5=	624,267,904	470,305,365
Reserves	4.27	1,047,794,856	637,510,464
Total equity attributable to equity holders		5,348,072,329	4,346,602,325
Non-controlling interests		-	
Total equity		5,348,072,329	4,346,602,325
Total liabilities and equity		72,947,556,943	50,293,647,873
Contingent liabilities and commitment	4.28	2,149,774,150	1,767,053,461
Net assets value per share		145.49	134.21

Suman Kumar Malla Head-Account & Finance	<b>Madhav Prasad Upadhaya</b> Deputy Chief Executive Officer	Govinda Prasad Dhakal Chief Executive Officer	Shyam Prasad Basyal Chairman	CA Bijaya Raj Ghimire G & G Associates Chartered Accountants
<b>Dr. Ananda Pd. Shrestha</b> Director	Bimal Pandey Director	Sanjiv Dhakal Director	<b>Deependra Shrestha</b> Director	Saraswoti Pathak Director

Date: 2078/09/14 Place: Kathmandu



#### **Statement of Profit or Loss**

For the year ended 31 Ashad 2078

	Bank			
Particulars	Notes	2077-78	2076-7	
Interest Income	4.29	5,471,105,719	4,734,067,33	
Interest Expense	4.30	(3,488,230,166)	(3,111,740,40	
Net interest income		1,982,875,553	1,622,326,93	
Fees and Commission Income	4.31	408,298,196	294,052,20	
Fees and Commission Expense	4.32	30,263,560	9,701,71	
Net fee and Commission income		378,034,636	284,350,49	
Net interest fee and commission income		2,360,910,189	1,906,677,42	
Net Trading Income	4.33	44,205	(788,95	
Other Operating Income	4.34	286,387,648	11,023,72	
Total operating income		2,647,342,042	1,916,912,19	
Impairment charge/(reversal) for loans and other losses	4.35	406,681,786	235,642,19	
Net Operating income		2,240,660,256	1,681,270,00	
Operating expenses				
Personnel Expense	4.36	614,269,532	491,033,13	
Other Operating Expenses	4.37	350,253,812	296,556,51	
Depreciation and amortisation	4.38	88,902,711	80,929,36	
Operating Profit		1,187,234,201	812,750,97	
Non operating income	4.39	9,755,695	8,232,28	
Non operating expense	4.40	-		
Profit before share of results of Associates & Joint Ventures		1,196,989,896	820,983,26	
Share of Results of Associates & Joint Venture		1,023,558	732,72	
Profit before income tax		1,198,013,454	821,715,99	
Income tax expense	4.41	361,695,550	244,460,22	
Current tax Expenses		363,237,675	237,181,87	
Deferred tax Expense/(Income)		(1,542,124)	7,278,34	
Profit for the period		836,317,904	577,255,76	
Profit attributable to:				
Equity holders of the bank		836,317,904	577,255,76	
Non-controlling interest		-		
Profit for the period		836,317,904	577,255,76	
Earning Per Share				
Basic Earning Per Share		22.75	17.8	
Diluted Earning Per Share		22.75	17.8	
	da Prasad Dh Executive Offi		<b>CA Bijaya Raj Ghimire</b> G & G Associates	

Dr. Ananda Pd. Shrestha
Director

Date: 2078/09/14 Place: Kathmandu



#### **Statement of Other Comprehensive Income**

For the year ended 31 Ashad 2078

Particulars	Bank		
rai ticulai s	Notes	2077-78	2076-7
Profit for the period		836,317,904	577,255,76
Other comprehensive income, net of income tax			
a) Items that will not be reclassified to profit or loss			
<ul> <li>Gains/(losses) from investment in equity instruments measured at fair value</li> </ul>		262,214,304	11,651,77
Remeasurement of gain/loss on sale of shares		-	2,169,98
Gains/(losses) on revaluation			
Acturial gain/(losses) on defined benefit plans		6,591,183	(10,201,004
Income tax relating to above items		(80,641,646)	(1,086,225
Net other comprehensive income that will not be reclassified to profit or loss		188,163,841	2,534,52
b) Items that are or may be reclassified to profit or loss			
Gains/(losses) on cash flow hedge			
• Exchange gains/(losses)(arising from translating financial assets of foreign operation)			
Income tax relating to above items			
Reclassify to profit or loss			
Net other comprehensive income that are or may be reclassified to profit or loss		-	
c) Share of other comprehensive income of associate accounted as per equity method			
Other comprehensive income for the period, net of Income Tax		188,163,841	2,534,52
Total comprehensive income for the period		1,024,481,745	579,790,29
Total comprehensive income attributable to:		-	
Equity holders of the Bank		1,024,481,745	579,790,29
Non-controlling interest		-	
Total Comprehensive income for the period		1,024,481,745	579,790,29

Sanjiv Dhakal

Director

Date: 2078/09/14 Place: Kathmandu

Dr. Ananda Pd. Shrestha

Director

**Bimal Pandey** 

Director

Saraswoti Pathak

Director

Deependra Shrestha

Director



#### **Statement of Cash Flows**

As on 31 Ashad 2078

2077-78 6,336,103 8,053,891 2,574,290 - 054,362) 263,560) 094,289) 641,313) 910,760 285,572) 357,883) - 397,889) 386,578) 843,222) 543,742 943,677)	2076-7  4,562,011,31 302,284,49 6,891,45  (3,260,142,220 (9,701,714 (515,203,606 (150,164,332 935,975,32  (6,722,437,660 (578,398,021
0,053,891 0,574,290 	302,284,49 6,891,45 (3,260,142,220 (9,701,714 (515,203,670 (150,164,332 <b>935,975,32</b> (6,722,437,660
0,053,891 0,574,290 	302,284,49 6,891,45 (3,260,142,220 (9,701,714 (515,203,670 (150,164,332 <b>935,975,32</b> (6,722,437,660
054,362) -054,362) 263,560) 094,289) 641,313) 910,760 985,572) 357,883) - - 397,889) 386,578) 843,222)	6,891,45 (3,260,142,220 (9,701,714 (515,203,670 (150,164,332 <b>935,975,32</b> (6,722,437,660
- 054,362) 263,560) 094,289) 641,313) <b>910,760</b> <b>985,572</b> ) 357,883) - 397,889) 386,578) 843,222)	(3,260,142,220 (9,701,714 (515,203,670 (150,164,332 <b>935,975,32</b>
263,560) 094,289) 641,313) 910,760 285,572) 3357,883) - 397,889) 386,578) 843,222)	(9,701,714 (515,203,670 (150,164,332 <b>935,975,32</b> (6,722,437,660
263,560) 094,289) 641,313) 910,760 285,572) 3357,883) - 397,889) 386,578) 843,222)	(9,701,714 (515,203,670 (150,164,332 <b>935,975,32</b> (6,722,437,660
094,289) 641,313) 910,760 985,572) 357,883) - 397,889) 386,578) 843,222)	(515,203,670 (150,164,332 <b>935,975,32</b> (6,722,437,660
641,313) 910,760 985,572) 357,883) - 397,889) 386,578) 843,222) 543,742	(150,164,332 <b>935,975,32</b> (6,722,437,660
910,760 985,572) 357,883) - 397,889) 386,578) 843,222) 543,742	935,975,32
985,572) 357,883) - - 397,889) 386,578) 843,222) 543,742	(6,722,437,660
357,883) - - 397,889) 386,578) 843,222) 543,742	
357,883) - - 397,889) 386,578) 843,222) 543,742	
397,889) 386,578) 843,222)	
386,578) 843,222) <b>543,742</b>	
386,578) 843,222) <b>543,742</b>	
386,578) 843,222) <b>543,742</b>	(54,449,603
<b>543,742</b>	(6,714,490,420
543,742	624,900,38
	02 1,500,50
943,677)	11,004,430,62
-,,	(616,032,334
5,942,896	(365,426,488
,064,977	12,670,512,96
-	
520,455)	(684,623,519
468,930	5,217,968,29
112,113)	(287,183,360
<b>356,817</b>	4,930,784,93
330,817	4,930,764,93
573,604)	(4,346,842,220
3,449,829	5,480,50
703,267)	(112,478,716
,344,186	(230,504
643,159)	241,26
765,771)	
391,785)	(4,453,829,670
-	
_	
,223,073	450,321,43
234,814)	(450,321,431
234,614)	(430,321,43
-	
-	
011,741)	
3/6 709)	476,955,26
	6,452,851,99
03,348	263,29
587,394	6,930,070,55
5	546,708) 0,070,554 63,548

Suman Kumar Malla Head-Account & Finance	<b>Madhav Prasad Upadhaya</b> Deputy Chief Executive Officer	Govinda Prasad Dhakal Chief Executive Officer	<b>Shyam Prasad Basyal</b> Chairman	CA Bijaya Raj Ghimire G & G Associates Chartered Accountants
Dr. Ananda Pd. Shrestha Director	Bimal Pandey Director	Sanjiv Dhakal Director	Deependra Shrestha Director	Saraswoti Pathak Director

Date: 2078/09/14 Place: Kathmandu



# Garima Bikas Bank Limited Statement of Changes in Equity For the year ended 31 Ashad 2078

# Attributable to Equity-Holders of the Bank

							Ba	Bank				
Particulars	Share Capital	Share Premi-	General	Exchange Equalisation	Regulatory	Fair Value	Revaluation	Retained	Other .	Total	Non- Controlling	Total Equity
		mn	Reserve	Reserve	Keserve	Reserve	Keserve	Earning	Keserve		Interest	
												-
Adjustment/Restatement										1		
Adjustment/Restated Balance as at Shrawan 01, 2076	2,788,367,997	890'26	463,984,898	-	66,405,797	(12,353,042)	1	484,366,067	(355,627)	3,790,513,158		3,790,513,158
Comprehensive Income for the year											1	
Profit for the year								577,255,769		577,255,769		577,255,769
Other Comprehensive Income, Net of Tax	1	•	1	1	1	9,675,228	1	1	(7,140,703)	2,534,525		2,534,525
Gains/(losses) from investment in equity instruments						0 156 340				0156 240		0 156 240
measured at fair value						6,130,240				8,130,240		6,136,240
Remeasurement of gain/loss on sale of shares						1,518,988				1,518,988		1,518,988
Gains/(losses) on revaluation										1		
Acturial gain/(losses) on defined benefit plans									(7,140,703)	(7,140,703)		
Gains/(losses) on cash flow hedge										1		1
Exchange gains/(losses)(arising from translating										'		
financial assets of foreign operation)												
Total Comprehensive Income for the year	1	-	1	-	1	9,675,228	1	577,255,769	(7,140,703)	579,790,294		579,790,294
Transfer to Reserves during the year		1	115,451,154		6,334,603	419,368	1	(122,205,124)	1	1		1
Transfer Deferred Tax Reserve to Retained Earnings during the year										1		•
Creation of CSR Fund								(5,772,558)	5,772,558	1		1
Creation of Training Fund										1		1
Creation of Foreign exchange fluctuation fund				263,064				(263,064)	1	1		
Utilization of CSR Fund								009'690'6	(009'690'6)	1		
Utilization of Staff Training Fund								358,245	(358,245)	1		1
Transfer to Deferred Tax Asset Reserve										1		1
Transfer to Investment Adjustment Reserve										1		
Transfer from Reserves during the year										1		
Transactions with Owners, directly recognized in Equity						'				1		
Amount transferred from premium to share capital										1		
Share Issued										1		
Share Based Payments										-		1
Share Issued Expenses										1		1
Share Issued Expenses-Tax Impact										-		ı
Dividend to Equity-Holders								1		1		1
Bonus Shares Issued								1		1		1
Cash Dividend Paid	450,321,431							(450,321,431)		1		1
Gain on Disposal of Share Classified into OCI (Net)						(1,518,988)		1,518,988				
Other Other								(23,701,128)		(23,701,128)		(23,701,128)
Total Contributions by and Distributions										1		1
Balance at Asar 31, 2077	3,238,689,428	890'26	579,436,052	263,064	72,740,400	(3,777,435)	•	470,305,365	(11,151,618)	4,346,602,325	•	4,346,602,325



							Ď	bank				
Particulars	Share Capital	Share Premi- um	General Reserve	Exchange Equalisation Reserve	Regulatory Reserve	Fair Value Reserve	Revaluation Reserve	Retained Earning	Other Reserve	Total	Non- Controlling Interest	Total Equity
Adjustment/Restatement										-		1
Adjustment/Restated Balance as at Shrawan 01, 2077	3,238,689,428	890'26	579,436,052	263,064	72,740,400	(3,777,435)	-	470,305,365	(11,151,618)	4,346,602,325	-	4,346,602,325
Comprehensive Income for the year										1		
Profit for the year								836,317,904		836,317,904		836,317,904
Other Comprehensive Income, Net of Tax	1	'	1	1	1	183,550,013	1	1	4,613,828	188,163,841		188,163,841
Gains/(losses) from investment in equity instruments measured at fair value						183,550,013		1		183,550,013		183,550,013
Remeasurement of gain/loss on sale of shares												
Gains/(losses) on revaluation												
Acturial gain/(losses) on defined benefit plans									4,613,828	4,613,828		4,613,828
Gains/(losses) on cash flow hedge												
Exchange gains/(losses) (arising from translating financial assets of foreign operation)										,		1
Total Comprehensive Income for the year	1	'	1	1	1	183,550,013	1	836,317,904	4,613,828	1,024,481,745		1,024,481,745
Transfer to Reserves during the year		1	167,263,581	4,836	48,275,871	1,895,595		(217,439,882)	'	1		1
Transfer Deferred Tax Reserve to Retained Earnings during the year								. 1		1		1
Creation of CSR Fund								(8,363,179)	8,363,179	'		1
Creation of Training Fund								-	-	•		-
Utilization of Training Fund									-	1		1
Utilization of CSR Fund								3,766,510	(3,766,510)	•		-
Utilization of Staff Training Fund										'		
Transfer to Deferred Tax Asset Reserve								1		'		
Transfer to Investment Adjustment Reserve								(84,000)	84,000	'		1
Transfer from Reserves during the year					-	-		-		•		-
Transactions with Owners, directly recognized in Equity										1		1
Amount transferred from premium to share capital	-	-								1		1
Share Issued										1		1
Share Based Payments										1		1
Share Issued Expenses								-		1		1
Share Issued Expenses-Tax Impact								'		1		1
Dividend to Equity-Holders								1		1		1
Bonus Shares Issued	437,223,073							(437,223,073)		-		-
Cash Dividend Paid								(23,011,741)		(23,011,741)		(23,011,741)
Other										1		1
Total Contributions by and Distributions										1		'
Balance at Ashad 31, 2078	3.675.912.501	97,068	746,699,633	267,899	121.016.271	181,668,173	•	624,267,904	(1,857,120)	5.348.072.329	_	5 348 072 329

Dr. Ananda Fd. Snressma Director	
Date: 2078/09/14	
Place: Kathmandu	

**Bimal Pandey**Director

CA Bijaya Raj Ghimire

**Shyam Prasad Basyal** 

**Govinda Prasad Dhakal** Chief Executive Officer

Madhav Prasad Upadhaya Deputy Chief Executive Officer

Suman Kumar Malla Head-Account & Finance

Chairman

G & G Associates Chartered Accountants

Saraswoti Pathak Director

Deependra Shrestha Director

Sanjiv Dhakal Director



#### **Statement of Distributable Profit or Loss**

As on 31 Ashad 2078 (As per NRB Regulation)

#### Bank

Particulars	Current Year	Previous Year
Retained Earning of previous year available for distribution	10,070,552	10,343,508
Net profit or (loss) as per statement of profit or loss	836,317,904	577,255,769
Appropriations:		
a. General reserve	(167,263,581)	(115,451,154)
b. Foreign exchange fluctuation fund	(4,836)	(263,064)
c. Capital redemption reserve	-	-
d. Corporate social responsibility fund	(8,363,179)	(5,772,558)
e. Employees' training fund	-	-
f. Other	-	-
Investment Adjustment Reserve	(84,000)	-
Corporate social responsibility fund utilization	3,766,510	9,069,600
Employees' training fund utilization	-	358,245
Share of profit of Asscociate company	(1,895,595)	(419,368)
Gain on Disposal of Share Classified into OCI	-	1,518,988
Profit or (loss) before regulatory adjustment	672,543,775	476,639,968
Regulatory adjustment:		
a. Interest receivable (-)/previous accrued interest received (+)	(65,351,258)	(21,075,503)
b. Short loan loss provision in accounts (-)/reversal (+)	-	-
c. Short provision for possible losses on investment (-)/reversal (+)	3,777,435	14,168,026
d. Short loan loss provision on Non Banking Assets (-)/reversal (+)	(4,892,435)	-
e. Deferred tax assets recognised (-)/ reversal (+)	13,576,560	7,713,577
f. Goodwill recognised (-)/impairment of Goodwill (+)		
g. Bargain purchase gain recognised (-)/resersal (+)		
h. Acturial loss recognised (-)/reversal (+)	4,613,828	(7,140,703)
i. Other (+/-)		
Distributable profit or (loss)	624,267,904	470,305,365

Suman Kumar Malla Head-Account & Finance	Madhav Prasad Upadhaya Deputy Chief Executive Officer	Govinda Prasad Dhakal Chief Executive Officer	Shyam Prasad Basyal Chairman	CA Bijaya Raj Ghimire G & G Associates Chartered Accountants
<b>Dr. Ananda Pd. Shrestha</b> Director	Bimal Pandey Director	Sanjiv Dhakal Director	<b>Deependra Shrestha</b> Director	Saraswoti Pathak Director

Date: 2078/09/14 Place: Kathmandu



#### **Significant Accounting Policies**

#### Reporting Entity

Garima Bikas Bank Limited (referred to as "the Bank" hereinafter) is a National level Development bank domiciled in Nepal, registered as a Public Limited Company under Companies Act 2063 & Banking and Financial Institution Act, 2073. The bank has been formed after the merger of erstwhile bank Garima Bikas Bank limited, Nilgiri Bikas Bank Limited & Subhechha Bikas Bank limited after approval from Nepal Rastra Bank. The bank has recently acquired Sahara Bikas Bank Limited. The registered address of the Bank is located at Lazimpat, Kathmandu Nepal. Garima Bank Limited is listed on Nepal Stock Exchange and is trading under the code "GBBL".

#### 2. Basis of Preparation

The financial statements of the Bank have been prepared on accrual basis of accounting in accordance with Nepal Financial Reporting Standards (NFRS) as published by the Accounting Standards Board (ASB) Nepal and pronounced by The Institute of Chartered Accountants of Nepal (ICAN) and in the format issued by Nepal Rastra Bank in Directive No. 4 of NRB Directives. The financial statements comprise the Statement of Financial Position, Statement of Profit or Loss and Statement of Other Comprehensive Income shown in a single statement, the Statement of Changes in Equity, the Statement of Cash Flows and the Notes to the Accounts.

#### 2.1 Statement of Compliance

The financial statements have been prepared on going concern basis and under historical cost conventions except where the standards require otherwise. The financial statements of the Group have been prepared in accordance with Nepal Financial Reporting Standards (NFRS) developed by the Accounting Standards Board, Nepal (ASB, Nepal) and pronounced for application by the Institute of Chartered Accountants of Nepal (ICAN).

The financial statements comprise of Statement of Financial Position, Statement of Profit or Loss and Statement of Other Comprehensive Income, Statement in Changes in Equity, Statement of Cashflows and Notes to the Accounts on the format prescribed by NRB Directive No. 4.

#### 2.2 Functional & Presentation Currency

The financial statements are presented in Nepalese Rupees (NPR) which is the Bank's functional currency. All financial information presented in NPR has been rounded to the nearest rupee except where indicated otherwise.

#### 2.3 Reporting Period & Approval of financial Statements

#### **Reporting Period**

The bank follows the Nepalese financial year based on Nepali calender starting from 1st Shrawan 2077 and ending on 31st Ashad 2078.(16th July 2020 to 15th July 2021).

#### **Approval of Financial Statements**

The accompanied financial statements have been approved and authorized for issue by the Board of Directors in its meeting held on 22nd of Poush 2078 have been recommended for approval by shareholders in the Annual General Meeting.

#### 2.4 Use of Estimates, Assumptions & Judgements

The Bank, under NFRS, is required to apply accounting policies to most appropriately suit its circumstances and operating environment. Further, the Bank is required to make judgments in respect of items where the choice of specific policy, accounting estimate or assumption to be followed could materially affect the financial statements. This may later be determined that a different choice could have been more appropriate.

The NFRS requires the Bank to make estimates and assumptions that will affect the assets, liabilities, disclosure of contingent assets and liabilities, and profit or loss as reported in the financial statements. The Bank applies estimates in preparing and presenting the financial statements and such estimates and underlying assumptions are reviewed periodically. The revision to accounting estimates are recognised in the period in which the estimates are revised and are applied prospectively.



#### 2.5 Going Concern

The financial statements are prepared on a going concern basis, as the Board of the Bank is satisfied that the Bank has the resources to continue in business for the foreseeable future. In making this assessment, the Board of Directors have considered a wide range of information relating to present and future conditions, including future projections of profitability, cash flows and capital resources.

#### 2.6 Changes in Accounting Policies

There are different accounting principles adopted by management and these policies are consistently applied to all years presented except or changes in accounting policies that has been disclosed separately. The Bank, under NFRS, is required to apply accounting policies to most appropriately suit its circumstances and operating environment. Further, the Bank is required to make judgments in respect of items where the choice of specific policy, accounting estimate or assumption to be followed could materially affect the financial statements. This may later be determined that a different choice could have been more appropriate. The accounting policies have been included in the relevant notes for each item of the financial statements and the effect and nature of the changes, if any, have been disclosed.

#### 2.7 Reporting Pronouncements

The Bank has, for the preparation of financial statements, adopted the NFRS pronounced by ASB as effective on September 13, 2013. The NFRS conform, in all material respect, to International Financial Reporting Standards (IFRS) as issued by the International Accounting Standards Board (IASB).

However, the Institute of Chartered Accountants of Nepal (ICAN) has resolved that Carve-outs in NFRS with Alternative Treatment and effective period shall be provided to the Banks and Financial Institutions regulated by NRB on the specific recommendation of Accounting Standard Board (ASB).

#### 2.8 New Standards in Issue but not yet effective

A number of new standards and amendments to the existing standards and interpretations have been issued by IASB after the pronouncements of NFRS with varying effective dates. Those become applicable when ASB Nepal incorporates them within NFRS.

#### 2.9 New Standards & Interpretations Not Adapted

In preparing financial statement, Standards and pronouncement issued by Accounting Standard Board Nepal has been adopted. Management has used its assumptions and understandings for preparation of financial statements under compliance with NFRS, however, certain interpretations might vary regarding the recognition, measurement, and other related provisions where the standards are not specific and not clear.

#### 2.10 Discounting

Discounting has been applied where assets and liabilities are non-current and the impact of the discounting is material.

#### 2.11 Limitation of NFRS Implementation

If the information is not available and the cost to develop would exceed the benefit derived, such exception to NFRS implementation has been noted and disclosed in respective section.

#### 3. Significant Accounting Policies

#### 3.1 Basis of Measurement

The financial statements have been prepared on a historical cost basis, except for available –for-sale investments, assets held for sale and discontinued operations, other financial assets and liabilities held for trading and financial assets and liabilities designated at fair value through profit or loss (FVTPL), all of which have been measured at fair value.

The financial statements have been prepared on a going concern basis where the accounting policies and judgements as required by the standards are consistently used and in case of deviations disclosed specifically.

#### 3.2 Basis of Consolidation

The Bank does not have control over any other entity for consolidation of Financial Statements.



#### 3.3 Cash & Cash Equivalent

The fair value of cash is the carrying amount. Cash and cash equivalent represent the amount of cash in hand, balances with other bank and financial institutions, money at short notice and highly liquid financial assets with original maturities of three months or less from the acquisition date that are subject to an insignificant risk of changes in their value and used by the Bank in the management of short-term commitment.

#### 3.4 Financial Assets & Financial Liabilities

#### a. Recognition

Financial assets and liabilities, with the exception of loans and advances to customers and balances due to customers, are initially recognised on the trade date i.e. the date that the Bank becomes a party to the contractual provisions of the instrument. Investments in equity instruments, bonds, debenture, Government securities, NRB bond or deposit auction, reverse repos, outright purchase are recognized on trade date at which the Bank commits to purchase/acquire the financial assets. Regular way purchase and sale of financial assets are recognized on trade date at which the Bank commits to purchase or sell the asset.

#### b. Classification

#### 1) Financial assets

The Bank classifies the financial assets as subsequently measured at amortized cost or fair value on the basis of the Bank's business model for managing the financial assets and the contractual cash flow characteristics of the financial assets.

The two classes of financial assets are as follows;

i. Financial assets measured at amortized cost

The Bank classifies a financial asset measured at amortized cost if both of the following conditions are met:

- The asset is held within a business model whose objective is to hold assets in order to collect contractual cash flows and
- The contractual terms of the financial asset give rise on specified dates to cash flows that are solely payments of principal and interest on the principal amount outstanding.
- ii. Financial asset measured at fair value

Financial assets other than those measured at amortized cost are measured at fair value. Financial assets measured at fair value are further classified into two categories as below:

#### Financial assets at fair value through profit or loss.

Financial assets are classified as fair value through profit or loss (FVTPL) if they are held for trading or are designated at fair value through profit or loss. Upon initial recognition, transaction cost is directly attributable to the acquisition are recognized in profit or loss as incurred. Such assets are subsequently measured at fair value and changes in fair value are recognized in Statement of Profit or Loss.

#### Financial assets at fair value through other comprehensive income

Investment in an equity instrument that is not held for trading and at the initial recognition, the Bank makes an irrevocable election that the subsequent changes in fair value of the instrument is to be recognized in other comprehensive income are classified as financial assets at fair value though other comprehensive income. Such assets are subsequently measured at fair value and changes in fair value are recognized in other comprehensive income.

#### 2) Financial Liabilities

The Bank classifies its financial liabilities, other than financial guarantees and loan commitments, as follows;

#### Financial Liabilities at Fair Value through Profit or Loss

Financial liabilities are classified as fair value through profit or loss if they are held for trading or are designated at fair value through profit or loss. Upon initial recognition, transaction costs are directly attributable to the acquisition are recognized in Statement of Profit or Loss as incurred. Subsequent changes in fair value is recognized at profit or loss



#### Financial Liabilities measured at amortised cost

All financial liabilities other than measured at fair value though profit or loss are classified as subsequently measured at amortized cost using effective interest rate method.

#### c. Measurement

#### i. Initial Measurement

All financial instruments are initially recognised at fair value plus transaction cost except in the case of financial assets and financial liabilities recorded at fair value through profit or loss.

#### ii. Subsequent measurement

Financial assets and liabilities designated at fair value through profit or loss are subsequently carried at fair value, with gains and losses arising from changes in fair value taken directly to the statement of profit or loss. Interest and dividend income or expense is recorded in revenue according to the terms of the contract, or when the right to payment has been established.

Available-for-sale financial assets are subsequently carried at fair value, with gains and losses arising from changes in fair value taken to Other Comprehensive Income. The Bank makes irrevocable election to route fair value changes through Other Comprehensive Income. Gain/Loss on equity instruments classified as fair value through other comprehensive income is charged directly to equity and impact of re-measurement is shown in OCI.

Loans and receivables and held-to-maturity financial assets are subsequently measured at amortised cost. Within this category loans and advances to the customers have been recognised at amortised cost using the method that very closely approximates effective interest rate method. The losses arising from impairment of such investments are recognised in the income statement within credit loss expense. If the Bank were to sell or reclassify more than an insignificant amount of held-to-maturity investments before maturity (other than in certain specific circumstances), the entire category would be tainted and would have to be reclassified as available-for-sale.

Financial liabilities are subsequently measured at amortised cost, with any difference between proceeds net of directly attributable transaction costs and the redemption value recognised in the statement of profit or loss over the period of the borrowings using the effective interest method.

#### iii. Derecognition

Financial assets are derecognised when the rights to receive cash flows from the assets have expired or where the Bank has transferred substantially all risks and rewards of ownership. If substantially all the risks and rewards have been neither retained nor transferred and the Bank has retained control, the assets continue to be recognised to the extent of the Bank's continuing involvement.

Financial liabilities are derecognised when the obligation under the liability is discharged, cancelled or expires. Where an existing financial liability is replaced by another from the same lender on substantially different terms, or the terms of an existing liability are substantially modified, such an exchange or modification is treated as a derecognition of the original liability and the recognition of a new liability. The difference between the carrying value of the original financial liability and the consideration paid is recognised in profit or loss.

#### d. Determination of Fair value

Assets and liabilities carried at fair value or for which fair values are disclosed have been classified into three levels according to the observability of the significant inputs used to determine the fair values. Changes in the observability of significant valuation inputs during the reporting period may result in a transfer of assets and liabilities within the fair value hierarchy. The Bank recognises transfers between levels of the fair value hierarchy when there is a significant change in either its principal market or the level of observability of the inputs to the valuation techniques as at the end of the reporting period.

**Level 1** fair value measurements are those derived from unadjusted quoted prices in active markets for identical assets or liabilities.

**Level 2** valuations are those with quoted prices for similar instruments in active markets or quoted prices for identical or similar instruments in inactive markets and financial instruments valued using models where all significant inputs are observable.

**Level 3** portfolios are those where at least one input, which could have a significant effect on the instrument's valuation, is not based on observable market data.



#### e. Impairment of Loans & Advances

The Bank reviews its individually significant loans and advances at each reporting date to assess whether an impairment loss should be provided in the Statement of Profit or Loss. The Management's judgement is extensively used in the estimation of the amount and timing of future cash flows when determining the impairment loss. These estimates are based on assumptions about a number of factors and hence actual results may differ, resulting in future changes to the provisions made.

The individual impairment provision applies to financial assets evaluated individually for impairment and is based on Management's best estimate of the present value of the future cash flows that are expected to be received. In estimating these cash flows, Management makes judgements about the number of factors including a borrower's financial situation and the net realisable value of any underlying collateral.

The Bank considers the following factors in assessing objective evidence of impairment:

- Whether the counterparty is in default of principal or interest payments.
- When a counterparty files for bankruptcy and this would avoid or delay discharge of its obligation.
- Where the Bank initiates legal recourse of recovery in respect of a credit obligation of the counterpart.
- Where the Bank consents to a restructuring of the obligation, resulting in a diminished financial obligation, demonstrated by a material forgiveness of debt or postponement of scheduled payments.
- Where there is observable data indicating that there is a measurable decrease in the estimated future cash flows of a group of financial assets, although the decrease cannot yet be identified with specific individual financial assets.

The bank has considered all loans and advances above NRs 15 million and non-performing as per NRB directive loan for individual assessment of impairment.

A collective impairment provision is established for:

- groups of homogeneous loans and advances and investment securities which are held-to-maturity, that are not considered individually significant; and
- groups of assets that are individually significant but that were not found to be individually impaired.

The collective impairment is carried using the statistical modelling such as historical trends of probability of defaults, timings of recoveries, and current economic and market conditions which may warrant for the loss being greater than the suggested by the historical trends.

For the purpose of collective assessment of impairment bank has categorized assets into following broad products as follows:

- ✓ Agriculture Loan
- √ Foreign Employment Loan
- ✓ Deprived Sector loan
- ✓ Business Loans
- ✓ Education loan
- ✓ Gold Silver Loan
- ✓ Hire Purchase Loan
- ✓ Housing Loan
- ✓ Loan Against FDR
- ✓ Personal Loan
- ✓ Real Estate Loan
- ✓ Service Loan
- ✓ Working Capital Loan
- ✓ Margin Lending.



#### Carve out adopted for assessment of impairment charge

The Bank has opted to apply carve out on impairment of loans and receivables. Accordingly, individual and collective impairment loss amount calculated as per NFRS is compared with the impairment provision required under NRB directive no. 2, higher of the amount derived from these measures is taken as impairment loss for loans and receivables.

#### f. Impairment of Financial Investments- Available for Sale

The Bank also records impairment charges on available-for-sale equity investments when there has been a significant or prolonged decline in the fair value below their cost along with the historical share price movements, duration and extent up to which the fair value of an investment is less than its cost.

#### g. Impairment of Non-financial Assets

The Bank assesses whether there are any indicators of impairment for an asset or a cash generating unit (CGU) at each Reporting date or more frequently, if events or changes in circumstances necessitate to do so. This requires the estimation of the 'Value in use' of such individual assets or the CGUs. Estimating 'Value in use' requires the Management to make an estimate of the expected future cash flows from the asset or the CGU and also to select a suitable discount rate in order to calculate the present value of the relevant cash flows. This valuation requires the Bank to make estimates about expected future cash flows and discount rates and hence, they are subject to uncertainty.

#### 3.5 Trading Assets

Trading assets are those assets that the bank acquires principally for the purpose of selling in the near term or holds as part of a portfolio that is managed together for short-term profit shall be presented under this account head. The other trading asset includes non-derivative financial assets. It includes Government bonds, NRB Bonds, Domestic Corporate bonds, Treasury bills, Equities etc held primarily for the trading purpose.

#### 3.6 Property & Equipment

All property and equipment are stated at cost less accumulated depreciation and impairment losses. Cost includes expenditure that is directly attributable to the acquisition of the assets.

Subsequent costs are included in the asset's carrying amount or are recognised as a separate asset, as appropriate, only when it is probable that future economic benefits associated with the item will flow to the Bank and the cost of the item can be measured reliably. All other repairs and maintenance are charged to the statement of profit or loss during the financial period in which they are incurred.

Freehold land is not depreciated although it is subject to impairment testing. Depreciation on other assets is calculated using the straight- line method to allocate their cost to their residual values over their estimated useful lives, as follows:

	Computer and Accessories	4 Years
>	Furniture and Fixtures	7 Years
>	Furniture (Metal)	10 Years
>	Machineries	9 Years
>	Office Equipment	5 Years
>	Other Assets	5 Years
>	Vehicles	5 Years
>	Lease-hold Properties	Leasehold period

The assets' residual values and useful lives are reviewed, and adjusted if appropriate, at each statement of financial position date. The value of the assets fully depreciated but continued to be in use is considered not material.

Assets with costs less than NPR 5,000 are charged off on purchase as revenue expenditure.

#### 3.6 Intangible Assets

#### **Acquired Intangible Assets**

Intangible assets are initially measured at fair value, which reflects market expectations of the probability that the future economic benefits embodied in the asset will flow to the Bank and are amortised on the basis of their expected useful lives.



#### **Computer software**

Acquired computer software licences are capitalised on the basis of the costs incurred to acquire and bring to use the specific software. Costs associated with the development of software are capitalised where it is probable that it will generate future economic benefits in excess of its cost. Computer software costs are amortised over the period of 5 years in Straight Line method (SLM). Costs associated with maintaining software are recognised as an expense as incurred.

At each reporting date, these assets are assessed for indicators of impairment. In the event that an asset's carrying amount is determined to be greater than its recoverable amount, the asset is written down immediately.

#### 3.7 Investment Property

Land or Land and Building other than those classified as property and equipment and non-current assets held for sale under relevant accounting standard are presented under this account head.

Further land which is rented and held for capital appreciation motive is classified as investment property. Non-Banking Assets which are not intended to be sold within a period of next one year is also classified as Investment Property.

#### 3.8 Assets held for sale and discontinued operation

Land or Land and Building other than those classified as property and equipment and investment property under relevant accounting standard are presented under this account head. The Non-Banking Assets acquired by the company is classified as assets held for sale only if there is intention to sale with identification of prospective buyer has been identified. The bank doesn't have any Land or building classified under Asset held for sale and Discontinued operation.

#### 3.9 Investment in Associates

Associates are those entities in which the Bank has significant influence, but not control, over the financial and operating policies. Investments in associate entities are accounted for using the equity method (equity-accounted investees) and are recognized initially at cost. Nepal Clearing House Ltd (NCHL) is the associate of the Bank from 8th Asadh, 2075. The Bank has less than 1% of total share in NCHL, however, the representation in Board of Directors indicates significant influence in that company.

#### 3.10 Income Taxes

#### **Current tax**

Current tax assets and liabilities for the current and prior years are measured at the amount expected to be recovered from, or paid to, the taxation authorities of Nepal. The tax rates and tax laws used to compute the amount are those that are enacted, or substantively enacted, by the reporting date in Nepal. The liabilities recognised for the purpose of current Income tax, including fees, penalties are included under this head.

#### 3.11 Deposits, Debt Securities Issued & Subordinate Liabilities

The deposits held by the bank on behalf of its customers are classified as financial liabilities and measured at amortised cost under effective interest method. The bank does not have any debt securities issued and subordinated liabilities.

#### 3.12 Provisions

Provisions are recognised in respect of present obligations arising from past events where it is probable that outflow of resources will be required to settle the obligations and they can be reliably estimated.

#### 3.13 Revenue Recognition

Revenue is recognised to the extent that it is probable that the economic benefits will flow to the Bank and the revenue can be reliably measured. The following specific recognition criteria must also be met before revenue is recognised.

#### **Interest Income**

Interest Income include interest income on loan and advance, investment securities except on those investment securities measure at fair value through profit or loss, cash and cash equivalent, due from Nepal Rastra Bank, due from BFIs, loan and advances to staff etc.



Interest income on loans and advances is recognized on amortised principal which is nearer to the effective interest method suggested by NFRS. The adoption of effective interest method is not possible due to constraints of time, effort and cost in short term compared to the benefits it provides. Benefit of cave out has been applied to this effect. Interest of loans and advances which are significantly impaired are not recognized.

Interest income on government bond, treasury bills and bank balances are recognized under effective interest method.

#### Fees and commissions

Fees and commissions are generally recognised on an accrual basis when the service has been provided or significant act performed. Service Fee Income/Expenses are recognized on accrual basis unless it is impracticable to recognize as allowed through carve-out on NFRS.

#### **Dividend Income**

Dividend income is recognised when the Bank's right to receive the payment is established, which is generally when the shareholders approve the dividend.

#### **Net Trading Income**

Net trading income includes all gains and losses from changes in fair value and the related interest income or expense and dividends, for financial assets and financial liabilities held for trading.

#### Net income from other financial instrument at fair value through Profit or Loss

Gains and losses arising from changes in the fair value of financial instruments designated at fair value through profit or loss are included in the statement of profit or loss in the period in which they arise. Contractual interest income and expense on financial instruments held at fair value through profit or loss is recognised within net interest income.

#### 3.14 Interest Expense

For all financial instruments measured at amortised cost, interest bearing financial assets classified as available-for-sale and financial instruments designated at FVTPL, interest expense is recorded using the EIR unless it is impracticable.

#### 3.15 Employee Benefits

#### **Retirement Benefits**

The Bank has schemes of retirement benefits namely Gratuity & Provident Fund.

#### Staff Ronus

Provision for bonus has been made at 10% of net profit.

#### 3.16 Leases

The determination of whether an arrangement is a lease, or contains a lease, is based on the substance of the arrangement and requires an assessment of whether the fulfilment of the arrangement is dependent on the use of a specific asset or assets or whether the arrangement conveys a right to use the asset.

#### √ Bank as a lessee

Leases that do not transfer to the Bank substantially all of the risks and benefits incidental to ownership of the leased items are operating leases. Operating lease payments are recognised as an expense in the income statement.

#### ✓ Bank as a lessor

Leases where the Bank does not transfer substantially all of the risk and benefits of ownership of the asset are classified as operating leases. Rental income is recorded as earned based on the contractual terms of the lease in other operating income.

#### 3.17 Foreign Currency Translation

Foreign currency transactions are translated into the NPR using the exchange rates prevailing at the dates of the transactions. Foreign exchange gains and losses resulting from the settlement of such transactions and from translation at year end exchange rates of monetary assets and liabilities denominated in foreign currencies are



recognised in the profit or loss, except when recognised in other comprehensive income. Non-monetary assets that are measured at fair value are translated using exchange rate at the date that fair value was determined.

#### 3.18 Share Capital & Reserves

#### **Share Capital**

Financial instruments issues are classified as equity when there is no contractual obligation to transfer cash, other financial assets or issue available number of own equity instruments. Incremental costs directly attributable to the issue of new shares are shown in equity as deduction net of taxes from the proceeds.

Dividends on ordinary shares classified as equity are recognised in equity in the period in which they are declared.

The share issue expenses which can be avoided for the issue was charged in the year of issue directly through equity and disclosed in statement of changes in equity. Tax impact is also disclosed.

#### Reserves

The reserves include regulatory and free reserves.

#### √ General Reserve

There is a regulatory requirement to set aside 20% of the net profit to the general reserve until the reserve is twice the paid of share capital. The reserve is the accumulation of setting aside profits over the years.

No Dividend (either cash dividend or bonus share) are distributed from the amount in General/ Statutory Reserve.

#### ✓ Assets Revaluation Reserve

Any Reserve created from revaluation of assets (such as Property & Equipment, Intangible Assets, Investment Property) shall be presented under this heading. Revaluation reserves often serve as a cushion against unexpected losses but may not be fully available to absorb unexpected losses due to the subsequent deterioration in market value and tax consequences of revaluation. The Bank has followed cost model therefore no assets revaluation reserve is created.

#### ✓ Capital Reserve

The capital reserve represents the amount of those reserves which are in nature of capital and which shall not be available for distribution of cash dividend. The amount from share forfeiture due to non-payment of remaining amount for the unpaid shares, capital grants received in cash or kind, capital reserve arising out of merger and acquisition etc are presented under this heading.

#### ✓ Special Reserve

Any special reserve that is created as per the specific requirement of NRB directive or special instruction of NRB are represented as special reserve. The amount allocated to this reserve by debiting retained earning account are presented under this heading.

#### ✓ Corporate Social Responsibility Fund

The fund created for the purpose of corporate social responsibility by allocating 1% of Net profit as per NRB Directive is presented under this account head.

#### ✓ Investment Adjustment Reserve

Directive No 8. Of Nepal Rastra Bank's Unified Directives requires, the bank has to create the investment reserve of an amount equivalent to the investment in equity shares if the shares remained unquoted for 3 years from the date of investment. Accordingly, the investment in following companies forms the part of investment adjustment reserves.

Particulars	Investment Date	Ashad End 2078
Adarsha Lagubitta Bittiya Sanstha Limited		84,000.00
Prabhu Capital Limited		1,500,000.00
Total Investment Adjustment Reserves		1,584,000.00



#### ✓ Regulatory Reserve

The amount that is allocated from profit or retained earnings of the Bank to this reserve as per the Directive of NRB for the purpose of implementation of NFRS and which shall not be regarded as free for distribution of dividend (cash as well as bonus shares) shall be presented under this account head. The amount allocated to this reserve shall include interest income recognized but not received in cash, difference of loan loss provision as per NRB directive and impairment on loan and advance as per NFRS (in case lower impairment is recognized under NFRS), amount equals to deferred tax assets, actual loss recognized in other comprehensive income, amount of goodwill recognized under NFRS etc.

#### √ Actuarial Gain/(Loss) Reserve

Actuarial Gain/ loss Reserve has been created to record the Actuarial gain or loss occurring due to change in actuarial assumption under NAS 19. The gain or loss has been disclosed under this reserve after presentation through Other Comprehensive Income.

#### √ Fair Value Reserve

Assets that are not classified as Fair Value through Profit and Loss, Held to maturity and Loans and Receivables are categorised as Available for Sale financial instruments. The Bank has under regulatory provisions a requirement to appropriate the upward movements in fair value under AFS reserve. The accounting of gain or loss in the fair value movement of AFS Financial Assets is done though other comprehensive income under NAS 39.

Particulars	Ashad end 2078
Opening Balance for fair value reserve	(3,777,434.55)
Appropriations during the year	185,445,607.34
Closing balance of fair value reserve	181,668,172.79

Fair Value Reserves Comprises of:

Particulars	Ashad end 2078
Fair value reserve created as a result of change in fair value instruments routed through OCI	183,550,012.50
Fair value reserve created as a result of application of equity method of accounting of associates	1,895,594.84
Closing Balance of Fair Value Reserves	185,445,607.34

#### ✓ Other reserve

Any reserve created with specific or non-specific purpose (except stated in above) are presented under thus by disclosing accounting heads.

#### 3.19 Earnings Per Share

The Bank measures earning per share on the basis of the earning attributable to the equity shareholders for the period. The number of shares is taken as the weighted average number of shares for the relevant period as required by NAS 33 - Earnings Per Share.

#### 3.20 Segmental Reporting

The Bank's segmental reporting is in accordance with NFRS 8 Operating Segments. Operating segments are reported in a manner consistent with the internal reporting provided to the bank's management, which is responsible for allocating resources and assessing performance of the operating segments. All transactions between business segments are conducted on an arm's length basis, with intra-segment revenue and costs being eliminated in Head Office. Income and expenses directly associated with each segment are included in determining business segment performance. The Bank has determined segments based on the geographical area by the management for decision making purpose.



#### **Notes to Financial Statement**

#### 4.1 Cash and Cash Equivalent

D	2	n	I
D	а	n	

Particulars	2077-78	2076-77
Cash in Hand	956,385,925	777,343,831
Balances with B/Fis	4,691,201,469	6,152,726,724
Money at call and short notice	-	-
Other	-	-
Total	5,647,587,394	6,930,070,554

The fair value of cash and cash equivalent is its carrying value. Cash at vault is adequately insured for physical and financial risks. The amount ofcash at vault is maintained on the basis of the liquidity and business requirements. Balance with BFIs includes balance maintained at various banks and financial institutions.

#### 4.2 Due from Nepal Rastra Bank

#### Bank

Particulars	2077-78	2076-77
Statutory balances with NRB	2,154,426,998	1,798,069,116
Securities purchased under resale agreement	-	-
Other deposit and receivable from NRB	-	-
Total	2,154,426,998	1,798,069,116

The fair value of balance with the Nepal Rastra Bank (NRB) is its carrying amount itself. Balance with the NRB is principally maintained as a part of the regulatory cash reserve ratio required by NRB.

#### 4.3 Placements with Bank and Financial Institutions

#### **Bank**

Particulars	2077-78	2076-77
Placement with domestic B/FIs	-	-
Placement with Foreign B/Fls	-	-
Less: Allowances for impairement	-	-
Total	-	-

#### 4.4 Derivative Financial Instruments

Particulars	2077-78	2076-77
Held for trading		
Interest rate swap		
Forward exchange contract		
Others		
Held for risk management		
Interest rate swap		
Forward exchange contract	-	-
Others		
Total	-	-



#### 4.5 Other Trading assets

#### Bank

Particulars	2077-78	2076-77
Treasury Bills	-	-
Government bond	-	-
NRB bonds	-	-
Domestic Corporate bonds	-	-
Equities	-	-
Other	-	-
Total	-	-
Pledged	-	-
Non- Pledged	-	-

#### 4.6 Loans and advances to B/FIs

#### Bank

Particulars	2077-78	2076-77
Loan to Microfinance Institutions	2,000,554,703	284,999,599
Other	-	-
Less: Allowances for Impairment	(26,007,211)	(2,849,996)
Total	1,974,547,491	282,149,603

The loans have been provided to Microfinance Institutions in the normal course of business and includes the accured interest receivable amounting NPR 117,485.

#### 4.6.1 Allowances for Impairment

Bank
------

Particulars	2077-78	2076-77
Balance as at Shrawan 1	2,849,996	2,300,000
Impairment loss for the year:		
Charge for the year	23,157,215	549,996
Recoveries/Reversal		
Amount written off		
Balance as at Ashad end	26,007,211	2,849,996

#### 4.7 Loans and advances to customers

#### Bank

Particulars	2077-78	2076-77
Loans and advances measured at amortized	52,634,573,558	35,425,574,578
Less: Impairment allowances		
Individual Impairment	(261,483,451)	(161,227,437)
Collective Impairment	(685,719,264)	(402,450,707)
Net amount	51,687,370,843	34,861,896,434
Loan and advances measured at FVTPL	-	-
Total	51,687,370,843	34,861,896,434

Above impairment is as per NRB directive no. 2 which is higher than total impairment as per NAS 39.



4.7.1 Analysis of loan and advances - By product

Bank

Particulars	2077-78	2076-77
Product		
Term Loans	16,816,887,491	12,267,742,730
Overdraft	14,333,541,679	8,340,278,981
Trust Receipt/Import Loans	-	8,454,182
Demand and other Working Capital Loans	693,720,497	206,560,264
Personal Residential Loans	8,107,046,451	4,076,338,143
Real Estate Loans	473,070,209	1,153,635,271
Margin Lending Loans	1,326,816,503	303,641,474
Hire Purchase Loans	4,545,482,558	4,384,262,166
Deprived Sector Loans	3,614,585,895	1,992,408,802
Bills Purchased	-	-
Staffs Loans	153,605,002	117,885,803
Other	2,407,532,396	2,333,054,255
Sub-total	52,472,288,680	35,184,262,069
Interest Receivable	162,284,878	241,312,509
Grand Total	52,634,573,558	35,425,574,578

4.7.2 Analysis of loan and advances - By Currency

Particulars	2077-78	2076-77
Nepalese Rupee	52,634,573,558	35,425,574,578
Indian Rupee		
United States Dollar		
Great Britain Pound		
Euro		
Japanese Yen		
Chinese Yuan		
Other		
Grand Total	52,634,573,558	35,425,574,578



#### 4.7.3 Analysis of loan and advances - By Collateral

#### Bank

Particulars	2077-78	2076-77
Secured		
Moveable/Immoveable Assets	48,180,307,338	33,116,544,742
Gold and Silver	1,184,218,992	941,311,313
Guarantee of Domestic BFIs	-	
Government Guarantee	-	
Guarantee of International Rated Bank	-	
Collateral of Export Document	-	
Collateral of Fixed Deposit Receipt	469,586,304	239,584,153
Collatereal of Government Securities	-	
Counter Guarantee	-	
Personal Guarantee	-	
Other Collateral	1,327,006,331	304,645,682
Sub Total	51,161,118,964	34,602,085,890
Unsecured	1,473,454,594	823,488,689
Grand Total	52,634,573,558	35,425,574,578

#### **4.7.4 Allowances for Impairment**

Particulars	2077-78	2076-77
Specific allowances for impairment		
Balance at Shrawan 1	161,227,437	69,401,677
Impairment loss for the year:	100,256,014	91,825,761
Charge for the year	100,256,014	91,825,761
Recoveries/reversal during the year	-	-
Write- offs	-	
Exchange rate variance on foreign currency		
Other movement		
Balance at Ashad end	261,483,451	161,227,437
Collective allowances for impairment		
Balance at Shrawan 1	402,450,707	259,300,887
Impairment loss for the year:	283,268,557	143,149,820
Charge/(reversal) for the year	283,268,557	143,149,820
Exchange rate variance on foreign currency	-	-
Other movement	-	
Balance at Ashad end	685,719,264	402,450,707
Total allowances for impairment	947,202,715	563,678,144



#### 4.8 Investment in securities

#### Bank

Particulars	2077-78	2076-77
Investment securities designated at FVTPL	-	-
Investment securities measured at amortized cost	9,801,534,853	5,515,769,166
Investment in equity measured at FVTOCI	671,626,622	233,604,402
Total	10,473,161,475	5,749,373,568

The bank invests in capital market directly or through Portfolio Management Service. The bank has an agreement with Nabil Investment for PMS on 30.08.2020 for 2 years with the initial amount of NPR 200 Mio and the investment as on 31st Ashad 2078 is Rs 125,501,892.20 Investment made by the development bank has been presented under this account head in two categories i.e. investment securities measured at amortized cost and investment in equity measured at fair value through other comprehensive income. Investment other than those measured at amortized cost is measured at fair value and changes in fair value has been recognized in other comprehensive income. Where income from the investment is received in the form of bonus shares, the valuation of investment is made by increasing the number of shares without changing in the cost of investment.

#### 4.8.1 Investment in securities measured at amortized cost

#### **Bank**

Particulars	2077-78	2076-77
Debt Securities	-	-
Government Bond	5,047,962,597	3,075,861,638
Government treasury bills	4,753,572,256	2,439,907,528
Nepal Rastra Bank bonds	-	-
Nepal Rastra Bank deposit instruments	-	-
Other		
Less: Specific allowances for impairment	-	-
Total	9,801,534,853	5,515,769,166

# 4.8.2 Investment in equity measured at fair value through other Other comprehensive income

Particulars	2077-78	2076-77
Equity Instrument		
Quoted equity securities	661,078,422	154,404,402
Unquoted equity securities	10,548,200	79,200,000
Total	671,626,622	233,604,402



#### 4.8.3 Information relating to investment in equities

SN.	Particulars	2077-78 20			2076-77	
		Cost	Fair Value	Cost	Fair Value	
	Investment in quoted equity					
1	Rural Micro Finance Development Centre Co. Limited					
	·	-	-	129,721	139,499	
2	Sanima Mai Hydro Power					
	1 Bonus shares	-	513	2,000,289	2,150,835	
3	Barun Hydro Power Co. Ltd.					
		-	-	1,000	840	
4	Hydroelectricity Investment & Development Co. Ltd					
		-	-	1,448,200	2,118,690	
5	Global I.M.E. Sammunat Yojana1					
	949,317 Mutual Fund of Rs. 10 Each	9,493,170	19,252,149	9,493,170	8,145,140	
6	Nabil Equity Fund		4.404.400	2 272 722	2.452.054	
_	1,000,439 Mutual Fund of Rs. 9.78 Each	9,785,769	14,606,409	3,379,500	3,153,074	
7	Chilime Hydro Power Co. Ltd.	0.206.161	11 216 264	0.206.161	5.050.653	
	16,472 Shares of Rs. 509.12 Each	8,386,161	11,316,264	8,386,161	5,959,652	
8	Surya Life Insurance Co. Ltd.			705.040	605 440	
0	Lavari Carrity Frank	-	-	785,848	685,440	
9	Laxmi Equity Fund 1,754,875 Mutual Fund of Rs. 10 Each	17,548,750	24,217,275	17,548,750	15,390,254	
10	Siddhartha Equity Fund	17,340,730	24,217,273	17,340,730	13,390,234	
10	1,162,948 Mutual Fund of Rs. 10.08 Each	11,719,272	16,339,419	9,677,480	9,677,480	
11	Sanima Equity Fund	11,719,272	10,559,419	9,077,400	9,077,400	
•	2,400,000 Mutual Fund of Rs 10 Each	24,000,000	40,296,000	24,000,000	23,832,000	
12	Citizens Mutual Fund-1	2 1,000,000	10,250,000	2 1,000,000	23,032,000	
·-	1,000,000 Mutual Funds of Rs 10 Each	10,000,000	12,580,000	10,000,000	10,060,000	
13	N.I.C. Asia Growth Fund	. 3/3 3 3/3 3	. =,5 00,000	. 3/3 3 3/3 3	. 0,000,000	
	500,000 Mutual funds of Rs. 10 Each	5,000,000	7,500,000	5,000,000	5,095,000	
14	Prime Life Insurance Co. Ltd.	, ,	, ,	, ,	, ,	
		-	-	7,747,945	8,191,737	
15	National Life Insurance Co. Ltd.					
		-	-	11,935,791	10,631,058	
16	Lumbini General Insurance Co. Ltd.					
	162 Shares of Rs. 539.20 Each	87,351	126,360	1,835,990	1,469,079	
17	Himalayan General Insurance Co. Ltd.					
	637 Shares of Rs. 475.80 Each	303,087	489,216	1,426,936	1,220,128	
18	Api Power Co. Limited					
	4,508 Shares of Rs 288.81 Each	1,301,933	1,816,724	4,830,891	1,073,304	
19	Arun Valley Hydro Power Co. Limited					
		-	-	2,960,510	1,255,407	
20	Himalayan Power Partner Limited			0.440.004	000.040	
24	Data d Daniel Carlotta d	-	-	2,612,331	923,868	
21	Butwal Power Co. Limited	22 111 250	20 722 416	15 714 054	12 204 047	
22	60,736 Shares of Rs. 380.52 Each	23,111,258	30,732,416	15,714,054	13,294,847	
22	Samata Gharelu Laghubitta Bittiya Sanstha Limited 3,064 shares of Rs. 177.21 Each	542,960	2,535,460	542,960	842,820	
23	Womi Microfinance Bittiya Sanstha Ltd	342,300	2,333,400	342,900	042,020	
دے	35,751 shares of Rs. 174.82 Each	6,250,000	31,568,133	6,250,000	13,764,251	
24	Nabil Balance Fund 2	0,230,000	31,300,133	0,230,000	13,70-7,231	
	851,700 Mutual Fund of Rs.9.59 Each	8,168,817	12,008,970	5,000,000	4,950,000	
25	NIC Asia Balance Fund				.,,,,,,,,,,,,,,,,,,,,,,,,,,,,,,,,,,,,,,	
	1,000,000 Mutual Fund of Rs.10 Each	10,000,000	13,730,000	10,000,000	10,380,000	
		, .,	, ,	, ,	, ,	



26	General Insurance Company Limited				
	20,000 Shares of Rs. 100 Each	2,000,000	6,930,000	2,000,000	2,000,000
27	Summit Laghubitta Bittiya Sanstha Ltd.				
	1,33,000 Shares of Rs. 100 Each	13,300,000	90,440,000	13,300,000	13,300,000
28	Citizen Mutual Fund 2	, ,		, ,	
	500,000 Mutual Fund of Rs.10 Each	5,000,000	7,075,000	5,000,000	5,000,000
29	Siddhartha Investment Growth Fund 2	, ,	, ,	, ,	
	2,500,000 Mutual Fund of Rs.10 Each	25,000,000	35,500,000	25,000,000	25,000,000
30	NMB 50	, ,	, ,	, ,	
	2,000,000 Mutual Fund of Rs.10 Each	20,000,000	29,900,000	20,000,000	20,000,000
31	Sunrise First Mutual Fund	, ,		, ,	
	1,000,000 Mutual Fund of Rs.10 Each	10,000,000	16,000,000	10,000,000	10,000,000
32	Sanima Large Capital Fund				
	2,000,000 Mutual Fund of Rs.10 Each	20,000,000	21,000,000		
33	Sunrise Bluechip Fund				
	2,500,000 Mutual Fund of Rs.10 Each	25,000,000	25,400,000		
34	NIBL Samriddhi Fund-II				
	2,000,000 Mutual Fund of Rs.10 Each	20,000,000	21,620,000		
35	Prabhu Select Fund				
	1,468,090 Mutual Fund of Rs.10 Each	14,680,900	14,886,433		
36	Asha Laghubitta Bittiya Sanstha Ltd				
	5,572 shares of Rs. 1,687.87 Each	9,404,812	10,358,348		
37	Bishal Bazar Company Limited				
	2,010 shares of Rs. 6,645.98 Each	13,358,420	11,256,000		
38	Bottlers Nepal (Terai) Limited				
	530 shares of Rs. 9,337.24 Each	4,948,737	5,438,860		
39	Chhimek Laghubitta Bikas Bank Limited				
	1,660 shares of Rs. 930.66 Each	1,544,896	2,885,080		
40	Citizen Investment Trust				
	889 shares of Rs. 749.44 Each	666,252	3,103,499		
41	First Micro Finance Development Bank Ltd.				
	7,464 shares of Rs. 527.42 Each	3,936,663	6,142,872		
42	Grameen Bikas Laghubitta Bittiya Sanstha Ltd.				
	7,969 shares of Rs. 1,343.93 Each	10,709,778	9,762,025		
43	Gurans Life Insurance Company Ltd.				
	7,500 shares of Rs. 621.24 Each	4,659,300	5,692,500		
44	Himalayan Distillery Limited				
	4,085 shares of Rs. 1,915.11 Each	7,823,224	22,516,520		
45	Nepal Insurance Co. Ltd.				
	6,876 shares of Rs. 534.8 Each	3,677,285	7,027,272		
46	Nepal Reinsurance Company Limited				
	2,003 shares of Rs. 863.45 Each	1,729,490	3,192,782		
47	NIBL Pragati Fund				
	805,628 Mutual Fund of Rs. 12.24 Each	9,860,887	11,963,576		
48	NLG Insurance Company Ltd.				
	197 shares of Rs. 665.03 Each	131,011	240,340		
49	NMB Hybrid Fund L-1				
	461,838 Mutual Fund of Rs. 10.14 Each	4,683,037	6,304,089		
50	Panchakanya Mai Hydropower Ltd				
	4,296 shares of Rs. 195.47 Each	839,739	1,297,392		
51	Prime Life Insurance Company Limited				
	10,021 shares of Rs. 676.54 Each	6,779,607	9,560,034		
52	Rastriya Beema Company Limited Promoter Share				
	50 shares of Rs. 13,413.28 Each	670,664	899,950		
53	RMDC Laghubitta Bittiya Sanstha Ltd.				



	4,852 shares of Rs. 842.86 Each	4,089,557	6,661,796		
54	Sadhana Laghubitta Bittiya Sanstha Limited		, ,		
	8,965 shares of Rs. 876.15 Each	7,854,685	15,079,130		
55	Sana Kisan Bikas Bank Ltd				
	4,486 shares of Rs. 1,182.58 Each	5,305,054	7,357,040		
56	Shikhar Insurance Co. Ltd.				
	2,938 shares of Rs. 1,145.6 Each	3,365,773	5,734,976		
57	Surya Life Insurance Company Limited				
	800 shares of Rs. 561.18 Each	448,944	737,600		
	Cultivated	407 167 242	661,078,422	238,007,526	229,704,402
	Subtotal	407,167,242	001,0/0,422	238,007,320	223,704,402
	Subtotal	407,107,242	001,076,422	238,007,320	223,704,402
	Investment in Unquoted equity	407,167,242	001,078,422	236,007,320	223,104,402
1		407,167,242	001,076,422	238,007,320	223,704,402
1	Investment in Unquoted equity	1,500,000	1,500,000	1,500,000	1,500,000
1 2	Investment in Unquoted equity Prabhu Capital Limited				
1	Investment in Unquoted equity Prabhu Capital Limited 15,327 Shares of Rs. 97.87 Each				
1 2 3	Investment in Unquoted equity Prabhu Capital Limited 15,327 Shares of Rs. 97.87 Each Adarsha Microfinance Bittiya Sanstha Ltd. [Note 1]	1,500,000	1,500,000	1,500,000	1,500,000
	Investment in Unquoted equity Prabhu Capital Limited 15,327 Shares of Rs. 97.87 Each Adarsha Microfinance Bittiya Sanstha Ltd. [Note 1] 24,000 shares of Rs.100 Each	1,500,000	1,500,000	1,500,000	1,500,000
	Investment in Unquoted equity Prabhu Capital Limited 15,327 Shares of Rs. 97.87 Each Adarsha Microfinance Bittiya Sanstha Ltd. [Note 1] 24,000 shares of Rs.100 Each NIC Asia Dynamic Debt Fund	1,500,000	1,500,000	1,500,000	1,500,000

Note 1: The company has not distributed dividend over the last three years

Note 2: Date of Investment in unquoted securities along with Investment adjustment reaserve is discloded in additional disclosure

#### 4.9 Current tax Assets/Liability

D	_		i
D	а	п	

Particulars	2077-78	2076-77
Current tax assets	434,418,158	264,138,915
Current year Income Tax Assets	434,418,158	264,138,915
Tax Assets of Prior Periods		
Current tax liabilities	363,237,675	237,832,871
Current year Income Tax Liabilities	363,237,675	237,832,871
Tax Liabilities of Prior Periods	-	-
	363,237,675	237,832,871
Total of income tax assets/(liabilities)	71,180,483	26,306,044

Current Tax Assets includes advance income tax paid by the Bank under self assessment tax returns filed as per the Income Tax Act 2058 and tax deducted at source (TDS) on behalf of the Bank. Simialrly, the current income tax liabilities includes the tax payable to the Government computed as per the provision of the Income Tax Act 2058.

#### 4.10 Investment In subsidiaries

Particulars	2077-78	2076-77
Investment in Quoted Subsidiaries	-	-
Investment in Unquoted Subsidiaries	-	-
Total Investment	-	-
Less: Impairment Allowances		
Net Carrying Amount	-	-



#### 4.10.1 Investment In quoted subsidiaries

#### Bank

Particulars		2077-78		2076-77
	Cost	Fair Value	Cost	Fair Value
Ltd				
shares of Rs Each	-	-	-	-
Ltd				
shares of RsEach	-	-	-	-
Total	-	-	-	-

#### 4.10.2 Investment In unquoted subsidiaries

#### Bank

Particulars		2077-78		2076-77
	Cost	Fair Value	Cost	Fair Value
Ltd				
shares of Rs Each	-	-	-	-
Ltd				
shares of Rs Each	-	-	-	-
Total	-	-	-	-

#### 4.10.3 Information relating to subsidiaries of the bank

#### **Bank**

Dauticulaus	Percentage	of Ownership
Particulars	2077-78	2076-77
Ltd		
Ltd		

#### 4.10.4 Non Controlling Interest of the Subsidiaries

2077-78

Equity Interest held by NCI (%)
Profit (Loss) allocated during the year
Accumulated Balances of NCI as on Ashad End
Dividend Paid to NCI

2077-78

Equity Interest held by NCI (%)
Profit (Loss) allocated during the year
Accumulated Balances of NCI as on Ashad End
Dividend Paid to NCI

#### 4.11 Investment In associates

-	D	_			i
	D	a	ľ	1	

Particulars		2077-78		2076-77
	Cost	Fair Value	Cost	Fair Value
Investment in Quoted associates	-	-	-	-
Investment in Unquoted associates	618,700	4,549,047	618,700	3,525,489
Total Investment	618,700	4,549,047	618,700	3,525,489
Less: Impairment Allowances				-
Net Carrying Amount	618,700	4,549,047	618,700	3,525,489

Investment in Nepal Clearing House is treated as Associates from 8th Ashad 2075 since the bank has significant influence in the company via representation on the board of Directors of the company. Investment in associates is accounted for using the equity method as per NAS 28 considering the current year unaudited financial statement of the associates.



#### 4.11.1 Investment In quoted associates

#### Bank

Particulars		2077-78		2076-77
	Cost	Fair Value	Cost	Fair Value
Ltd				
shares of Rs Each	-	-	-	-
Ltd				
shares of Rs Each	-	-	-	-
Total	-	-	-	-

#### 4.11.2 Investment In unquoted associates

#### Bank

Particulars		2077-78		2076-77
	Cost	Fair Value	Cost	Fair Value
Nepal Clearing House Limited				
16,965 Shares of Rs. 100 Each	618,700	4,549,047	618,700	3,525,489
Total	618,700	4,549,047	618,700	3,525,489

#### 4.11.3 Information relating to associates of the bank

#### Bank

Particulars	Percentage	of owneship
rai (iculai)	2077-78	2076-77
Nepal Clearing House Limited	0.41%	0.41%

Investment in Nepal Clearing House is treated as Associates from 8th Ashad 2075 since the bank has significant influence in the company via representation on the board of Directors of the company.

#### 4.11.4 Equity value of associates

#### Bank

	2077-78	2076-77
Nepal Clearing House Limited	1,103,066,723	854,789,144
	1,103,066,723	854,789,144

#### **4.12 Investment Properties**

#### **Bank**

Particulars	2077-78	2076-77
Investment Properties measured at Fair Value		
Balance as on Shrwawan 01	-	-
Addition/(Disposal) during the year	-	-
Net Changes in fair value during the year	-	-
Adjustment/Transfer		
Net Amount	-	-
Investment Properties measured at Cost		
Balance as on Shrawan 01	32,114,800	32,114,800
Addition/(Disposal) during the year	7,765,771	
Adjustment/Transfer		
Accumulated depreciation		
Accumulated impairment loss		
Net Amount	39,880,571	32,114,800
Total	39,880,571	32,114,800

The land purchased by Subhechha Bikas Bank Limited on 2070-06-24 for the purpose of construction of office building has been shown at historical cost of Rs. 32,114,800 has been shown as investment property. Further, the non banking asset accepted during the year is also considered as investment property at recoverable amount of Rs. 7,765,771.



4.13 Property and Equipment

Particulars	Land	Building	Leasehold Properties	Computer & Accesso-	Vehicles	Furniture & Fixtures	Machinery	Equipment & others	Total Ashad end 2078	Total Ashad end 2077
Cost				<u>G</u>						
As on Shrawan 2076	•	•	189,643,475	52,962,937	64,397,239	69,609,693	79,294,692	80,542,436		536,450,472
Addition during the year	-	-	47,774,152	099'806'9	18,458,699	17,020,277	18,439,380	18,089,654		126,690,821
Acquisition			47,774,152	099'806'9	18,458,699	17,020,277	18,439,380	18,089,654		126,690,821
Capitalization	-	1	1	1	1	1	1	ı		ı
Disposal during the year			1	(54,740)	1	(568,802)	(1,046,731)	(426,624)		(2,096,897)
Adjustment/Revaluation		1	1	1	1	1	1	ı		ı
Balance as on Ashad end 2077	1	1	237,417,627	59,816,857	82,855,938	86,061,168	96,687,341	98,205,466		661,044,396
Addition during the Year	'	1	46,137,060	10,319,180	13,987,644	16,820,618	5,116,855	19,218,976	111,600,333	
Acquisition			46,137,060	10,319,180	13,987,644	16,820,618	5,116,855	19,218,976	111,600,333	
Capitalization			-	1	1	1	-	1	-	
Disposal during the year			(1,425,085)	(4,005,774)	(11,770,007)	(2,737,951)	(870,704)	(4,063,644)	(24,873,165)	
Adjustment/Revaluation									ı	
Balance as on Ashad end 2078	1	1	282,129,602	66,130,263	85,073,575	100,143,836	100,933,492	113,360,798	747,771,565	661,044,396
Depreciation and Impairment										
As on Shrawan 01. 2076	-	-	50,509,780	29,793,888	26,769,670	28,004,276	25,894,462	33,112,348		194,084,424
Depreciation charge for the year			22,198,313	9,697,943	11,610,586	8,799,591	9,309,911	15,625,252		77,241,596
Impairment for the year										
Disposals			1	(50,040)	1	(441,283)	(740,251)	(287,408)		(1,518,983)
Adjustment	1	1	-	1	1	1	1	1		1
As on Ashad end 2077	'	•	72,708,093	39,441,790	38,380,257	36,362,583	34,464,121	48,450,192		269,807,037
Depreciation charge for the year			23,244,115	10,555,403	14,527,584	10,392,459	9,568,233	18,033,625	86,321,419	
Impairment for the year			1	1	1	1	1	1	1	
Disposals			(872,125)	(3,992,877)	(11,527,382)	(2,554,984)	(727,278)	(3,720,162)	(23,394,807)	
Adjustment									-	
As on Ashad end 2078	'	1	95,080,084	46,004,316	41,380,459	44,200,059	43,305,076	62,763,656	332,733,649	269,807,037
Capital Work in Progress 2077			•							
Capital Work in Progress 2078			•							
Net Book Value										
As on Ashad end 2077	'	•	164,709,533	20,375,067	44,475,681	49,698,585	62,223,220	49,755,273	391,237,359	391,237,359
As on Ashad end 2078	<u>'</u>	1	187,049,518	20,125,947	43,693,115	55,943,777	57,628,416	50,597,142	415,037,915	

The cost of an item of property and equipment has been recognized as an asset, initially recognized at cost. Subsequent expenditure is capitalized if it is probable that the future economic benefits from the expenditure will flow to the Bank. On going repairs and maintenance to keep the assets in working conditionare expensed as incurred. Any gain or loss on disposal of an item of property and equipment (calculated as the difference between the net proceed sfrom disposal and the carrying amount of the item) is recognized within in profit or loss. De preciation on assets is calculated using the straight-line method to allocate their cost to their residual values over their estimated useful life as permanagement judgement.



#### 4.14 Goodwill and Intangible Assets

#### Bank

Particulars	Software				
	Goodwill	Purchased	Developed	Other	Total Ashad end
Cost		- urenasea	Dereispen		
As on Shrawan 01 2076	-	18,473,410	-	56,500	18,529,910
Addition during the year	-	3,446,500	-	-	3,446,500
Acquisition	-	3,446,500	-	-	3,446,500
Capitalization	-	-	-	-	-
Disposal during the year	-	-	-	-	-
Adjustment/Revaluation	-	-	-	-	-
Balance as on Ashad end 2077	-	21,919,910	-	56,500	21,976,410
Addition dominate Very		2.001.500		242.050.04	- 2 224 450
Addition during the Year	-	2,981,500	-	242,950.04	3,224,450
Acquisition	-	2,981,500	-	242,950	3,224,450
Capitalization	-	-	-	-	-
Disposal during the year	-	-	-	-	-
Adjustment/Revaluation	-	-	-	-	-
Balance as on Ashad end 2078	-	24,901,410	-	299,450	25,200,860
Amortisation and Impairment					
As on Shrawan 01. 2076	-	10,917,609	-	30,133	10,947,742
Amortisation charge for the year	-	-	-	-	-
Impairment for the year	-	3,674,585	-	13,183	3,687,768
Disposals	-	-	-	-	-
Adjustment	-	-	-	-	-
As on Ashad end 2077	-	14,592,194	-	43,317	14,635,511
Impairment for the year	-	-	-	-	-
Amortisation charge for the year	-	2,563,141	-	18,151	2,581,291
Disposals	-	-	-	-	-
Adjustment	-	-	-	-	-
As on Ashad end 2078	-	17,155,335	-	61,467	17,216,802
Capital Work in Progress					
Net Book Value					
As on Ashad end 2077	-	7,327,716	-	13,183	7,340,899
As on Ashad end 2078	_	7,746,075	_	237,983	7,984,058

Acquired computer software licenses are capitalized on the basis of the costs incurred to acquire and bring to use the specific software. Costs associated with the development of software are capitalized where it is probable that it will generate future economic benefits in excess of its cost. Computer software costs are amortized on the basis of expected useful life. Costs associated with maintaining software are recognized as an expense as incurred. Software is amortised on a straight-line basis in profit or loss over its estimated useful life, from the date that it is available for use. The estimated useful life of software for the current and comparative periods is five years.



#### **4.15 Deferred Taxes Assets/(Liabilities)**

- 1	នេ	n	ĸ

2076-77

Particulars	Deferred Tax Assets	Deferred Tax Liabilities	Net Deferred Tax Assets /(Liabilities)
Deferred tax on temporary differences on following items			
Loans and Advances to BFIs	-	-	-
Loans and Advances to Customers	-	-	-
Investment Properties	-	-	-
Investment Securities	2,490,937	-	2,490,937
Investment In Associates	-	(872,037)	(872,037)
Property and Equipment	-	(3,112,493)	(3,112,493)
Employees' Defined Benefit Plan	4,686,356		4,686,356
Employees' Leave Liability	9,523,901	-	9,523,901
FCY Revaluation	315,676		315,676
Lease Liabilities	-	-	-
Provisions LLP	-	-	-
Other Temporary Differences	34,986		34,986
Deferred tax on temporary differences	17,051,857	(3,984,530)	13,067,327
Deferred tax on carry forward of unused tax losses	509,233	-	509,233
Deferred tax due to changes in tax rate	-	-	-
Net Deferred Tax Asset (Liabilities) as on year end of 2076/77			13,576,560
Deferred Tax (Asset)/ Liabilities as on Shrawan 01, 2076			(21,290,137)
Origination/(Reversal) during the year			(7,713,577)
Deferred Tax (expense)/income recognized in profit or loss			(7,278,347)
Deferred Tax (expense)/income recognized in Other Comprehensive Income			(435,230)
Deferred Tax (expense)/income recognized directly in equity		·	-

Bank

2077-78

Particulars	Deferred Tax Assets	Deferred Tax Liabilities	Net Deferred Tax Assets /(Liabilities)
Deferred tax on temporary differences on following items	-	-	-
Loans and Advances to BFIs	-	-	-
Loans and Advances to Customers	-	-	-
Investment Properties	-	-	-
Investment Securities	-	(76,173,354)	(76,173,354)
Investment In Associates	-	(1,179,104)	(1,179,104)
Property and Equipment	-	(3,428,882)	(3,428,882)
Employees' Defined Benefit Plan	3,456,392		3,456,392
Employees' Leave Liability	11,463,190	-	11,463,190
FCY Revaluation	5,803		5,803
Lease Liabilities	-	-	
Provisions LLP	-	-	-
Other Temporary Differences	34,986		34,986
Deferred tax on temporary differences	14,960,370	(80,781,340)	(65,820,970)
Deferred tax on carry forward of unused tax losses	298,008	-	298,008
Deferred tax due to changes in tax rate	-	-	-
Net Deferred Tax Asset (Liabilities) as on year end of 2077/78			(65,522,962)
Deferred Tax (Asset)/ Liabilities as on Shrawan 01, 2077			(13,576,560)
Origination/(Reversal) during the year			(79,099,522)
Deferred Tax (expense)/income recognized in profit or loss			1,542,124
Deferred Tax (expense)/income recognized in Other Comprehensive Income			(80,641,646)
Deferred Tax (expense)/income recognized directly in equity			-



4.16 Other Assets Bank

Particulars	31-03-2078	31-03-2077
Assets held for Sale	-	-
Other Non-Banking Assets	-	-
Bills Receivable	-	-
Accounts Receivable	130,214,870	66,999,459
Accrued Income	-	-
Prepayments and Deposits	17,315,750	22,487,387
Income Tax Deposit	-	-
Deferred Employee Expenditure	111,987,716	102,151,865
Other	212,312,332	6,348,735
Stationery Stock	11,541,875	5,754,578
Commission Receivable	-	-
Escrow Investment	200,000,000	-
Deposit	770,457	594,157
Prepayments for Promotor Share	-	-
Grand Total	471,830,668	197,987,446

Accounts Receivable includes Bank balance available with PMS NRS 97,084.52 which has been received after Balance sheet date. Further Escrow investment is made in Prabhu Capital with return of 7.75% p.a.

#### **4.17 Due to Bank and Financial Institutions**

Particulars	2077-78	2076-77
Money Market Deposits		
Interbank Borrowing	-	-
Other Deposits from BFIs	2,309,707,201	2,755,650,877
Settlement and Clearing Accounts	-	-
Other Deposits from BFIs	-	-
Total	2,309,707,201	2,755,650,877

The balances in accounts maintained with the Bank by other local financial institution have been presented under this head.

#### 4.18 Due to Nepal Rastra Bank

Bank
------

Particulars	2077-78	2076-77
Refinance from NRB	631,516,408	134,573,512
Standing Liquidity Facility	-	-
Lender of Last Resort facility from NRB	-	-
Securities sold under repurchase agreements	-	-
Other Payable to NRB	-	-
Total	631,516,408	134,573,512

The amount payable to NRB shall include amount of refinance facilities, standing liquidity facility, lender of last resort, sale and repurchase agreements, deposit from NRB etc.

#### **4.19 Derivative Financial instruments**

Particulars	2077-78	2076-77
Held for Trading		
Interest Rate Swap	-	-
Currency Swap	-	-
Forward Exchange Contracts		
Others		
Held for Risk Management		
Interest Rate Swap		
Currency Swap		
Forward Exchange Contracts.	-	-
Others	-	-
Total	-	_



#### **4.20 Deposit from Customers**

#### Bank

Particulars	2077-78	2076-77
Institutions Customers:	21,649,514,674	14,727,140,157
Term deposits	14,543,773,304	9,182,580,897
Call deposits	6,319,075,723	5,135,877,616
Current deposits	777,251,587	397,672,190
Other	9,414,061	11,009,453
Individual Customers:	42,252,572,525	27,705,882,065
Term deposits	23,815,510,635	15,222,356,915
Saving deposits	17,968,011,298	12,237,377,270
Current deposits	460,756,702	234,942,789
Other	8,293,891	11,205,091
Total	63,902,087,200	42,433,022,223

Deposit from customer includes matured fixed deposits and good for payment payable as on reporting date.

#### 4.20.1 Currency wise analysis of deposit from customers

#### Bank

Particulars	2077-78	2076-77
Nepalese Rupee	63,902,087,200	42,433,022,223
Indian Rupee	-	-
United State dollar	-	-
Great Britain pound	-	-
Euro	-	-
Japenese yen	-	-
Chinese Yuan	-	-
Other	-	-
Total	63,902,087,200	42,433,022,223

#### 4.21 Borrowings

.21 borrowings		
Particulars	2077-78	2076-77
Domestic Borrowing		
Nepal Government		
Other Institutions	-	-
Other		
Sub total	-	-
Foreign Borrowing		
Foreign Bank and Financial Institutions		
Multilateral Development Banks		
Other institutions		
Sub total	-	-
Total	-	-



4.22 Provisions Bank

Particulars	2077-78	2076-77
Provisions for redundancy	-	-
Provision for restructuring	-	-
Pending legal issues and tax litigation	-	-
Onerous contracts	-	-
Other	-	-
Total	-	-

#### **4.22.1 Movement in Provisions**

#### Bank

Particulars	2077-78	2076-77
Balance at Sawan 1	-	-
Provisions made during the year		
Provisions used during the year		
Provisions reversed during the year		
Unwind of discount		
Balance at Ashad end	-	-

#### 4.23 Other Liabilities Bank

Particulars	2077-78	2076-77
Liabilities for emloyees defined benefit obligations	11,521,305	15,621,187
Liabilities for leave	38,210,633	31,746,337
Short term employee benefits	121,030	121,030
Bills payable	10,794,475	1,876,727
Creditors and accruals	18,909,392	2,813,173
Interest payable on deposits	230,979,749	202,803,944
Interest payable on borrowing	-	-
Liabilities on defered grant income	-	-
Unpaid Dividend	12,814,124	14,334,579
Liabilities under Finance Lease	-	-
Employee bonus payable	133,112,606	91,301,777
Other Liabilities	234,187,529	263,180,181
Audit Fee Payable	2,786,000	2,855,700
TDS Payable	64,581,482	38,016,489
Micro Finance Central Fund	-	-
Micro Finance Welfare Fund	51,045,335	28,368,712
Others	115,774,712	193,939,280
Total	690,650,845	623,798,936

Liabilities relating to employees benefits like liabilities for defined benefit obligation gratuity, liabilities leave, short-term employee benefits etc., Creditors and accruals, unearned income, unpaid dividend etc. are presented under this account head of other liabilities.



#### **4.23.1 Defined Benefit Obligation**

The amounts re	ecognised in the staten	nents of financials	positions are as follow	s: <b>Bank</b>
THE allibuilts it	ECOULISED III LITE STATELL	iciilo di ililaliciais	b bositions are as ionow	o. Dalik

Particulars	2077-78	2076-77
Present value of unfunded obligations	125,703,061	106,451,745
Present value of funded obligations	-	-
Total present value of obligations	125,703,061	106,451,745
Fair value of plan assets	75,971,122	59,084,220
Present value of net obligations	49,731,939	47,367,525
Recognised liability for defined benefit obligations	49,731,939	47,367,525

#### 4.23.2 Plan Assets

Plan assets comprise

_		
$\mathbf{p}_{\sim}$	-	
Da	•	ĸ

Particulars	2077-78	2076-77
Equity securities		-
Government bonds		-
Bank deposit		-
Other	75,971,122	59,084,220
Total	75,971,122	59,084,220

#### 4.23.3 Movement in the present value of defined benefit obligations

#### Bank

Particulars	2077-78	2076-77
Defined benefit obligations at Shrawan 1	106,451,745	90,718,815
Actuarial losses	(12,668,674)	8,053,386
Benefits paid by the plan	(460,070)	-
Benefits paid Directly	-	(1,575,485)
Current service costs; Past Service Cost and interest	32,380,060	9,255,029
Defined benefit obligations at Ashad end	125,703,061	106,451,745

#### 4.23.4 Movement in the fair value of plan assets

#### Bank

Particulars	2077-78	2076-77
Fair value of plan assets at Shrawan 1	59,084,220	25,800,873
Contributions paid into the plan	16,886,902	33,581,504
Benefits paid during the year	-	(298,157)
Interest Income	6,077,490	2,147,618
Expected return on plan assets	(6,077,490)	(2,147,618)
Fair value of plan assets at Ashad end	75,971,122	59,084,220

#### 4.23.5 Amount recognised in profit or loss

Particulars	2077-78	2076-77
Current service costs	27,427,724	28,239,804
Past service costs-(non Vested)		-
Past service costs (Vested)		-
Acturial (gain)/loss	(4,607,618)	(26,179,261)
Interest on obligation	9,559,954	7,194,486
Expected return on plan assets	6,077,490	2,147,618
Total	26,302,570	7,107,411



#### 4.23.6: Amount recognised in other comprehensive income

#### Bank

Particulars	2077-78	2076-77
Acturial (gain)/loss	(5,794,215)	10,201,004
Total	(5,794,215)	10,201,004

#### 4.23.7 Actuarial assumptions

#### Bank

Particulars	2077-78	2076-77
Discount rate	9%	9%
Expected return on plan asset	8%	8%
Future salary increase	4%	4%
Withdrawal rate	5%	5%

#### 4.24 Debt secutities issued

#### Bank

Particulars	2077-78	2076-77
Debt securities issued designated as at fair value through profit or loss	-	-
Debt securities issued at amortised cost	-	-
Total	-	-

#### **4.25 Subordinate Liabilities**

#### Bank

Particulars	2077-78	2076-77
Redeemable preference shares	-	-
Irredemable cumulative preference shares (liabilities component)		
Other		
Total	-	-

#### **4.26 Share Capital**

#### Bank

Particulars	2077-78	2076-77
Ordinary Shares	3,675,912,501	3,238,689,428
Convertible Preference Shares (Equity component)	-	-
Irredemable Preference Shares (Equity component)	-	-
Perpetual debt (Equity component only)	-	-
Total	3,675,912,501	3,238,689,428

#### 4.26.1 Share capital detail

Particulars	2077-78	2076-77
Authorised capital		
50,000,000 Ordinary Share of Rs. 100 each	5,000,000,000	5,000,000,000
Issued Capital		
32,386,894.28 Ordinary Share of Rs. 100 each (FY 76/77)		3,238,689,428
36,759,125.01 Ordinary Share of Rs. 100 each (FY 76/77)	3,675,912,501	
Suscribed and paid up capital		
32,386,894.28 Ordinary Share of Rs. 100 each (FY 76/77)		3,238,689,428
36,759,125.01 Ordinary Share of Rs. 100 each (FY 76/77)	3,675,912,501	
Total	3,675,912,501	3,238,689,428



#### **4.26.2** Ordinary Share Ownership

#### Bank

Particulars	2077-78	2076-77
	% of holding	Amount
Domestic ownership	100.00%	3,238,689,428
Nepal Government		
"A" Class licenced institutions		
Other Licenced institutions		
Other institutions & individuals		
Public	49.00%	1,586,957,820
Other	51.00%	1,651,731,608
Foreign Ownership		
Total	100.00%	3,675,912,501

#### 4.26.3 List of Shareholder holding more than 0.5 % of Shares

S. N.	Name	Sum of Total Kitta	% of Total Share
1	Pradip Kumar Roongta	905819	2.46%
2	Chandra Kanta Baral	734019	2.00%
3	Shyam Prasad Basyal	646993	1.76%
4	Chhabilal Kunwar	548981	1.49%
5	Aananda Prasad Shrestha	385810	1.05%
6	Yajanlal Shakya	359924	0.98%
7	Deependra Shrestha	332838	0.91%
8	Yam Bahadur Shakya	328459	0.89%
9	Jamuna Kafle	327170	0.89%
10	Rama Kanta Baral	321328	0.87%
11	Bhupendra Bahadur Khadka	316712	0.86%
12	Prem Bahadur G.C	295343	0.80%
13	Rabindra Raj Joshi	278627	0.76%
14	Shiva Prasad Katuwal Chhetri(K.C)	269921	0.73%
15	Sher Bahadur Budhathoki	269467	0.73%
16	Yadhav Kuamr Shrestha	268161	0.73%
17	Karna Bahadur Shrestha	251926	0.69%
18	Hari Kumar Shrestha	245382	0.67%
19	Raghupati Lamsal	232124	0.63%
20	Bhagawati Devi Pathak	221993	0.60%
21	Purna Bahadur Thapa	214308	0.58%
22	Ram Prasad Shrestha	206658	0.56%
23	Khagendra Prasad Aryal	206121	0.56%
24	Anish Mudvari	203954	0.55%
25	Rudra Kumar Shrestha	194476	0.53%
26	Sarala Rijal	192907	0.52%
27	Dr. Bhola Prasad Rijal	192907	0.52%
28	Rabindra Batajoo	187854	0.51%

#### 4.27 Reserves Bank

Particulars	2077-78	2076-77
Statutory general reserve	746,699,633	579,436,052
Exchange equilisation reserve	267,899	263,064
Corporate social responsibility reserve	10,369,227	5,772,558
Capital redemption reserve		
Regulatory reserve	121,016,271	72,740,400
Investment adjustment reserve	1,584,000	1,500,000
Capital reserve		
Assets revaluation reserve	-	-
Fair value reserve	181,668,173	(3,777,435)
Dividend Equalisation Reserve		
Actuarial gain/(Loss) Reserve	(13,810,347)	(18,424,175)
Special reserve		
Other reserve	-	-
Total	1,047,794,856	637,510,464



#### 4.28 Contingent liabilities and commitments

#### Bank

Particulars	2077-78	2076-77
Contingent liabilities	199,843,650	109,451,540
Undrawn and undisbursed facilities	1,949,930,500	1,657,601,921
Capital commitment	-	-
Lease Commitment	-	-
Litigation	-	-
Total	2,149,774,150	1,767,053,461

#### **4.28.1 Contingent Liabilities**

#### **Bank**

Particulars	2077-78	2076-77
Acceptance and documentary credit		
Bills for collection	-	-
Forward exchange contracts	-	-
Guarantees	188,060,650	103,229,540
Underwriting commitment		
Other commitments	11,783,000	6,222,000
Total	199,843,650	109,451,540

#### 4.28.2 Undrawn and undisbursed facilities

#### Bank

Particulars	2077-78	2076-77
Undisbursed amount of loans	-	303,810,000
Undrawn limits of overdrafts	1,949,930,500	1,353,791,921
Undrawn limits of credit cards		
Undrawn limits of letter of credit		
Undrawn limits of guarantee		
Total	1,949,930,500	1,657,601,921

#### **4.28.3 Capital commitments**

 $Capital\ expenditure\ approved\ by\ relevant\ authority\ of\ the\ bank\ but\ provision\ has\ not\ been\ made\ in\ financial\ statements$ 

Particulars	2077-78	2076-77
Capital commitments in relation to Property and Equipment		
Approved and contracted for	-	-
Approved but not contracted for		
Sub total	-	-
Capital commitments in relation to Intangible assets		
Approved and contracted for	-	-
Approved but not contracted for	-	-
Sub total	-	-
Total	-	-



#### 4.28.4 Lease commitments

Bank

Particulars	2077-78	2076-77
Operating lease commitments		
Future minimum lease payments under non cancellable operating lease, where the bank is lessee		
Not later than 1 year	-	-
Later than 1 year but not later than 5 years	-	-
Later than 5 years	-	-
Sub total	-	-
Finance lease commitments		
Future minimum lease payments under non cancellable operating lease, where the bank is lessee		
Not later than 1 year	-	-
Later than 1 year but not later than 5 years	-	-
Later than 5 years	-	-
Sub total	-	-
Grand total	-	-

#### 4.28.5 Litigation

There is no any significant litigation that would affect the financial position of bank.

4.29 Interest Income Bank

Particulars	2077-78	2076-77
Cash and cash equivalent	43,001,768	250,169,492
Due from Nepal Rastra Bank	-	-
Placement with bank and financial institutions	-	-
Loan and advances to bank and financial institutions	78,240,508	32,670,715
Loans and advances to customers	5,105,834,938.28	4,335,928,480
Investment securities	232,622,374	107,531,609
Loan and advances to staff	11,382,830	7,767,041
Other Interest Income	23,301	
Total interest income	5,471,105,719	4,734,067,337

4.30 Interest Expense Bank

Particulars	2077-78	2076-77
Due to bank and financial institutions	-	-
Due to Nepal Rastra Bank	-	756,402
Deposits from customers	3,474,140,143	3,092,212,090
Borrowing	9,083,174	4,338,973
Debt securities issued	-	-
Subordinated liabilities	-	-
Other Charges	5,006,848	14,432,937
Total Interest expense	3,488,230,166	3,111,740,402



#### 4.31 Fees and commission income

R	2	n	ı

Particulars	2077-78	2076-77
Loan administration fees	-	_
Service fees	269,936,331	189,546,948
Consortium fees		
Commitment fees	1,135,519	
DD/TT/Swift fees	-	_
Credit card/ATM issuance and renewal fees	10,896,746	7,907,289
Renewal fees	16,750,552	39,480,479
Prepayment and swap fees	9,141,118	7,323,055
Investment banking fees		
Asset management fees		
Brokerage fees		
Remittance fees	10,379,162	11,797,832
Commission on letter of credit	-	-
Commission on guarantee contracts issued	2,909,951	2,503,218
Commission on share underwriting/issue		
Locker rental	329,817	216,500
Other fees and commision income	86,819,001	35,276,882
Total Fees and Commission Income	408,298,196	294,052,204

#### 4.32 Fees and commission Expense

#### Bank

Particulars	2077-78	2076-77
ATM management fees		
VISA/Master card fees		
Guarantee commission		
Brokerage		
DD/TT/Swift fees.		
Remittance fees and commission		
Other fees and commission expense	30,263,560	9,701,714
Total Fees and Commission Expense	30,263,560	9,701,714

#### **4.33 Net Trading Income**

Particulars	2077-78	2076-77
Changes in fair value of trading assets	-	-
Gain/loss on disposal of trading assets	-	-
Interest income on trading assets	-	-
Dividend income on trading assets	-	-
Gain/loss foreign exchange transaction	44,205	(788,956)
Other	-	-
Net Trading Income	44,205	(788,956)



#### **4.34 Other Operating Income**

Particulars	2077-78	2076-77
Foreign exchange revaluation gain/(Loss)	19,343	1,052,255
Gain/loss on sale of investment securities	268,449,829	3,310,519
Fair value gain/loss on investment properties		
Dividend on equity instruments	12,574,290	6,891,459
Gain/loss on sale of property and equipment	5,344,186	(230,504)
Gain/loss on sale of investment property		
Operating lease income		
Gain/loss on sale of gold and silver		
Other Operating Income	-	
Total	286,387,648	11,023,728

#### 4.35 Impairment charge/(reversal) for loan and other losses

#### Bank

Particulars	2077-78	2076-77
Impairment charge/(reversal) on loan and advances to BFIs	-	-
Impairment charge/(reversal) on loan and advances to customers	406,681,786	235,642,197
Impairment charge/(reversal) on financial Investment	-	-
Impairment charge/(reversal) on placement with BFIs		
Impairment charge/(reversal) on property and equipment		
Impairment charge/(reversal) on goodwill and intangible assets		
Impairment charge/(reversal) on investment properties		
Impairment charge/(reversal) on Other Assets	-	-
Total	406,681,786	235,642,197

#### **4.36 Personnel Expenses**

Particulars	2077-78	2076-77
Salary	284,533,310	247,255,918
Allowances	127,546,034	107,299,954
Gratuity Expense	18,789,660	14,081,811
Provident Fund	24,812,692	20,625,707
Uniform	7,164,000	6,374,000
Training & development expense	1,288,324	3,560,215
Leave encashment	13,620,498	(4,237,716)
Medical	-	-
Insurance	1,089,763	2,811,048
Employees incentive	145,000	237,200
Cash-settled share-based payments	-	-
Pension expense	-	-
Finance expense under NFRS	866,702	685,547
Other expenses related to staff	1,300,943	1,037,677
Subtotal	481,156,926	399,731,361
Employees bonus	133,112,606	91,301,777
Grand Total	614,269,532	491,033,138



#### **4.37 Other Operating Expenses**

#### Bank

Particulars	2077-78	2076-77
Directors' fee	1,453,940	994,500
Directors' expense	1,243,013	2,691,697
Auditors' remuneration	4,181,000	4,633,000
Other audit related expense	300,000	200,000
Professional and legal expense	-	146,000
Office administration expense (4.37 A)	74,073,306	65,868,904
Operating Lease expense (4.37 B)	204,607,200	167,341,074
Operating expense of investment properties	-	-
Corporate social responsibility expense	3,766,510	9,602,455
Onerous lease provisions	-	-
Other Expenses	60,628,843	45,078,886
Repair & Maintenance Vehicle	2,020,488	1,513,477
Repair & Maintenance Others	6,077,080	4,686,071
Repair & Maint Office Equipment & Furniture	1,192,002	1,122,143
Share Issue Expenses	-	5,949
Deposit Premium	17,332,611	13,614,762
Branch Connectivity Expense	11,798,908	11,866,633
ATM Operation & Card Expense	22,207,754	12,269,850
Total	350,253,812	296,556,516

#### **4.37A Office Administration Expenses**

#### Bank

Particulars	2077-78	2076-77
Insurance	6,051,426	4,839,489
Postage, Telephone	6,595,981	5,515,565
Printing & Stationery	18,537,559	15,731,353
Newspaper & Periodicals	189,229	240,402
Advertisements	12,245,130	10,289,391
Travelling Expenses	2,006,014	1,779,554
Fuel Expenses	5,523,029	5,253,913
Entertainment	-	-
AGM Expenses	2,964,132	1,465,408
Annual Fee	8,796,990	3,103,368
Office Expenses	7,534,857	15,842,251
Miscelleneous Expenses	3,628,960	1,808,211
Total	74,073,306	65,868,904

#### **4.37B Operating Lease Expenses**

Particulars	2077-78	2076-77
House Rent Expenses	118,529,970	92,167,128
Electricity Expenses	19,291,338	16,737,319
Security Expenses	66,785,892	58,436,627
Total	204,607,200	167,341,074



#### **4.38 Depreciation and Amortisation**

#### Bank

Particulars	2077-78	2076-77
Depreciation on property and equipment	86,321,419	77,241,600
Depreciation on investment property	-	-
Amortisation of intangible assets	2,581,291	3,687,768
Total	88,902,711	80,929,368

#### 4.39 Non Operating Income

#### **Bank**

Particulars	2077-78	2076-77
Recovery of Loan written off	-	-
Other Income	9,755,695	8,232,287
Total	9,755,695	8,232,287

#### 4.40 Non Operating expense

#### **Bank**

Particulars	2077-78	2076-77
Loan written off	-	-
Redundancy provision		
Expense of restructuring		
Other expense.		
Total	-	-

#### 4.41 Income Tax Expenses

#### Bank

Particulars	2077-78	2076-77
Current Tax Expenses	363,237,675	237,181,876
Current Year	363,237,675	237,181,876
Adjustment for Prior Years	-	-
Deferred tax Expenses	(1,542,124)	7,278,347
Origination and Reversal of Temporary Differences	(1,542,124)	7,278,347
Change in tax Rate		
Recognition of Previously unrecognized Tax Losses	-	-
Total Income tax expense	361,695,550	244,460,223

#### **4.41.1 Reconciliation of Tax Expenses and Accounting Profit**

Particulars	2077-78	2076-77
Profit Before Tax	1,196,989,896	820,983,264
Tax Amount at the Rate of 30%	359,096,969	246,294,979
Add: Tax Effect of the expenses that are not deductible for tax purpose	39,379,870	31,035,239
Less: Tax Effect on Exempt Income	(192,116)	(284,158)
Add/Less: Tax Effect on other Items	(35,047,047)	(39,864,184)
Total Income Tax Expenses	363,237,675	237,181,876
Effective Tax Rate	30.35%	28.89%



# Garima Bikas Bank Limited Comparision of Statement of Financial Position

78
2078
Ashad 2
ř
ĕ
31st
31
on
As
4

Particulars	Notes	As per Unaudited	As per Audited	As per Audited	ited	Reasons for Variance
		31 Ashad 2078	31 Ashad 2078	In Amount	%	
Assets						
Cash and Cash Equivalent	4.1	5,646,802,565	5,647,587,394	(784,829)	-0.01	Due to after bank reconciliation adjustments
Due from Nepal Rastra Bank	4.2	2,154,426,998	2,154,426,998	ı	0.00	
Placement With Bank and Financial Institutions	4.3	1	1	1		
Derivative Financial Instruments	4.4	1	ı	ı		
Other Trading Assets	4.5	1	-	-		
Loan and Advances to B/Fis	4.6	1,980,432,845	1,974,547,491	5,885,354	0:30	Loans presented on net of impairment provided & impairment amount increased in final audit.
Loans and Advances To Customers	4.7	51,805,539,914	51,687,370,843	118,169,071	0.23	Revision in impairment amount.
Investment in Securities	4.8	10,692,318,147	10,473,161,475	219,156,672	2.05	Investment made through was shown on Cost Price which was invested during the year. Later the investment were shown as per NFRS.
Current Tax Assets	4.9	7,733,441	71,180,483	(63,447,042)	-820.42	Change in tax liabilities.
Investment in Subsidiaries	4.10	1	-	ı		
Investment in Associates	4.11	3,525,489	4,549,047	(1,023,558)	-29.03	Due to data unavailability on unaudited publish date.
Investment Property	4.12	32,114,800	39,880,571	(7,765,771)	-24.18	Due to presentation of NBA.
Property and Equipment	4.13	415,037,915	415,037,915	0	0.00	
Goodwill and Intangible Assets	4.14	7,984,058	7,984,058	(0)	0.00	
Deferred Tax Assets	4.15	13,576,560	-	13,576,560	100.00	Change in Deferred Tax Provision
Other Assets	4.16	135,993,171	471,830,668	(335,837,497)	-246.95	Revision of amount in Deferred Employee Expenditure and presentation error.
Total Assets		72,895,485,904	72,947,556,943	(52,071,039)	(0.00)	



		As per	As nor Anditod	Potibud you av	itod	
Particulars	Notes	Unandited	parippy rad sy	Par indica	200	Reasons for Variance
		31 Ashad 2078	31 Ashad 2078	In Amount	%	
Liabilities						
Due To Bank And Financial Institutions	4.17	2,309,707,201	2,309,707,201	1	0.00	
Due to Nepal Rastra Bank	4.18	631,516,408	631,516,408	ı	00.00	
Derivative Financial Instruments	4.19	1	1	1		
Deposit from Customers	4.20	63,902,087,200	63,902,087,200	1	0.00	
Borrowings	4.21	1	1	1		
Current Tax Liabilities	4.9	1	1	1		
Provisions	4.22	1	ı	1		
Deferred Tax Liabilities	4.15	1	65,522,962	(65,522,962)		After change in tax liabilities
Other Liabilities	4.23	758,388,323	690,650,845	67,737,479	8.93	After audit adjustements and presentations.
Debt Securities Issued	4.24	-	1	1		
Subordinated Liabilities	4.25	-	ı	-		
			ı	1	,	
Total Liabilities		67,601,699,132	67,599,484,614	2,214,517	0.00	
Equity						
Share Capital	4.26	3,675,912,501	3,675,912,501	1	0.00	
Share Premium		890'26	890'26	ı	0.00	
Retained Earning		615,783,103	624,267,904	(8,484,801)	-1.38	Changes in impairment, after audit adjustments, transfer of amount in regulatory reserves.
Reserves	4.27	1,001,994,100	1,047,794,856	(45,800,755)	-4.57	Changes in impairment, after audit adjustments, transfer of amount in regulatory reserves.
<b>Total Equity Attributable to Equity Holders</b>		5,293,786,772	5,348,072,329	(54,285,557)	-1.03	
Non-Controlling Interests		-	-	-		
Total Equity		5,293,786,772	5,348,072,329	(54,285,557)	(1)	
Total Liabilities and Equity		72,895,485,904	72,947,556,943	(52,071,040)	(1)	
Contingent Liabilities and Commitment	4.28	2,149,774,150	2,149,774,150	1	1	
Net Assets Value Per Share		144.01	145.49	-1.48	-0.01	



## Garima Bikas Bank Limited Comparision of Statement of Profit or Loss For the year ended 31 Ashad 2078

Particulars	Notes	As per Unaudited	As per Audited	As per Audited	dited	Reasons for Variance
		2077-78	2077-78	In Amount	%	
Interest Income	4.29	5,424,280,027	5,471,105,719	(46,825,692)	(0.86)	Due to classification of income
Interest Expense	4.30	(3,487,750,484)	3,488,230,166)	479,682	(0.01)	Change in interest expenses due to acturial valuation
Net interest income		1,936,529,543	1,982,875,553	(46,346,010)	(5.39)	
Fees and Commission Income	4.31	406,996,124	408,298,196	(1,302,072)	(0.32)	Audit adjustments
Fees and Commission Expense	4.32	15,427,520	30,263,560	(14,836,040)	(96.17)	Due to late receipt of bill of PMS and booked as expense instead of netting of income.
Net fee and Commission income		391,568,604	378,034,636	13,533,968	3.46	
Net interest fee and commission income		2,328,098,147	2,360,910,189	(32,812,042)	(1.41)	
Net Trading Income	4.33	44,205	44,205	-		
Other Operating Income	4.34	324,346,665	286,387,648	37,959,017	11.70	Income classification of PMS
Total Operating Income		2,652,489,018	2,647,342,042	5,146,975	0.19	
Impairment Charge/(reversal) for Loans and Other Losses	4.35	402,347,050	406,681,786	(4,334,736)	(1.08)	Revision on impairment amount.
Net Operating Income		2,250,141,968	2,240,660,256	9,481,712	0.42	
Operating Expenses						
Personal Expense	4.36	639,934,698	614,269,532	25,665,165	4.01	Revision on staff loan calculation as per NFRS
Other Operating Expenses	4.37	352,212,174	350,253,812	1,958,362	0.56	Due to audit adjustments.
Depreciation and Amortisation	4.38	88,902,711	88,902,711	-	ı	
Operating Profit		1,169,092,386	1,187,234,201	(18,141,815)	(1.55)	
Non Operating Income	4.39	9,890,695	9,755,695	135,000	1.36	Reclassification of Income.
Non Operating Expense	4.40	-	1	-		
Profit Before Share of Results of Associates & Joint Ventures		1,178,983,081	1,196,989,896	(18,006,815)	(1.53)	
Share of Results of Associates & Joint Venture		1	1,023,558	(1,023,558)		
Profit Before Income Tax		1,178,983,081	1,198,013,454	(19,030,373)	(1.61)	



Particulars	Notes	As per Unaudited	As per Audited	As per Audited	lited	Reasons for Variance
		2077-78	2077-78	In Amount	%	
Income Tax Expense	4.41	353,694,924	361,695,550	(8,000,626)	(2.26)	
Current Tax		353,694,924	363,237,675	(9,542,750)	(2.70)	Change in Tax Calculation
Deferred Tax Income		1	(1,542,124)	1,542,124		
Profit for The Period		825,288,157	836,317,904	836,317,904 (11,029,747)	(1.34)	
Profit Attributable To :						
Equity Holders of The Bank		825,288,157	836,317,904	(11,029,747)	(1.34)	
Non-Controlling Interest		ı	1	I		
Profit for The Period		825,288,157	836,317,904	836,317,904 (11,029,747) (1.34)	(1.34)	
Earnings Per Share:						
Basic Earnings Per Share		22.45	22.75			
Diluted Earnings Per Share						



#### **Garima Bikas Bank Limited**

#### **Comparative Statement of Other Comprehensive Income**

For the year ended 31 Ashad 2078

Particulars	Notes	As per Unaudited	As per Audited	As per Aud	ited	Reasons for Variance
		2077-78	2077-78	In Amount	%	_
Profit for The Period		825,288,157	836,317,904	(11,029,747)	(1.34)	
Other Comprehensive Income, Net Of Income Tax						
A) Items That Will not be Reclassified to Profit or Loss						
<ul> <li>Gains/(Losses) from Investment in Equity Instruments Measured at Fair Value</li> </ul>		207,011,473	262,214,304	(55,202,830)	(26.67)	Due to calculation of the current year PMS investment at cost
Gains/(Losses) on Revaluation			-	-		
Acturial Gain/(Losses) on Defined Benefit Plans		-	6,591,183	(6,591,183)		After report adjustment
<ul> <li>Income Tax Relating to Above Items</li> </ul>		(62,103,442)	(80,641,646)	18,538,204	(29.85)	Tax impact of above
Net Other Comprehensive Income That Will not be Reclassified to Profit or Loss		144,908,031	188,163,841	(43,255,809)	(56.52)	
B) Items That are or May be Reclassified to Profit or Loss			-	-		
• Gains/(Losses) on Cash Flow Hedge			-	-		
<ul> <li>Exchange Gains/(Losses)(Arising from Translating Financial Assets of Foreign Operation)</li> </ul>			-	-		
Income Tax Relating to Above Items			-	-		
Reclassify to Profit or Loss			-	-		
Net Other Comprehensive Income That are or May be Reclassified to Profit or Loss		-	-	-	-	
C) Share of Other Comprehensive Income of Associate Accounted as per Equity Method			-	-		
			-	-		
Other Comprehensive Income for the Period, Net of Income Tax		144,908,031	188,163,841	(43,255,809)	(56.52)	
Total Comprehensive Income For The Period		970,196,188	1,024,481,745	(54,285,557)	(57.85)	
			-			
Total Comprehensive Income Attributable to :		-	-			
Equity Holders of the Bank		970,196,188	1,024,481,745	(54,285,557)	(5.60)	
Non-Controlling Interest		-	-	(0)	(52.26)	
Total Comprehensive Income for the Period		970,196,188	1,024,481,745	(54,285,557)	(57.85)	



#### Garima Bikas Bank Limited Major Financial Indicators Of Last 5 Years

S.N.	Doubleslave	Indicators			Fisical Years		
S.N.	Particulars	Indicators	73/74	74/75	75/76	76/77	77/78
1	Net Profit/total income	%	20.82	16.51	14.92	11.44	13.48
2	Earning per share	Rs	15.83	17.43	21.32	17.82	22.75
	Basic earning per share	Rs	15.83	17.43	21.32	17.82	22.75
	Diluted earning per share	Rs	-	-	-	-	-
3	Market price per share	Rs	296	218	224	223	544
4	Price/Earning Ratio	Times	18.69	12.51	10.51	12.51	23.91
5	Dividend on bonus per share	Rs	15	10	16	13.50	16
6	Cash dividend	Rs	0	3.75	0.84	0.71	0
7	Interest income/Loan & Advances	%	12.48	14.96	12.92	12.11	10.14
8	Employee Expenses/Total operating expenses	%	49.76	54.12	57.84	56.54	52.37
9	Employee Expenses/Total deposit & borrowing	%	0.79	0.73	0.69	0.61	0.77
10	Exchange income/total income	%	-	-	-	-	-
11	Staff bonus/Total employee expenses	%	34.42	26.29	22.81	18.59	26.98
12	Net Profit/Loan & Advances	%	2.69	2.34	2.09	1.64	1.54
13	Net Profit/Total Assets	%	0.02	0.02	1.53	1.15	1.15
14	Total Loans & advances/Total deposit	%	89.51	88.83	85.83	77.77	82.04
15	Total operating expenses/Total assets	%	1.70	1.72	0.80	0.75	0.62
16	Capital Adequacy Ratio						
	(a) Core Capital	%	23.74	17.68	13.35	12.62	10.18
	(b) Supplementary Capital	%	1.25	1.15	1.09	1.25	1.25
	(c) Total Capital Fund	%	24.99	18.84	14.44	13.87	11.43
17	Cash Reserve Ratio(CRR)	%	6.22	5.87	4.06	3.94	3.46
18	NPAs/Total Loan & advances	%	0.24	0.27	0.2	0.79	0.72
19	Base Rate	%	12.5	12.41	11.09	9.31	8.17
20	Weighted Average Interest Rate Spread	%	6.34	5.98	4.81	4.95	4.5
21	Book net worth	Amount	2,828,367,435	3,167,313,204	3,790,513,158	4,346,602,325	5,348,072,329
22	Total Shares	Number	22,042,435	25,348,800	27,883,680	32,386,894	3,675,913
23	Total Employees	Number	433	548	719	823	933
24	Others						
	Per employee business	Rs	63,520,073	73,124,531	85,636,835	97,609,622	129,186,409
	employee expenses/Total income	%	13.12	10.99	10.65	9.73	8.24



#### 5. Disclosures and Additional Information

#### 5.1 Risk Management

Risk Management structure of the Bank has set clear separation between business function and risk management function. Accordingly, the Bank has set up a separate Risk Management Department. The department oversees the risk that arise out of daily business operation as well as on periodic basis and are put to the oversight of Top Management, Risk Management Committee and the Board to discuss the reports thereon and issue instructions as appropriate.

#### i. Risk Management Committee

Board of Directors is the apex and supreme authority of the Bank and is responsible to frame and implement robust policies and framework for effective compliance of regulation and direction issued by the regulatory authority. The board understands the nature of risk of the bank, and periodically reviews reports on risk management, including policies and standards, stress testing, liquidity and capital adequacy through the reporting by the Risk Management Committee and the Asset-Liabilities Management Committee.

Pursuant to the NRB directive on corporate governance, the Bank has established Risk Management Committee with well-defined terms of reference in line the NRB directive. The committee supervise overall risk management of the Bank broadly classified as liquidity risk, market risk, operational risk and credit risk.

#### ii. Risk Governance

Bank has prepared and implemented policies and procedures to mitigate the risk at enterprises level arising to the bank and has inculcated risk culture among the employees by establishing ownership mentality, capacity building programs, well defined job responsibilities and inhabiting good ethical culture.

Through its Risk Management Framework, the Bank seeks to efficiently manage credit, market and liquidity risks which arise directly through the Bank's commercial activities as well as operational, regulatory and reputational risks which arise as a normal consequence of any business undertaking.

The Assets and Liabilities Committee is responsible for the management of capital and establishment of, and compliance with, policies relating to balance sheet management, including management of liquidity, capital adequacy and structural foreign exchange and interest rate exposure and tax exposure.

The bank's risk governance structure is such that the responsibility for maintaining risk within the banks risk blanket is cascaded down from the Board to the appropriate functional, client business, senior management and committees. Information regarding material risk issues and compliance with policies and standards is communicated through the business, functional, senior management and committees.

#### iii. Internal Control

The Board is responsible for ensuring the Bank has appropriate internal control framework in place that supports the achievement of the strategies and objectives. The various functions of the Bank should be looked upon with a view to establish a proper control mechanism is in place during expansion and growth which enables it to maximize profitable business opportunities, avoid or reduce risks which can cause loss or reputational damage, ensure compliance with applicable laws and regulations and enhance resilience to external events.

The effectiveness of the Company's internal control system is reviewed regularly by the Board, its Committees, Management and Internal Auditors.

The Internal Audit monitors compliance with policies/standards and the effectiveness of internal control structures across the Bank through regular audit, special audit, information system audit, Off Site review. The audit observations are reported to the Management for initiating immediate corrective measures. Internal Audit reports are periodically forwarded to the Audit Committee for review and the committee issues appropriate corrective action in accordance with the issue involved to the management.

#### 5.1.1 Credit Risk

Credit risk is the probability of loss of principle and reward associated with it due to failure of counterparty to meet its contractual obligations to pay the Bank in accordance with agreed terms. The Credit Risk Monitoring and Reporting Framework/ have been prepared in order to mitigate/ minimize the credit risk of the Bank through appropriate monitoring and reporting framework established within the Bank.

Bank has implemented various System/ Policies/ Procedures/ Guidelines for the effective management of Credit Risk. For the purpose of assessment of credit risk of the bank, following activities were carried out:



- Current system/policies/procedures/ guidelines formulated were gone through;
- Actual Exposure of credit limit product wise, segment wise were checked periodically;
- Review of various reports prepared by the Departments such as Loan Utilization Report, Loan Overdue Report, Loan Report, NRB reports.

Credit Risk Management is ultimately the responsibility of the Board of Directors Hence Overall strategy as well as significant policies has to be reviewed by the board regularly. Further, Top Management is responsible for implementing the bank's credit risk management strategies and policies and ensuring that procedures are put in place to manage and control credit risk and the quality of credit portfolio in accordance with these policies.

#### 5.1.2 Market Risk

Market risk is the risk that the fair value or future cash flows of a financial instrument will fluctuate because of changes in market prices. Market risk comprises three types of risk: foreign exchange rates (currency risk), market interest rates (interest rate risk) and market prices (price risk).

#### i. Currency Risk:

Foreign exchange risk is the potential for the Bank to experience volatility in the value of its assets, liabilities and solvency and to suffer actual financial losses as a result of changes in value between the currencies of its assets and liabilities and its reporting currency.

#### ii. Interest Rate Risk

Interest rate risk is the risk that the fair value or future cash flows of a financial instrument will fluctuate because of changes in market interest rates.

#### iii. Price Risk

Price risk is the risk that the fair value or future cash flows of a financial instrument will fluctuate because of changes in prices (other than those arising from interest rate risk or currency risk), whether those changes are caused by factors specific to the individual financial instrument or its issuer, or by factors affecting all similar financial instruments traded in the market.

The Company's equity price risk exposure relates to financial investment held at FVTOCI, whose values fluctuate as a result of changes in market prices.

#### 5.1.3 Liquidity Risk

Bank recognize Market Risk as the possibility for loss of earnings or economic value to the Bank caused due to adverse changes in the market level of interest rates or prices of securities (equity), foreign exchange rates and commodity price fluctuation, as well as the volatilities, of those prices. While Liquidity risk is chances of failure of a bank to meet obligations as they become due. Effective liquidity risk management helps ensure the Bank's ability to meet its obligations as they fall due without adversely affecting the Bank's financial condition and reduces the probability of developing of an adverse situation.

Liquidity risk is defined as the risk that the Bank will encounter difficulty in meeting obligations associated with financial liabilities that are settled by delivering cash or another financial asset. Liquidity risk arises because of the possibility that the Bank might be unable to meet its payment obligations when they fall due as a result of mismatches in the timing of the cash flows under both normal and stress circumstances. Such scenarios could occur when funding needed for illiquid asset positions is not available to the Bank on acceptable terms. To minimize this risk, management has arranged for diversified funding sources in addition to its core deposit base and adopted a policy of managing assets with liquidity in mind and monitoring future cash flows and liquidity on a daily basis. The Bank has developed internal control processes and contingency plans for managing liquidity risk. This incorporates an assessment of expected cash flows and the availability of high grade collateral which could be used to secure additional funding as required.



#### **5.2 Capital Management**

#### **5.2.1Qualitative disclosures**

The Capital Adequacy calculation is mainly guided by the Capital Adequacy Framework 2007 (Updated July 2008) as published by Nepal Rastra Bank. The Bank has formulated the "Internal Capital Adequacy Assessment Process which has been approved by the Board of Directors. The ICAAP is a system of sound, effective, and complete strategies and processes that allows the Bank to assess and maintain, ongoing basis, the amounts, types and distribution of internal capital that the Bank considers adequate to cover the nature and level of risk to which the Bank is or might be exposed to.

#### **5.2.2 Quantitative disclosures**

#### a) Capital Structure and Capital Adequacy

#### i. Tier 1 capital and a breakdown of its components

Amount in 000'

S.N	Particulars	2077/78	2076/77
A	Core Capital (Tier 1)	5,014,862	4,256,413
1	Paid up Equity Share Capital	3,675,912	3,238,689
2	Irredeemable Non-cumulative preference shares	-	-
3	Share Premium	97	97
4	Proposed Bonus Equity Shares		
5	Statutory General Reserves	746,699	579,436
6	Retained Earnings	624,267	470,305
7	Un-audited current year cumulative profit/(loss)		-
8	Capital Redemption Reserve		
9	Capital Adjustment Reserve		
10	Dividend Equalization Reserves		
11	Other Free Reserve		13,576
12	Less: Goodwill		
13	Less: Deferred Tax Assets		13,576
14	Less: Fictitious Assets		
15	Less: Investment in equity in licensed Financial Institutions		
16	Less: Investment in equity of institutions with financial interests		
17	Less: Investment in equity of institutions in excess of limits		
18	Less: Investments arising out of underwriting commitments		
19	Less: Reciprocal crossholdings		
20	Less: Purchase of land & building in excess of limit and unutilized	32,114	32,114
21	Less: Other Deductions		



#### ii) Tier 2 capital and a breakdown of its components

Amount in 000'

S.N	Particulars	2077/78	2076/77
В	Supplementary Capital (Tier 2 )616458.15eligible only	821,135	448,659
1	Cumulative and/or Redeemable Preference Share		
2	Subordinated Term Debt		
3	Hybrid Capital Instruments		
4	General loan loss provision	820,867	448,395
5	Exchange Equalization Reserve	267	263
6	Investment Adjustment Reserve		
7	Asset Revaluation Reserve		
8	Other Reserves		

#### iii) Total Qualifying Capital

Amount in 000'

S.N	Particulars	2077/78	2076/77
1	Core Capital (Tier 1)	5,014,862	4,256,413
2	Supplementary Capital (Tier 2)	616,458	421,885
	Total	5,631,320	4,678,298

#### iv) Total Risk Weighted Exposures

Amount in 000'

RISK WEIGHTED EXPOSURES	2077/78	2076/77
Risk Weighted Exposure for Credit Risk	46,758,523	31,298,046
Risk Weighted Exposure for Operational Risk	2,534,722	2,430,157
Risk Weighted Exposure for Market Risk	1,974	1,617
Total Risk Weighted Exposures (Before adjustments of Pillar II)	49,295,219	33,729,821
Adjustments under Pillar II		
Total Risk Weighted Exposures (After Bank's adjustments of Pillar II)	49,295,219	33,729,821

#### v) Total Capital Adequacy Ratios

CAPITAL ADEQUACY RATIOS	2077/78	2076/77
Tier 1 Capital to Total Risk Weighted Exposures (After Bank's adjustments of Pillar II)	10.17%	12.62%
Tier 1 and Tier 2 Capital to Total Risk Weighted Exposures(After Bank's adjustments of Pillar II)	11.42%	13.87%

#### Summary of the bank's internal approach to assess the adequacy of its capital to support current and future activities, if applicable;

The bank also takes into consideration these risk factors during assessment of ICCAP. The bank's internal Capital Adequacy Assessment Process (ICCAP) involves assessment of actual capacity of the Bank, additional capital requirement in relation to the existing risk profile of the bank and additional capital requirement in relation to the business growth of the bank.

#### Compliance with external requirement

The bank has complied with the externally imposed capital requirements during the reporting period.



#### **5.3 Classification of Financial Assets & Financial Liabilities**

Figure in NPR

Financial Assets	Amortized Cost	Fair value through other comprehensive income	Fair value through profit or loss	Total
Cash in hand	956,385,925			956,385,925
Balances with B/FIs	4,691,201,469			4,691,201,469
Money at call and short notice	-			-
Interbank placement	-			-
Balance at NRB	2,154,426,998			2,154,426,998
Derivative financial instrument				-
Loans & Advances	53,661,918,334			53,661,918,334
Government bonds	5,047,962,597			5,047,962,597
Government treasury bills	4,753,572,256			4,753,572,256
Equity investments		671,626,622		671,626,622
Other assets	516,260,286			516,260,286
Total Financial Assets	71,781,727,865	671,626,622	-	72,453,354,487

		Fair value through pro	ofit or loss (FVTPL)	
Financial Liabilities	Amortized Cost	Held for trading	Designated at FVTPL	Total
Deposits from customers	63,902,087,200			63,902,087,200
Due to Banks & Financial Institutions	2,309,707,201			2,309,707,201
Due to Nepal Rastra Banks	631,516,408			631,516,408
Debt Securities	-			-
Employee related liabilities	182,965,575			182,965,575
Bills payable	10,794,475			10,794,475
Creditors and accruals	18,909,392			18,909,392
Interest payable on deposit	230,979,749			230,979,749
Interest payable on borrowing	-			-
Unpaid Dividend	12,814,124			12,814,124
Liabilities under Finance Lease	-			-
Other liabilities	234,187,529			234,187,529
Total Financial Liabilities	64,836,567,652	-	-	64,836,567,652



lending,

sector

deprived

retail lending,

and

# 5.4 Operating Segment Information

# **General Information**

a) The bank has categorized its segment on the basis of presence in the geographical provinces of the country.

b) Each segment provides banking services such as corporate various deposit products and transaction banking services.

# 2. Information about Profit or Loss, Assets & Liabilities

Particulars	Province1	%	Province 2	%	Province 3	%	Province 4	%	Province 5	%	Province 6	%	Province 7	%	Total
Revenue from External Customers	693,179,697	8.81%	112,037,120	1.42%	3,303,701,511	42.00%	2,108,811,046	26.81%	1,457,300,640	18.53%	53,179,426	0.68%	138,102,659	1.76%	7,866,312,099
Intersegment Revenues	(164,181,391)		(21,494,066)		(175,373,861)		479,713,994		(69,961,352)		(13,101,391)		(35,601,933)		1
Net Revenue	528,998,306	6.72%	90,543,055	1.15%	3,128,327,649	39.77%	2,588,525,040	32.91%	1,387,339,288	17.64%	40,078,035	0.51%	102,500,726	1.30%	7,866,312,099
Interest Revenue	482,745,181	8.82%	75,022,417	1.37%	1,781,914,775	32.57%	1,835,388,947	33.55%	1,168,612,417	21.36%	36,346,016	%99:0	91,075,966	1.66%	5,471,105,719
Interest Expenses	126,057,930	3.61%	29,266,258	0.84%	1,477,588,695	42.36%	1,289,109,947	36.96%	538,624,917	15.44%	7,503,273	0.22%	20,079,147	0.58%	3,488,230,166
Net Interest Revenue	356,687,251	17.99%	45,756,160	2.31%	304,326,081	15.35%	546,278,999	27.55%	629,987,499	31.77%	28,842,743	1.45%	70,996,819	3.58%	1,982,875,553
Depreciation and Amortization	9,503,392	10.69%	3,250,923	3.66%	38,167,684	42.93%	18,586,567	20.91%	14,988,378	16.86%	823,172	0.93%	3,582,596	4.03%	88,902,711
Segment Profit/ (Loss)	114,406,380	9.55%	(7,297,787)	-0.61%	(191,610,076)	-15.99%	840,789,417	70.18%	423,693,975	35.37%	9,118,421	%9/.0	8,913,124	0.74%	1,198,013,454
Impairment Of Assets	41,316,587	10.16%	16,256,299	4.00%	193,007,115	47.46%	72,872,622	17.92%	66,729,736	16.41%	4,683,605	1.15%	11,815,822	2.91%	406,681,786
Segment Assets	5,647,685,493	7.74%	1,674,611,782	2.30%	33,740,257,101	46.25%	18,292,235,553	25.08%	11,974,222,286	16.41%	456,646,647	0.63%	1,161,898,082	1.59%	72,947,556,943
Segment Liabilities	2,743,155,155		957,081,749		25,793,564,872		26,000,763,531		11,392,102,340		212,126,159		500,690,808		67,599,484,614



#### 3. Measurement of operating segment profit or loss, assets & liabilities

The transaction between the branches are charged at the price decided by the bank's management on time to time basis. The pricing mechanism is periodically reviewed by the management.

Revenue	
Total revenues for reportable segments	7,866,312,099
Other revenues	0
Elimination of intersegment revenues	0
Entity's Revenue	7,866,312,099

Profit or loss	
Total profit or loss for reportable segments	1,198,013,454
Other profit or loss	0
Elimination of intersegment profits	0
Unallocated amounts:	0
Profit before income tax	1,198,013,454

Assets	
Total assets for reportable segment	72,947,556,943
Other assets	0
Unallocated amounts	0
Entity's assets	72,947,556,943

Liabilities	
Total liabilities for reportable segments	67,599,484,614
Other liabilities	0
Unallocated liabilities	0
Entity's liabities	67,599,484,614

#### 5. Information about products and services

Revenue from each type of product and services described in pint no. 1(b) above.

- a) Loans & Advances
- b) Fees & Commission income.

#### 6. Information about geographical areas

Revenue from following geographical areas.

Domestic	Amount
Province 1	693,179,697
Province 2	112,037,120
Province 3	3,303,701,510
Province 4	2,108,811,045
Province 5	1,457,300,639
Province 6	53,179,426
Province 7	138,102,659
Foreign	0
Total	7,866,312,099



#### 7. Information about major customers

Total revenue from any single external customer does not amount to 10 percent or more of the bank's revenue.

#### 5.5 Share Options and share based payment

The bank does not have any share option and share based payment.

#### 5.6 Contingent Liabilities & Commitment

#### **Contingent Liabilities**

Where the Bank undertakes to make a payment on behalf of its customers for guarantees issued for which an obligation to make a payment has not arisen at the reporting date, those are included in these financial statements as contingent liabilities.

#### **Commitment**

Where the Bank has confirmed its intention to provide funds to a customer or on behalf of a customer in the form of loans, overdrafts, future guarantees, whether cancellable or not and the Bank has not made payments at the reporting date, those instruments are included in these financial statements as commitments. Details of contingent liabilities and commitments are given in note 4.28.

#### 5.7 Related Party Disclosures

Following has been identified as Related Parties for Bank under NAS 24 Related Parties:

- a. Directors
- b. Key Management Personnel of the Bank
- c. Relatives of Directors and Key Managerial Personnel

FY 2077-78	FY 2076-77	FY 2075-76
Directors		
Mr. Shyam Prasad Basyal	Mr. Chandrakanta Baral	Mr. Chandrakanta Baral
Dr. Anand Prasad Shrestha	Dr. Anand Prasad Shrestha	Dr. Anand Prasad Shrestha
Mr. Deependra Shrestha	Mr. Shyam Prasad Basyal	Mr. Shyam Prasad Basyal
Mr. Bimal Pandey	Mr. Bimal Pandey	Mr. Bimal Pandey
Mrs. Saraswoti Pathak	Dr. Bhupendra Bahadur Khadka	Dr. Bhupendra Bahadur Khadka
Mr. Sanjeev Dhakal	Mr. Sanjeev Dhakal	Mr. Sanjeev Dhakal
Mr. Kunja Raj Thapa	Mr. Kunja Raj Thapa	Mr. Kunja Raj Thapa
<b>Key Managerial Personnel</b>		
Mr. Govinda Prasad Dhakal	Mr. Govinda Prasad Dhakal	Mr. Govinda Prasad Dhakal
Mr. Madhav Prasad Upadhyay	Mr. Madhav Prasad Upadhyay	Mr. Madhav Prasad Upadhyay

Note: Mr. Chandrakanta Baral & Dr Bhupendra Bahadur Khadka were directors up to the date 2077.10.30.



Transaction	during	the	Year

Particulars	2077-78	2076-77	2075-76
Directors			
Directors Sitting Fees	14,03,000	994,500	860,000
Interest Paid to directors on deposits	5,18,686	1,102,323	3,312,446
Other directors' expenses (if any)	12,43,013	1,542,505	1,542,505
Total	3,164,699	3,639,328	5,714,951
Key Management Personnel			
Remuneration and Benefit Paid	17,668,519	16,105,547	14,709,707
Post-Retirement Benefits	-	-	-
Other Long-term Benefits	-	-	-
Borrowing during the year			4,000,000
Interest on Borrowing	275,903	268,272	84,806
Interest on account balances	18,332	15,862	43,390
Other transactions benefits if any	-	-	-
Total	17,962,755	16,389,681	18,837,903

Particulars	2077-78	2076-77	2075-76
Directors Deposits	25,776,086	41,744,522	31,080,114
KMP Deposits	250,475	166,455	139,556
Borrowings	8,935,000	8,935,000	4,935,000
Other Receivable payables if any	-	-	-
Total	34,961,561	50,845,977	36,154,670

#### **Reporting Date Balances**

#### 5.8 Merger & Acquisition

GBBL was in process of acquiring Sahara Bikas Bank Limited during the year. For the acquisition process final approval for the acquisition was received on 2078.05.06 from Nepal Rastra Bank and Extraordinary General Meeting was held on 2078.07.01. Moreover, joint transaction with Sahara Bikas Bank was commenced from 2078-07-28.

Bank has made an agreement with KCL Astute Capital Limited to make an investment on substantial equity portion of KCL Astute Capital Limited.

#### 5.9 Additional disclosures of non-consolidated entities

Not applicable.

#### **5.10 Events after Reporting Date**

Events after the reporting date are those events, favorable and unfavorable, that occur between the reporting date and the date when the financial statements are authorized for issue. The acquisition process of Sahara Bikas Bank Limited has been completed on 2078.07.28.

All material and important events that occurred after the reporting date have been considered and appropriate disclosures have been made in line with NAS 10 – "Events After the Reporting Period".

#### **5.11 Other Disclosures:**

#### a) Loans & Advances Extended to Promoters

The Bank has not extended any loans to promoters during the year.



#### b) Staff Skill Development Fund

In accordance with the Directive No. 6, the Bank is required to spend at least 3% of the previous year employee expenses for the employee training and skill development. For the compliance of this regulation, the Bank during the current financial year has incurred the following amount for employee training and skill development:

Particulars	Ashad end 2078
Opening Staff Skill Development Fund	-
3% of the previous year employee expenses as per previous year financials	10,636,676.16
Total amount incurred for employee training and skill development program	1,288,323.50
Excess/(Deficit) amount incurred for employee training and skill development program	(9,348,352.66)
Staff Skill Development Fund carried forward to next year	-

The deficit amount has not been carried forward as the Central Bank has suspended the said provision for current year.

#### c) Corporate Social Responsibility Fund

Clause 13 of the NRB Directive No.6. requires the Bank to allocate 1% of its net profit to the corporate social responsibility fund and spent the same for the social causes. The details of the movement of the Corporate Social Responsibility Fund is presented below:

Particulars	Ashad end 2078
Opening Corporate Responsibility Fund	5,772,558
Less: Amount incurred from CSR fund during the year	(3,766,510)
Add: Amount Allocated to CSR fund from Current year net Profit	8,363,179
CSR Fund Available for next financial Year	10,369,227

#### d) Unpaid Dividend

The following unpaid dividend amount has remained outstanding as at the reporting date:

Particulars	Ashad end 2078	
Above 5 Years	6,920,485.80	
Below 5 Years	5,893,638.59	
Total Unpaid Dividend	12,814,124.39	

#### e) Earning Per Share

The earnings per share calculated on the basis of the provision of NAS 33, Earnings per Share is as follows:

Particulars	Ashad end 2078
Profit attrtibutable to ordinary shareholders	836,317,904
Number of Ordinary Shares at the year End (Face Value NPR 100/-)	36,759,125
Basic earnings per equity Share	22.75

#### f) Proposed Dividend

The board of the bank has proposed stock dividend amounting NRs. 620,166,293.44 out of the retained earnings & share premium of Garima Bikas Bank Limited by passing the resolution in the 270th Board Meeting, held on 22nd of Poush 2078. The payment is subject to the approval from Nepal Rastra Bank and shareholders of the bank at Annual General Meeting.

Furthermore, according to the acquisition agreement between Garima Bikas Bank & Sahara Bikas Bank Limited the same rate of dividend has been proposed which equals to 16% of the paid of share capital accumulating the retained earnings & share premium of the Garima Bikas Bank Limited & The Then Sahara Bikas Bank Limited to the shareholders of Garima Bikas Bank Limited & The Then Sahara Bikas Bank Limited. The joint transaction was started from 28th of Kartik 2078 after the successful acquisition of Sahara Bikas Bank Limited.

#### g) Non Banking Assets

Non-Banking Assets are the assets obtained as security for loans & advances and subsequently taken over by the bank



in the course of loan recovery. Such assets are booked at fair market value or total amount due from the borrower, whichever is lower. The NBA of the bank consists of Nrs. 7,765,770.51 of Upa Kumari Shrestha who was loanee of Biratnagar branch. The bank has following Non-Banking Assets as on the date of financial statement.

Particulars	Ashad end 2078
Opening Balance	-
Addition/(Disposal) during the Year	7,765,771
Net Changes in fair value during the year	-
Adjustment/Transfer	-
Net Amount	7,765,771

Further, the NBA has been already settled during the fiscal year 2078-79.

#### h) Interest Capitalization

Interest accrued has not been capitalized during this year.

#### i) Loan Write off

There has been no any loans written of during this year.

#### j) Forbearance/relaxation

The impact of COVID-19 on people, communities and businesses across the world have been far-reaching and the Bank is no exception. Swift measures adopted by the Government and the Central Bank to revive the economy through comprehensive and co-ordinated support measures have accelerated business recovery. Despite the challenging environment posed by COVID-19 impact, the Bank has maintained the asset quality of its lending portfolio. Further, the Bank has been proactively assessing the impact of COVID-19 on its asset quality, profitability and capital adequacy and has taken the required measures as the circumstance demands. However, the future direct and indirect impact of COVID-19 on the Bank businesses, results of operations, financial position and cash flows remains uncertain. The bank has abided by the directives issued by central bank and has continued to provide enhancement of working capital and term loan as below during the fiscal year;

Dauticulaus	As of Ashad end 2078		
Particulars	No of Costumers	Amount (NRs.)	
Accrued Interest Received after Ashad end 2078 till 15 Bhadra 2078	Not Opted	-	
Additional 0.3% Loan Loss Provision created on Pass Loan Portfolio	36956	152,526,737	
Extension of moratorium period of loan provided to Industry or Project under construction	NA	NA	
Restructured/Rescheduled Loan with 5% Loan Loss Provision	461	350,082,000	
Enhancement of Working Capital Loan by 20% to COVID affected borrowers	349	316,362,250	
Enhancement of Term Loan by 10% to COVID affected borrowers	112	31,463,911	
Expiry Date of additional 20% Working Capital Loan (COVID Loan) extended for upto 1 year with 5% provisioning	NA	NA	
Expiry Date of Additional 10% Term Loan (COVID Loan) extended for upto 1 year with 5% provisioning	NA	NA	
Time Extension provided for repayment of Principal and interest for upto two years as per clause 41 of NRB Directives	NA	NA	

The refinance & business continuity loan detail is as follows:

	As of Ashad end 2078		
Particulars	No of Costumers	Amount (NRs.)	
Refinance Loan	322	633,000,000	
Business Continuity Loan	-	-	



The subsidized loans detail is as follows:

Doublesdaye	As of Ashad end 2078			
Particulars	No of Costumers	Amount (NRs.)		
Subsidized Loan	2223	3,507,710,000		

The bank has complied all the COVID related circulars of Central Bank.

#### k) Disclosure on Accrued Interest Received after Ashad end 2078 till 15 Bhadra 15 2078

The bank has accrued interest of NRs 174,798,433.19 as on Ashad end 2078. The central bank has provided relaxation of not creating the regulatory reserve up to the amount of accrued interest received after Ashad end 2078 till Bhadra 15,2078. The bank has not opted the relaxation of the provision provided vide NRB circular and has created the regulatory reserve of the accrued interest as on Ashad end 2078. Till Bhadra 15 2078 the accrued interest received after Ashad end 2078 was NRs. 82,644,156.01

#### I) Disclosure on increase in Profitability and EPS

During the year under review the financial position of the bank increased by 45.04% with the increment of 53.65% on loans & advances and 46.49% on the deposit liabilities as a result of the high demand on the credit followed by better deposit creation. Similarly, the profitability of the Bank improved by 46.27% as the interest incomes and non-interest income rose by 15.57% and 126.81% respectively. The gain on sale of the investment securities remains major contributory in the healthy growth on the non interest income which is reflected in Notes 4.34.

#### m) Non-Performing Assets

The bank's non-performing assets ratio stood at 0.72% as on balance sheet date. The total non-performing assets and loan loss provision related to non-performing assets as per NRB directives is as below:

Particulars	Loan Amount	Provision	%	Category
Bad	53,913,446	53,913,446	0.10%	Non-Performing Assets
Doubtful	59,422,030	29,711,015	0.11%	Non-Performing Assets
Substandard	277,753,202	69,438,301	0.51%	Non-Performing Assets
Watchlist	3,085,752,638	154,287,632	5.68%	Performing Assets
Good	50,842,245,782	665,859,533	93.60%	Performing Assets
Total	54,319,087,098	973,209,926	100.00%	

#### n) Components of Regulatory Reserve

Regulatory Reserve is the statutory reserve made as per Directive No 4 of the Nepal Rastra Bank. The regulatory reserve comprises of the interest income recognized against interest receivables, difference in loan loss provision as per NRB directive & impairment on loan and advances as per NFRS, amount equal to deferred tax assets, actuarial loss recognized in other comprehensive income, difference in provision on investment securities as per Directive No 8 and as per NFRS amount on the non-banking assets recognized and other adjustment occurred as a result of NFRS conversion.

Fiscal Year	Interest Receivable	Short Loan loss provision on NBA	Deferred tax Asset	Acturial Loss Recognized	Fair Value loss recognised in OCI	Total
Opening Balance As on 1st Shrawan 2075	51,341,041		18,783,586	6,179,752	12,995,984	89,300,365
Changes in FY 2075/76	(35,454,314)		2,506,550	5,103,719	4,949,475	(22,894,568)
Balance as on 31st Ashad 2076	15,886,727	-	21,290,136	11,283,472	17,945,460	66,405,796
Changes in FY 2076/77	21,075,502		(7,713,576)	7,140,702	(14,168,025)	6,334,602
Balance as on 31st Ashad 2077	36,962,230	-	13,576,559	18,424,175	3,777,434	72,740,399
Changes in FY 2077/78	65,351,258	4,892,435	(13,576,559)	(4,613,828)	(3,777,434)	48,275,870
Balance as on 31st Ashad 2078	102,313,488	4,892,435	-	13,810,346	0.00	121,016,270

o) The bank has entered into consortium agreement with Siddhartha Bank Limited for the loan investment in Parbat Painyunkhola Hydropower Company Private Limited on 2075.10.20. On fiscal year 2077-78 Rs 2,423,215.36 has been capitalized as interest income as per the provision of NRB directives & after due approval taken from the central bank by the lead bank.



#### **SAHARA BIKAS BANK LIMITED**

**Financial Statements** 



## G & G Associates Chartered Accountants

New Plaza, Putaisadak, P.O. Box 4204, Kathmandu-29, Nepal T: +977-01-4434985 E: info@gandg.com.np

PAN No.: 301216742

#### INDEPENDENT AUDITOR'S REPORT TO THE SHAREHOLDERS OF SAHARA BIKAS BANK LTD.

#### Report on the Audit of the Financial Statements

#### Opinion

We have audited the financial statements of Sahara Bikas Bank Ltd. (the 'Company'), which comprise the Statement of Financial Position as at Ashadh 31, 2078, Statement of Profit or Loss, Statement of Other Comprehensive Income, Statement of Changes in Equity, Statement of Cash Flows for the year then ended, and notes to the financial statements, including a summary of significant accounting policies.

In our opinion, the accompanying financial statements present fairly, in all material respects, the financial position of the company as at Ashadh 31, 2078 and its financial performance and its cash flows for the year then ended in accordance with Nepal Financial Reporting Standards (NFRSs).

#### Basis for opinion

We conducted our audit in accordance with Nepal Standards on Auditing (NSAs). Our responsibilities under those standards are further described in the Auditor's Responsibilities for the Audit of the Financial Statements section of our report. We are independent of the company in accordance with the ICAN's Handbook of Code of Ethics for Professional Accountants together with the ethical requirements that are relevant to our audit of the financial statements in Nepal, and we have fulfilled our other ethical responsibilities in accordance with these requirements. We believe that the audit evidence we have obtained is sufficient and appropriate to provide a basis for our opinion.

#### **Key Audit Matters**

Key audit matters are those matters that, in our professional judgement, were of most significance in our audit of the financial statements of the current period. These matters were addressed in the context of our audit of the financial statements as a whole, and in forming our audit opinion thereon, and we do not provide a separate opinion on these matters. Our assessed key audit matters and how we addressed them are outlined below:

Key Audit Matters	Auditor's Response
i. Impairment of Loans & Advances	
Bank's policy regarding impairment of loans & advances has been described in Note 3.4 (f). As per para 58 of NAS 39, the Bank has assessed at the end of reporting period whether there is any objective evidence that the financial assets or group of financial assets measured at amortized cost is impaired, and in case such evidence existed, it has applied para 63 to determine the amount of impairment loss. However, as per carve out on para 58 of NAS 39, the Bank has assessed and measured impairment loss on loans and advances as the higher of amount derived as per norms prescribed by Nepal Rastra Bank for loan loss provision and amount derived as per para 63 of NAS 39.  Given the fact that the impairment of loans and advances under para 63 of NAS 39 require assessment of future cash flows and subsequent discounting to present value and impairment of loans and advances under NRB norms require assessment of various factors like overdue status along with other factors like utilization of loan, whereabouts of borrowers, etc. which has certain limitations regarding availability of accurate information, this is considered as key audit matters.	Our audit approach regarding impairment of loans and advance included:  Examination of loans and advance on sample basis including recovery  Testing the design, existence and operating effectiveness of internal controls on income recognition, loan classification and impairment  Testing controls on credit appraisal process  Assessment of control over mortgage and its calculation  We considered the process to be adequate.
ii. Information Technology	
The preparation of financial statement is highly dependent on various reports generated by Core	Our audit approach regarding Information Technology included:



### G&G Associates

Chartered Accountants

Banking System of bank. Adequate and appropriate IT controls are required to ensure that IT application processes the data as expected. Audit outcome is dependent on the extent of IT controls and systems, and accordingly the above areas are determined to be as key audit matter.

New Plaza, Putalisadak, P.O. Box 4204, Kathmandu-29, Nepal T : +977-01-4434985

E:info@gandg.com.np PAN No.: 301216742

- Testing the design, operation and effectiveness of IT control
- Understanding the data input and output system of CBS
- Review of output reports on sample basis and its validation with source

We considered the IT system and its control to be adequate.

**Emphasis on Matter** 

We draw your attention to note 5.9 of financial statement where it is explained about acquisition of Sahara Bikas Bank Limited by Garima Bikas Bank Limited. Our opinion is not modified in this matter.

#### Other Information

Management is responsible for the other information.

The other information comprises the financial or non-financial information included in the annual report, but does not include the financial statements and our auditor's report thereon. The annual report is expected to be made available for our review after the date of this auditor's report.

Our opinion on the financial statements does not cover the other information and we do not express any form of assurance conclusion thereon.

In connection with our audit of financial statements, our responsibility is to read the other information identified above when it becomes available and, in doing so, we will consider whether the other information is materially inconsistent with the financial statements or our knowledge obtained in the audit, or otherwise appears to be materially misstated.

When we read the annual report, if we conclude that there is a material misstatement therein, we are required to request management and those charged with governance to correct the material misstatement.

#### Responsibilities of Management and Those Charged with Governance for the financial statements

Management is responsible for the preparation and fair presentation of financial statements in accordance with NFRSs, and for such internal control as the directors determine is necessary to enable the preparation of financial statements that are free from material misstatement, whether due to fraud or error.

In preparing the financial statements, management is responsible for assessing the company's ability to continue as a going concern, disclosing, as applicable, matters related to going concern and using the going concern basis of accounting unless management either intends to liquidate the company or to cease operations, or have no realistic alternative but to do so.

Board of Directors are responsible for overseeing the Company's financial reporting process.

#### Auditor's responsibilities for the audit of the financial statements

Our objectives are to obtain reasonable assurance about whether the financial statements as a whole are free from material misstatement, whether due to fraud or error, and to issue an auditor's report that includes our opinion. Reasonable assurance is a high level of assurance, but is not a guarantee that an audit conducted in accordance with NSAs will always detect a material misstatement when it exists. Misstatements can arise from fraud or error and are considered material f, individually or in the aggregate, they could reasonably be expected to influence the economic decisions of users taken on the basis of these financial statements.

As part of an audit in accordance with NSAs, we exercise professional judgment and maintain professional skepticism throughout the audit. We also:

Identify and assess the risks of material misstatement of the financial statements, whether due to
fraud or error, design and perform audit procedures responsive to those risks, and obtain audit
evidence that is sufficient and appropriate to provide a basis for our opinion. The risk of not
detecting a material misstatement resulting from fraud is higher than for one resulting from error,
as fraud may involve collusion, forgery, intentional omissions, misrepresentations, or the override
of internal control.



## G & G Associates Chartered Accountants

New Plaza, Putalisadak, P.O. Box 4204, Kathmandu-29, Nepal T: +977-01-4434985

E: info@gandg.com.np PAN No.: 301216742

- Obtain an understanding of internal control relevant to the audit in order to design audit procedures that are appropriate in the circumstances, but not for the purpose of expressing an opinion on the effectiveness of the Company's internal control.
- (iii) Evaluate the appropriateness of accounting policies used and the reasonableness of accounting estimates and related disclosures made by management.
- iv)Conclude on the appropriateness of management's use of the going concern basis of accounting and, based on the audit evidence obtained, whether a material uncertainty exists related to events or conditions that may cast significant doubt on the Company's ability to continue as a going concern. If we conclude that a material uncertainty exists, we are required to draw attention in our auditor's report to the related disclosures in the financial statements or, if such disclosures are inadequate, to modify our opinion. Our conclusions are based on the audit evidence obtained up to the date of our auditor's report. However, future events or conditions may cause the Company to cease to continue as a going concern.
- v) Evaluate the overall presentation, structure and content of the financial statements, including the disclosures, and whether the financial statements represent the underlying transactions and events in a manner that achieves fair presentation.

We communicate with those charged with governance regarding, among other matters, the planned scope and timing of the audit and significant audit findings, including any significant deficiencies in internal control that we identify during our audit.

We also provide those charged with governance with a statement that we have complied with relevant ethical requirements regarding independence, and to communicate with them all relationships and other matters that may reasonably be thought to bear on our independence, and where applicable, related safeguards.

#### Report on Other Legal and Regulatory Requirements

On examination of the financial statements as aforesaid, we further report that:

- We have obtained all the information and explanations, which to the best of our knowledge and belief were necessary for the purpose for our audit.
- ii. The accounts and records of the Bank has been maintained as required by law.
- iii. Financial statements are in agreement with the books of account maintained by the Bank,
- IV. The capital fund, risk bearing fund and the provision for possible impairment of asset of the Bank are adequate as per the Directives issued by Nepal Rastra Bank.
- v. In our opinion and to the best of our information and according to the explanation given to us, the Board of Directors, the representative or any employee of the Bank has not acted contrary to the provision of law relating to accounts nor caused direct loss or damage to the Bank deliberately or acted in a manner that would jeopardize the interest and security of the Bank.
- vi. The operations of the Bank were within its jurisdiction.
- vii. The Bank has not acted in a manner to jeopardize the interest and security of the depositors and investors.
- viii. The Bank has a centralized core accounting system. The details received from branches of the Bank, though are independently not audited, were adequate for the purpose of our audit, and
- Ix. We have not come across any fraudulence in the accounts, so far as it appeared from our examination of the book of accounts.

CA Anish Gyawali

Partner G & G Associates, Chartered Accountants

UDIN :

220106CA01ZZZE8LAL

Place :

Kathmandu

Date :

2078/09/22



Malangwa, Sarlahi

#### **Statement of Financial Position**

As on Ashad 31, 2078

Particulars	Notes	31 Ashad 2078	31 Ashad 2077
Assets			
Cash & Cash Equivalent	4.1	445,210,064	346,021,781
Due From Nepal Rastra Bank	4.2	54,432,583	39,946,798
Placement with Bank and Financial Institutions	4.3	-	-
Derivative Financial Instruments	4.4	-	-
Other Trading Assets	4.5	-	-
Loan & Advances to B/FIs	4.6	-	-
Loans and Advance to Customers	4.7	918,301,932	699,412,394
Investment Securities	4.8	-	-
Current Tax Assets	4.9	-	-
Investment in Subsidiaries	4.10	-	-
Investment in Associates	4.11	-	-
Investment Property	4.12	-	-
Property & Equipment	4.13	14,914,474	5,192,571
Goodwill and Intangible Assets	4.14	497,249	626,438
Deferred Tax Assets	4.15	8,994,494	2,120,620
Other Assets	4.16	5,347,433	7,795,548
Total Assets		1,447,698,230	1,101,116,150
		., , ,	1,101,110,120
Liabilities			
Due to Bank & Financial Institutions	4.17	-	_
Due to Nepal Rastra Bank	4.18	-	_
Derivative Financial Instruments	4.19	-	_
Deposits From Customers	4.20	1,100,942,853	853,876,473
Borrowing	4.21	-	-
Current Tax Liabilities	4.9	6,580,500	5,998,236
Provisions	4.22	2,152,616	3,013,623
Deferred Tax Liabilities	4.15	_,.5_,6.6	-
Other Liabilities	4.23	21,514,464	19,486,989
Debt Securities Issued	4.24	,,	-
Subordinated Liabilities	4.25	_	_
Total Liabilities	11.23	1,131,190,432	882,375,321
		1,101,100,102	002,0,0,021
Equity			
Share Capital	4.26	272,270,604	180,155,734
Share Premium	20	6,668,252	2,990,905
Retained Earning		4,874,751	14,621,720
Reserves	4.27	32,694,190	20,972,471
Total Equity Attributable to EquityHolders	1,27	316,507,797	218,740,830
Non-Controlling Interest		3.0,30.,.31	210,710,030
Total Equity		316,507,797	218,740,830
Total Liabilities and Equity		1,447,698,230	1,101,116,150
and the second of the A		, , , ,	,,,
Contingent Liabilities and Commitment	4.28	64,548,011	412,884
Net Value Per Share		116.25	121.42

Suman Kumar Malla Head-Account & Finance	<b>Madhav Prasad Upadhaya</b> Deputy Chief Executive Officer	Govinda Prasad Dhakal Chief Executive Officer	Shyam Prasad Basyal Chairman	CA Anish Gyawali G & G Associates Chartered Accountants
Dr. Ananda Pd. Shrestha Director	Bimal Pandey Director	Sanjiv Dhakal Director	<b>Deependra Shrestha</b> Director	Saraswoti Pathak Director



# **Statement of Profit or Loss**

For the Year Commencing on Shrawan 1, 2077 and Ending on Ashad 31, 2078

Particulars	Note	Ashad 31, 2078	Ashad 31, 2077
Interest Income	4.29	126,138,657	120,665,744
Interest Expenses	4.30	51,864,540	67,964,745
Net Interest Income		74,274,117	52,700,999
Fee and Commission Income	4.31	8,848,227	13,064,989
Fee and Commission Expenses	4.32	-	-
Net Fee and Commission Income		8,848,227	13,064,989
Net Interest, Fee and Commission Income		83,122,345	65,765,988
Net Trading income	4.33	-	-
Other Operating Income	4.34	-	-
Total Operating Income		-	-
Impairment Charge/(reversal) for Loans and other Losses	4.35	30,953,046	9,641,919
Net Operating Income		52,169,298	56,124,070
Out and the a Ferrance			
Operating Expenses	4.26	25 267 605	22 204 075
Personnel Expenses	4.36	25,367,695	22,296,975
Other Operating Expenses	4.37	14,098,970	12,540,917
Depreciation & Amortization	4.38	3,015,131	1,807,570
Operating Profit		9,687,502	19,478,607
Non Operating Income	4.39	-	-
Non Operating Expenses	4.40	2,330,019	
Profit Before Income Tax		7,357,482	19,478,607
Income Tax Expenses	4.41	2,219,469	6,602,527
Current Tax		8,582,264	7,339,107
Deferred Tax Income/(Loss)		(6,362,795)	(736,580)
Profit For the Year		5,138,013	12,876,080
Profit Attributable to:			
Equity Holders of the Company		5,138,013	12,876,080
Non-Controlling Interest		-	-
Profit For the Year		5,138,013	12,876,080
Earning Per Share			
Basic Earning Per Share		1.89	7.15
Diluted Earning Per Share		1.89	7.15

Suman Kumar Malla Head-Account & Finance	<b>Madhav Prasad Upadhaya</b> Deputy Chief Executive Officer	Govinda Prasad Dhakal Chief Executive Officer	Shyam Prasad Basyal Chairman	CA Anish Gyawali G & G Associates Chartered Accountants
<b>Dr. Ananda Pd. Shrestha</b> Director	Bimal Pandey Director	Sanjiv Dhakal Director	<b>Deependra Shrestha</b> Director	Saraswoti Pathak Director



# **Statement of Comprehensive Income**

For the Year Commencing on Shrawan 1, 2077 and Ending on Ashad 31, 2078

Particulars Note	Ashad 31, 2078	Ashad 31, 2077
Profit for the Year	5,138,013	12,876,080
Other Comprehensive Income, Net of Income Tax		
a) Items that will not be Reclassified to Profit or Loss		
Gains/(Losses) from Investments in Equity Instruments Measured at Fair Value	-	-
Gains/(Losses) on Revalution	-	-
Atuarial Gains/(Losses) on Defined Benefit Plans	(1,703,596)	(63,619)
Income Tax relating to above items	511,079	19,086
Net Other Comprehsive Income that will not be reclassified to Profit or Loss	(1,192,517)	(44,533)
b) Items that are or may be reclassified to Profit or Loss		
Gains/(losses) on cash flow hedge	-	-
Exchange gains/(losses) (arising from translating financial assets of foreign operation)	-	-
Income tax relating to above items	-	-
Reclassify to profit or loss	-	-
Net Other Comprehsive Income that are or may be reclassified to Profit or Loss	-	-
c) Share of Other Comprehensive Income of Associate Accounted as per EquitedMethod	-	-
Other Comprehensive Income for the Year, Net of Income Tax	(1,192,517)	(44,533)
Total Comprehensive Income for the Year	3,945,496	12,831,547
Total Comprehensive Income Attributable to:		
Equity holders of the Bank	3,945,496	12,831,547
Non-controlling Interest	-	-
Total Comprehensive Income for the Period	3,945,496	12,831,547

Suman Kumar Malla Head-Account & Finance	<b>Madhav Prasad Upadhaya</b> Deputy Chief Executive Officer	Govinda Prasad Dhakal Chief Executive Officer	Shyam Prasad Basyal Chairman	CA Anish Gyawali G & G Associates Chartered Accountants
<b>Dr. Ananda Pd. Shrestha</b> Director	Bimal Pandey Director	Sanjiv Dhakal Director	<b>Deependra Shrestha</b> Director	Saraswoti Pathak Director



# **Statement of Cash Flow**

For the Year Commencing on Shrawan 1, 2077 and Ending on Ashad 31, 2078

Particulars	Ashad 31, 2078	Ashad 31, 2077
Cash Flows from Operating Activities		
Interest Received	118,609,810	114,088,626
Fees and Other Income Received	8,848,227	13,064,989
Divided Received	-	-
Receipts from Other Operating Activities	(== = = = == )	-
Interest Paid	(53,045,223)	(69,595,102)
Commission and Fees Paid	(25.220.546)	(24.252.402)
Cash Payment to Employees	(25,239,546)	(21,352,183)
Other Expense Paid Operating Cash Flows Before Changes in Operating Assets and Liabilities	(11,946,354)	(9,527,294)
Operating Cash Flows Before Changes in Operating Assets and Liabilities	37,226,914	26,679,035
(Increase)/Decrease In Operating Assets		
Due from Nepal Rastra Bank	(14,485,785)	(7,089,379)
Placement with Bank and Financial Institutions	-	-
Other Trading Assets	-	-
Loan and Advances to Bank and Financial Institutions	-	-
Loans and Advances to Customers	(246,690,440)	(80,123,282)
Other Assets	(7,363,444)	(2,801,125)
	(268,539,670)	(90,013,786)
Increase/(Decrease) In Operating Liabilities		
Due to Bank And Financial Institutions	-	-
Due to Nepal Rastra Bank	-	-
Deposit from Customers	247,066,380	61,788,200
Borrowings	-	-
Other Liabilities	2,469,755	5,854,859
Net Cash Flow from Operating Activities Before Tax Paid	249,536,135	67,643,059
Income Taxes Paid	(2,219,469)	(6,602,527)
Net Cash Flow from Operating Activities	16,003,911	(2,294,218)
of the control of the		
Cash Flows from Investing Activities		
Purchase of Investment Securities	-	-
Receipts from Sale of Investment Securities	(12.607.045)	(1,022,202)
Purchase of Property and Equipment	(12,607,845)	(1,822,382)
Receipt from the Sale of Property and Equipment	-	(402.250)
Purchase of Intangible Assets Receipt from the Sale of Intangible Assets	0	(492,250)
Purchase of Investment Properties	-	-
Receipt from the Sale of Investment Properties	-	-
Interest Received	-	-
Dividend Received	<u> </u>	_
Net Cash used In Investing Activities	(12,607,845)	(2,314,632)
net dust used in investing retivities	(12/00//010/	(2/31 1/032)
Cash Flows from Financing Activities		
Receipt from Issue of Debt Securities	-	-
Repayment of Debt Securities	-	-
Receipt from Issue of Subordinated Liabilities	-	-
Repayment of Subordinated Liabilities	-	-
Receipt from Issue of Shares	95,792,217	-
Dividends Paid	-	-
Interest Paid	-	-
Other Receipt/Payment	-	-
Net Cash from Financing Activities	95,792,217	-
Net Increase (Decrease) In Cash And Cash Equivalents	99,188,283	(4,608,850)
Cash and Cash Equivalents at Shrawan 1, 2077	346,021,781	350,630,631
Effect of Exchange Rate Fluctuations on Cash and Cash Equivalents Held	-	-
		346,021,781

Suman Kumar Malla Head-Account & Finance	<b>Madhav Prasad Upadhaya</b> Deputy Chief Executive Officer	Govinda Prasad Dhakal Chief Executive Officer	Shyam Prasad Basyal Chairman	CA Anish Gyawali G & G Associates Chartered Accountants
Dr. Ananda Pd. Shrestha Director	Bimal Pandey Director	Sanjiv Dhakal Director	Deependra Shrestha Director	Saraswoti Pathak Director



# Sahara Bikash Bank Limited Attributable to Equity Holders on Ashad 31, 2078

Particulars	Share Capital	Share Premium	General Reserve	Exchange Equalization Reserve	Reguatory Reserve	Fair Value Reserve	Revaluation Reserve	Retained Earning	Other Reserve	Total	Non- controlling Interest	Total equity
Balance at Shrawan 1, 2076	180,155,734	2,990,905	11,964,547	٠	1,475,814	٠	٠	7,505,739	2,130,548	206,223,288		206,223,288
Adjustment/Restatement					,	'				,	,	1
Transfer to Regualtory Reserve					1	•		1	•	•	•	1
Adjusted/Restated Balance at Shrawan 1, 2076	180,155,734	2,990,905	11,964,547	ı	1,475,814	•	ı	7,505,739	2,130,548	206,223,288	1	206,223,288
Comprehensive Income for the Year												
Profit for the Year								12,876,080		12,876,080		12,876,080
Other Comprehensive Income, Net of Tax												
Gains/(losses) from Investments in equity instruments measured at fair value	,	1		1				1				
Gains/(losses) on revalution	1	1	•	1	1	•	1	1	•	•	•	1
Atuarial gains/(losse) on defined benefit plans	1	1	•	1	•	•	•	1	(44,533)	(44,533)	•	(44,533)
Gains/(losses) on cash flow hedge	1	1	•	1	1	•	1	1	1	1	1	1
Exchange gains/(losses) (arising from translating finandal assets of foreign operation)	1	1	•	1	ı	1	1	1	1	1	1	1
Total Comprehensive Income for the year	1	ı	ı	ı	1	•	ı	12,876,080	(44,533)	12,831,547	1	12,831,547
Transfer to reserve during the year	1	ı	2,575,216	ı	3,452,849	'	ı	(6,156,826)	128,761	'	,	1
Transfer from reserve during the year	1	1	•	1	1	•	1	710,731	(710,731)	1	1	1
Transactions with owners, directly recognised in												
equity												
Share issued (Right)	•	•	1	•	1	•	•	•	1	•	•	•
Share based payments	1	1	1	•	1	•	1	1	1	1	•	•
Dividends to equity holders												
Bonus shares issued	1	1	•	1	1	•	1	1	1	1	1	1
Cash dividend paid	1	1	•	1	1	1	1	1		ı		1
Share issue expenes directly charged to equity								(314,005)		(314,005)		(314,005)
Other-Share Premium Received	•	1	1	1	1	•	1	1	1	1	1	1
Total Contributions by and Distributions	ı	ı	ı	ı	ı	•	ı	(314,005)	ı	(314,005)	1	(314,005)
Balance at Ashad end 2077	180,155,734	2,990,905	14,539,763		4,928,663	1	,	14,621,720	1,504,045	218,740,830	•	218,740,830



Particulars	Share Capital	Share Premium	General Reserve	Exchange Equalization Reserve	Reguatory Reserve	Fair Value Reserve	Revaluation Reserve	Retained Earning	Other Reserve	Total	Non- controlling Interest	Total equity
Balance at Shrawan 1, 2077	180,155,734	2,990,905	14,539,763	•	4,928,663	•	1	14,621,720	1,504,045	218,740,830	•	218,740,830
Comprehensive Income for the year												
Profit for the year								5,138,013		5,138,013		5,138,013
Other Comprehensive Income, net of tax												
Gains/(losses) from investments in equity instruments measured at fair value	ı	1	ı	1	ı	'	1	1	ı	1	1	'
Gains/(losses) on revalution	1	1	•	•	1	'	1	•	1	'	1	1
Atuarial gains/(losses) on defined benefit plans	1	•	•	1	1	•	•	1	(1,192,517)	(1,192,517)	•	(1,192,517)
Gains/(losses) on cash flow hedge	1	1	•	1	1	•	1	•	1	•	•	1
Exchange gains/(losses) (arising from translating financial assets of foreign operation)	ı	1	ı	ı	ı	•	1	1	1	1	1	1
Total comprehensive income for the year	1			1	1	,		5,138,013	(1,192,517)	3,945,496		3,945,496
Transfer to reserve during the year	1	1	1,027,603	1	11,944,833	'		(13,023,816)	51,380			1
Transfer from reserve during the year	1	1	1	1	1	1	1	109,580	(109,580)	1	1	1
Transactions with owners, directly recognized in equity												
Share issued	92,114,870	3,677,347	•	•	•	1	•	•	•	95,792,217	1	95,792,217
Share based payments	1	1	•	1	1	1	•	1	1	•	•	1
Dividends to equity holders												
Bonus shares issued	1	1	1	1	1	1	1	1	1	1	1	1
Cash dividend paid	1	1	'	1	1	'	1	1		•		1
Share issue expenes directly charged to equity								(1,970,746)		(1,970,746)		(1,970,746)
Total Contributions By And Distributions	92,114,870	3,677,347	1	1	1	•	1	(1,970,746)	1	93,821,472	1	93,821,472
Balance at Ashad end 2078	272.270.604	6.668.252	15.567.366		16.873.496			4.874.751	253.328	316.507.797		316.507.797

<b>Suman Kumar Malla</b> Head-Account & Finance	Madhav Prasad Upadhaya Deputy Chief Executive Officer	<b>Govinda Prasad Dhakal</b> Chief Executive Officer	<b>Shyam Prasad Basyal</b> Chairman	<b>CA Anish Gyawali</b> G & G Associates Chartered Accountants
Dr. Ananda Pd. Shrestha Director	<b>Bimal Pandey</b> Director	Sanjiv Dhakal Director	<b>Deependra Shrestha</b> Director	Saraswoti Pathak Director

**Dr. Ananda Pd. Shrestha** Director Date: 2078/09/22 Place: Kathmandu



# **Statement of Distributable Profit or Loss**

For the year ended Ashad 31, 2078 (As per NRB Regulation)

Particulars	Ashad 31, 2078	Ashad 31, 2077
Opening Retained Earning	14,621,720	7,505,739
Net profit or (loss) as per statement of profit or loss	5,138,013	12,876,080
Appropriations:		
a. General reserve	(1,027,603)	(2,575,216)
b. Foreign exchange fluctuation fund	-	-
c. Capital redemption reserve	-	-
d. Corporate social responsibility fund	(51,380)	(128,761)
e. Employees' training fund	-	-
f. Other	-	-
Employees Training Fund Expenses	9,662	343,677
Corporate Social Responsibility Expenses	99,918	367,054
Share issue expense written off directly in SOCE	(1,970,746)	(314,005)
Bonus share issued out of Retained Earning Pertaining to F.Y 2073-74	-	-
Profit or (loss) before Regulatory Adjustment	2,197,865	10,568,829
Regulatory Adjustment :		
a. Interest receivable (-)/previous accrued interest received (+)	(3,878,442)	(2,716,269)
b. Short loan loss provision in accounts (-)/reversal (+)	-	-
c. Short provision for possible losses on investment (-)/reversal (+)		-
d. Short loan loss provision on Non Banking Assets (-)/resersal (+)	-	-
e. Deferred tax assets recognised (-)/ reversal (+)	(6,873,874)	(736,580)
f. Goodwill recognised (-)/ impairment of Goodwill (+)	-	-
g. Bargain purchase gain recognised (-)/resersal (+)	-	-
h. Acturial loss recognised (-)/reversal (+)	(1,192,517)	-
i. Other (+/-)	-	-
Fair Value Reserve	-	
Total Adjustments	(11,944,833)	(3,452,849)
Distributable profit or (loss)	4,874,751	14,621,720

Suman Kumar Malla Head-Account & Finance	<b>Madhav Prasad Upadhaya</b> Deputy Chief Executive Officer	Govinda Prasad Dhakal Chief Executive Officer	Shyam Prasad Basyal Chairman	CA Anish Gyawali G & G Associates Chartered Accountants
<b>Dr. Ananda Pd. Shrestha</b> Director	Bimal Pandey Director	Sanjiv Dhakal Director	<b>Deependra Shrestha</b> Director	Saraswoti Pathak Director



# **Notes to the Financial Statements**

# 1. Reporting Entity

Sahara Bikash Bank Limited (The "Bank") is incorporated on 28-Poush, 2066, vide registration no 1202/066/067 under the Nepal Companies Act, 2063 having its registered Office at Malangwa-9. The bank is registered as Class "B" Licensed institution under the Bank & Financial Institution Act, 2017 on 18 Asoj 2067 vide registration no NRB/License/KHA/85/067/068 The Bank's share are listed and traded in Nepal Stock Exchange Limited & its stock symbol is "SHBL". The share transaction in the NEPSE was suspended as on reporting date.

The Bank offers banking services of banking products and services including loan and advances, deposits, trade finance etc. Bank operates in Sarlahi district and comprises of 4 Branches & 1 Extension as on Ashad end 2078.

# 2. Basis of Preparation

The financial statements are prepared on accrual basis in accordance with Nepal Financial Reporting Standards (NFRS) pronounced by Accounting Standard Board of Nepal as effective on September, 13, 2013 and the manner required by the Nepal Companies Act and in the format as prescribed by Nepal Rastra Bank in Directive No. 4 of NRB Unified Directive 2076.

The financial statements comprises the Statement of Financial Position, Statement of Profit or Loss and Statement of Other Comprehensive Income shown in a single statement, the Statement of Changes in Equity, the Statement of Cash Flows and the Notes to the Accounts.

#### 2.1 Statement of Compliance

The financial statements of the company have been prepared in accordance with Nepal Financial Reporting Standards (NFRS), as pronounced by the Institute of Chartered Accountants of Nepal (legally delegated authority under Companies Act to do so) issued by the Accounting Standard Board of Nepal so far as applicable and in the format as prescribed by Nepal Rastra Bank in Directive no. 4 of NRB Unified Directives and other applicable laws.

The principal accounting policies adopted in the preparation of these financial statements are presented below and apply to the Bank. These policies have been consistently applied to all years presented, unless otherwise stated.

# 2.2 Reporting Period and Approval of Financial Statements

#### 2.2.1 Reporting Period

The bank follows the Nepalese financial year based on Nepali calender starting from 1st Shrawan 2077 and ending on 31st Ashad 2078.(16th July 2020 to 15th July 2021).

The accompanied financial statements have been approved and authorized for issue by the Board of Directors in its meeting held on 22nd of Poush 2078 have been recommended for approval by shareholders in the Annual General Meeting.

#### 2.2.2 Responsibility for Financial Statements

The Board of Directors acknowledges the responsibility for the preparation and fair presentation of the financial statements of "Sahara Bikash Bank Limited" in accordance with NFRS and in applicable format as prescribed by Nepal Rastra Bank in Unified Directive.

#### 2.3 Functional and Presentation Currency

The financial statements are presented in Nepalese Rupees (Rs) which is the functional and presentation currency. All financial information presented in NPR has been rounded to the nearest rupee except where indicated otherwise.

#### 2.4 Use of Estimates, Assumptions and Judgments

The Bank, under NFRS, is required to apply accounting policies to most appropriately suit its circumstances and operating environment. Further the Bank is required to make judgement in respect of items where the choice of specific policy, accounting estimate or assumption to be followed could materially affect the financial statements. This may later be determined that a different choice could have been more appropriate.



NFRS requires the Bank to make estimates and assumptions that will affect the assets, liabilities, disclosure of contingent assets and liabilities, and profit or loss as reported in the financial statements.

The Bank applies estimates in preparing and presenting the financial statements. The estimates and underlying assumptions are reviewed periodically. Revision to accounting estimates are recognized in the period in which the estimates are revised and are applied prospectively.

Disclosures of the accounting estimates have been included in the relevant sections of the notes wherever the estimates have been applied along with the nature and effect of changes of accounting estimates, if any.

# 2.5 Going Concern

The financial statements are prepared on a going concern basis, as the Board of the Bank is satisfied that the Bank has the resources to continue in business for the foreseeable future. In making this assessment, the Board of Directors have considered a wide range of information relating to present and future conditions, including future projections of profitability, cash flows and capital resources.

#### 2.6 Changes in Accounting Policies

There are different accounting principles adopted by management and these policies are consistently applied to all years presented except or changes in accounting policies that has been disclosed separately. The Bank, under NFRS, is required to apply accounting policies to most appropriately suit its circumstances and operating environment. Further, the Bank is required to make judgments in respect of items where the choice of specific policy, accounting estimate or assumption to be followed could materially affect the financial statements. This may later be determined that a different choice could have been more appropriate. The accounting policies have been included in the relevant notes for each item of the financial statements and the effect and nature of the changes, if any, have been disclosed.

#### 2.7 Reporting Pronouncements

The Bank has, for the preparation of financial statements, adopted the NFRS pronounced by ASB as effective on September 13, 2013. The NFRS conform, in all material respect, to International Financial Reporting Standards (IFRS) as issued by the International Accounting Standards Board (IASB).

However, the Institute of Chartered Accountants of Nepal (ICAN) has resolved that Carve-outs in NFRS with Alternative Treatment and effective period shall be provided to the Banks and Financial Institutions regulated by NRB on the specific recommendation of Accounting Standard Board (ASB).

#### 2.8 New Standards in issue but not yet effective

A number of new standards and amendments to the existing standards and interpretations have been issued by IASB after the pronouncements of NFRS with varying effective dates. Those become applicable when ASB Nepal incorporates them within NFRS.

#### 2.9 New Standards & Interpertations Not Adopted

In preparing financial statement, Standards and pronouncement issued by Accounting Standard Board Nepal has been adopted. Management has used its assumptions and understandings for preparation of financial statements under compliance with NFRS, however, certain interpretations might vary regarding the recognition, measurement, and other related provisions where the standards are not specific and not clear.

# 2.10 Discounting

Discounting has been applied where assets and liabilities are non-current and the impact of the discounting is material.

#### 2.11 Limitation on NFRS implementation

If the information is not available and the cost to develop would exceed the benefit derived, such exception to NFRS implementation has been noted and disclosed in respective section.



# 3. Significant Accounting Policies

#### 3.1 Basis of Measurement

The Financial Statements of the Bank have been prepared on the historical cost basis, except for the following material items in the Statement of Financial Position:

- Financial assets and financial liabilities held at amortized cost at measured using a rate that is a close approximation of effective interest rate.
- Liabilities for defined benefit obligations are recognized at the present value of the defined benefit obligation less the fair value of the plan assets.

The Bank, while complying with the reporting standards, makes critical accounting judgement as having potentially material impact on the financial statements. The significant accounting policies that relate to the financial statements as a whole along with the judgements made are described herein.

Where an accounting policy is generally applicable to a specific item, the policy is described within that relevant note. NFRS requires the Bank to exercise judgement in making accounting estimates. Description of such estimates has been given in the relevant sections wherever they have been applied.

#### 3.2 Basis of Consolidation

The Bank does not have control over any other entity for consolidation of Financial Statements.

#### 3.3 Cash and Cash Equivalent

Cash and cash equivalents include cash in hand, balances with BFIs, money at call & short notice and highly liquid financial assets with original maturities of three months or less from the acquisition dates that are subject to an insignificant risk of changes in their fair value and are used by the Bank in the management of its short-term commitments.

Cash and cash equivalents are carried at amortized cost in the statement of financial position.

# 3.4 Financial Assets and Financial Liabilities:

#### 3.4.1 Recognition

All financial assets are recognized and derecognized on trade date when the purchase or sale of a financial asset is under a contract whose terms require delivery of the financial asset within the timeframe established by the market concerned.

#### 3.4.2 Classification

The Bank classifies the financial assets as subsequently measured at amortized cost or fair value on the basis of the Bank's business model for managing the financial assets and the contractual cash flow characteristics of the financial assets.

The two classes of financial assets are:

#### Financial assets measured at amortized cost

The Bank classifies a financial asset measured at amortized cost if both of the following conditions are met:

- The asset is held within a business model whose objective is to hold assets in order to collect contractual cash flows and
- The contractual terms of the financial asset give rise on specified dates to cash flows that are solely payments of principal and interest on the principal amount outstanding.

#### ii. Financial asset measured at fair value

Financial assets other than those measured at amortized cost are measured at fair value. Financial assets measured at fair value are further classified into two categories as below:

Financial assets at fair value through profit or loss.

Financial assets are classified as fair value through profit or loss (FVTPL) if they are held for trading or are designated at fair value through profit or loss. Upon initial recognition, transaction cost is directly



attributable to the acquisition are recognized in profit or loss as incurred. Such assets are subsequently measured at fair value and changes in fair value are recognized in Statement of Profit or Loss.

• Financial assets at fair value through other comprehensive income Investment in an equity instrument that is not held for trading and at the initial recognition, the Bank makes an irrevocable election that the subsequent changes in fair value of the instrument is to be recognized in other comprehensive income are classified as financial assets at fair value though other comprehensive income. Such assets are subsequently measured at fair value and changes in fair value are recognized in other comprehensive income.

#### iii. Financial Liabilities

The Bank classifies its financial liabilities, other than financial guarantees and loan commitments, as follows;

- Financial Liabilities at Fair Value through Profit or Loss:
   Financial liabilities are classified as fair value through profit or loss if they are held for trading or are designated at fair value through profit or loss. Upon initial recognition, transaction costs are directly attributable to the acquisition are recognized in Statement of Profit or Loss as incurred. Subsequent changes in fair value is recognized at profit or loss
- Financial Liabilities measured at amortised cost:
   All financial liabilities other than measured at fair value though profit or loss are classified as subsequently measured at amortized cost using effective interest rate method.

#### 3.4.3 Measurement

Financial assets are initially measured at fair value, plus transaction costs, except for those financial assets classified as at fair value through profit or loss (FVTPL), which are initially measured at fair value.

All recognized financial assets are subsequently measured in their entirety at either amortized cost or fair value.

#### 3.4.4 De-recognition

Bank shall derecognise financial assets when and only when the contractual rights to the cash flows from the financial asset expire or it transfers the financial assets and transfer qualifies for derecognition as per NFRS 9.

Bank shall derecognise financial liabilities from statement of financial position when and only when it is extinguished. i.e. When the obligation specified in the contract is discharged or cancelled or expires.

#### 3.4.5 Determination of Fair Value

Fair value is the amount for which an asset could be exchanged, or a liability settled, between knowledgeable, willing parties in an arm's length transaction on the measurement date. The fair value of a liability reflects its non-performance risk. The fair values are determined according to the following hierarchy:

**Level 1** fair value measurements are those derived from unadjusted quoted prices in active markets for identical assets or liabilities.

**Level 2** valuations are those with quoted prices for similar instruments in active markets or quoted prices for identical or similar instruments in inactive markets and financial instruments valued using models where all significant inputs are observable.

**Level 3** portfolios are those where at least one input, which could have a significant effect on the instrument's valuation, is not based on observable market data.

When available, the Bank measures the fair value of an instrument using quoted prices in an active market for that instrument. A market is regarded as active if quoted prices are readily and regularly available and represent actual and regularly occurring market transactions on an arm's length basis. If a market for a financial instrument is not active, the Bank establishes fair value using a valuation technique. Valuation techniques include using recent arm's length transactions between knowledgeable, willing parties (if available), reference to the current fair value of other instruments that are substantially the same, discounted cash flow analyses.

The best evidence of the fair value of a financial instrument at initial recognition is the transaction price – i.e. the fair value of the consideration given or received. However, in some cases, thefair value of a financial instrument on initial recognition may be different to its transaction price. If such fair value is evidenced by comparison with other observable current market transactions in the same instrument (without modification) or based on a valuation technique whose variables include only data from observable markets, then the difference is recognized in profit or loss on initial recognition of the instrument. In other cases, the difference is not recognized in profit or loss



immediately but is recognized over the life of the instrument onan appropriate basis or when the instrument is redeemed, transferred or sold, or the fair value becomes observable.

All unquoted equity investments are recorded at cost, considering the non-trading of promoter shares up to the date of balance sheet, the market price of such shares could not be ascertained with certainty. Hence, these investments are recognized at cost net of impairment, if any.

#### 3.4.6 Impairment on Loans & Advances

The Bank reviews its individually significant loans and advances at each reporting date to assess whether an impairment loss should be provided in the Statement of Profit or Loss. The Management's judgement is extensively used in the estimation of the amount and timing of future cash flows when determining the impairment loss. These estimates are based on assumptions about a number of factors and hence actual results may differ, resulting in future changes to the provisions made.

The individual impairment provision applies to financial assets evaluated individually for impairment and is based on Management's best estimate of the present value of the future cash flows that are expected to be received. In estimating these cash flows, Management makes judgements about the number of factors including a borrower's financial situation and the net realisable value of any underlying collateral.

The Bank considers the following factors in assessing objective evidence of impairment:

- Whether the counterparty is in default of principal or interest payments.
- When a counterparty files for bankruptcy and this would avoid or delay discharge of its obligation.
- Where the Bank initiates legal recourse of recovery in respect of a credit obligation of the counterpart.
- Where the Bank consents to a restructuring of the obligation, resulting in a diminished financial obligation, demonstrated by a material forgiveness of debt or postponement of scheduled payments.
- Where there is observable data indicating that there is a measurable decrease in the estimated future cash flows of a group of financial assets, although the decrease cannot yet be identified with specific individual financial assets.

A collective impairment provision is established for:

- groups of homogeneous loans and advances and investment securities which are held-to-maturity, that are not considered individually significant; and
- groups of assets that are individually significant but that were not found to be individually impaired.

The collective impairment is carried using the statistical modelling such as historical trends of probability of defaults, timings of recoveries, and current economic and market conditions which may warrant for the loss being greater than the suggested by the historical trends.

Carve out adopted for assessment of impairment charge

The Bank has opted to apply carve out on impairment of loans and receivables. Accordingly, individual and collective impairment loss amount calculated as per NFRS is compared with the impairment provision required under NRB directive no. 2, higher of the amount derived from these measures is taken as impairment loss for loans and receivables.

# 3.5 Trading Assets

Trading assets are those assets that the licensed institution acquires principally for the purpose of selling in the near term, or holds as part of a portfolio that is managed together for short-term profit shall be presented under this account head. The other trading asset includes non derivative financial assets. It includes Government bonds, NRB Bonds, Domestic Corporate bonds, Treasury bills, Equities etc. held primarily for the trading purpose.

Trading assets and liabilities are initially recognized at fair value and subsequently measured at fair value in the statement of financial position, with transaction costs recognized in profit or loss. All changes in fair value are recognized as part of net trading income in profit or loss as regarded as fair value through profit & loss account.

# 3.6 Derivatives Assets and Derivative Liabilities

Derivatives held for risk management purposes include all derivative assets and liabilities that are not classified as trading assets or liabilities. Derivatives held for risk management purposes are measured at fair value in the statement of financial position.



Derivative Assets includes instruments like interest rate swap, currency swap, forward foreign exchange contract etc. held for trading as well as risk management purposes.

Derivative Liabilities includes instruments like interest rate swap, currency swap, forward exchange contract etc. held for trading as well as for risk management purposes.

Considering the requirement of NAS 39 for qualification of hedge accounting and cost benefits along with materiality, Bank has not adopted hedge accounting for certain derivatives held for risk management.

#### 3.7 Property and Equipment

#### 3.7.1 Recognition and Measurement

The cost of an item of property and equipment shall be recognized as an asset, initially recognized at cost, if, and only if:

- it is probable that future economic benefits associated with the item will flow to the entity; and
- the cost of item can be measured reliably.

Cost includes expenditure that is directly attributable to the acquisition of the asset. The cost of self-constructed assets includes the following:

- the cost of materials and direct labor;
- any other costs directly attributable to bringing the assets to a working condition for their intended use;
- when the Bank has an obligation to remove the asset or restore the site, an estimate of the costs of dismantling and removing the items and restoring the site on which they are located; and
- Capitalized borrowing costs.

All categories of Property, Plant and Equipment are initially recorded at cost. Property, Plant and equipment are subsequently measured at historical cost less depreciation and impairment losses.

Subsequent costs are included in the asset's carrying amount or recognized as a separate asset, as appropriate, only when it is probable that future economic benefits associated with the item will flow to the Bank and the cost of the item can be measured reliably. All other repairs and maintenance are charged to profit or loss during the financial period in which they are incurred.

Assets with a value of less than NPR 2,000 are charged off to revenue irrespective of their useful life in the year of purchase.

# 3.7.2 Capital Work in Progress

Fixed assets under construction and cost of assets not ready for use are shown as capital work in progress.

#### 3.7.3 Depreciation

Depreciation on other assets is calculated using the straight- line method to allocate their cost to their residual values over their estimated useful life as per management judgement.

The estimated useful lives of various class of PPE for the current year and comparative years are as follows:

Class of PPE	Revised Useful Life under SLM Method
Lease hold Properties	10
Computers	5
Vehicles-2 Wheeler	8
Vehicles-4 Wheeler	NA
Furniture & Fixture	10
Machinery	NA
Equipment & Others	5

The rates have been applied consistently over the years. The assets' residual values and useful lives are reviewed, and adjusted if appropriate, at each reporting date. An asset's carrying amount is written down immediately



to its estimated recoverable amount if the asset's carrying amount is greater than its estimated recoverable amount.

Gains and losses on disposal of property and equipment are determined by reference to their carrying amount and are included in profit or loss.

Depreciation method, useful lives and residual value are reviewed at each reporting date and adjusted, if any.

#### 3.8 Goodwill/Intangible Assets

#### 3.8.1 Acquired Software

Acquired software's are capitalized on the basis of the costs incurred to acquire and bring to use the specific software. These costs are amortized over their estimated useful lives on straight line method (till previous year, amortized using staright line method over 5 years) and assessed for impairment whenever there is an indication that the intangible asset may be impaired. Costs that are directly associated with the production of identifiable and unique software products controlled by the Bank, and that will probably generate economic benefits exceeding costs beyond one year, are recognized as intangible assets. Costs associated with developing or maintaining software programs are recognized as an expense as incurred.

Amortization methods, useful lives and residual values are reviewed at each reporting date and adjusted if appropriate.

#### 3.8.2 Goodwill

Any excess of the cost of acquisition over the fair values of the identifiable net assets acquired in Business Combination is recognised as goodwill. Following initial recognition, goodwill is measured at cost less any accumulated impairment losses.

Goodwill is reviewed for impairment annually, or more frequently, if events or changes in circumstances indicate that the carrying value may be impaired.

#### 3.8.3 Acquired Intangible Assets

Intangible assets are initially measured at fair value, which reflects market expectations of the probability that the future economic benefits embodied in the asset will flow to the Bank and are amortized on the basis of their expected useful lives.

Amortization methods, useful lives and residual values are reviewed at each reporting date and adjusted if appropriate.

#### 3.9 Investment Property/Non-Current Assets held for Sale

#### 3.9.1 Investment Property

Land or land and building other than those classified as property and equipment; and non current assets held for sale under relevant accounting standard shall be presented under this account head. This shall include land, land and building acquired as non banking assets by the Bank but not sold as on reporting date.

The Bank holds as investment property that has been acquired through enforcement of security over the loans and advances if any.

#### 3.9.2 Non Current Assets held for Sale

Non-current assets (such as property) and disposal groups (including both the assets and liabilities of the disposal groups) are classified as held for sale and measured at the lower of their carrying amount and fair value less cost to sell when: (i) their carrying amounts will be recovered principally through sale; (ii) they are available-for-sale in their present condition; and (iii) their sale is highly probable.

Immediately before the initial classification as held for sale, the carrying amounts of the assets (or assets and liabilities in a disposal group) are measured in accordance with the applicable accounting policies described above.



#### 3.10 Income tax

Tax expenses comprises of current tax and deferred tax and are recognised in profit and loss except to the extent that they relate to items recognised directly in equity or in other comprehensive income.

#### 3.10.1 Current Tax

Current tax is the expected tax payable or recoverable on the taxable income or loss for the year, using tax rates enacted or substantively enacted at the reporting date, and any adjustment to tax payable in respect of previous years. Current tax payable also includes any tax liability arising from the declaration of dividends.

#### 3.10.2 Deferred Tax

Deferred income tax is provided in full on all temporary differences arising between the tax bases of assets and liabilities and their carrying values for financial reporting purposes. However, if the deferred income tax arises from the initial recognition of an asset or liability in a transaction other than a business combination that at the time of the transaction affects neither accounting nor taxable profit nor loss, it is not accounted for. Deferred income tax is determined using tax rates and laws that have been enacted or substantively enacted at the reporting date and are expected to apply when the related deferred income tax liability is settled. Deferred income tax assets are recognized only to the extent that it is probable that future taxable profits will be available against which the temporary differences can be utilized. Deferred income tax is provided on temporary differences arising on investments in subsidiaries and associates, except where the timing of the reversal of the temporary difference is controlled by the Bank and it is probable that the temporary difference will not reverse in the foreseeable future.

The measurement of deferred tax reflects the tax consequences that would flow from the manner in which the Bank expects, at the reporting date, to recover or settle the carrying amount of its assets and liabilities. Deferred tax assets and liabilities are offset only if certain criteria are met.

#### 3.11 Deposits, Debt Securities Issued and Subordinated Liabilities

# 3.11.1 Deposits

The Bank accepts deposits from its customers under account, current, term deposits and margin accounts which allows money to be deposited and withdrawn by the account holder. These transactions are recorded on the bank's books, and the resulting balance is recorded as a liability for the Bank and represents the amount owed by the Bank to the customer.

#### 3.11.2 Debt Securities Issued

It includes debentures, bonds or other debt securities issued by the Bank. Deposits, debt securities issued, and subordinated liabilities are initially measured at fair value minus incremental direct transaction costs, and subsequently measured at their amortised cost using the effective interest method, except where the Group designates liabilities at fair value through profit or loss. However, debentures issued by the bank are subordinate to the deposits from customer.

#### 3.11.3 Subordinated Liabilities

Subordinated Liabilities includes liabilities subordinated, at the event of winding up, to the claims of depositors, debt securities issued and other creditors. It shall include redeemable preference share, subordinated notes issued, borrowings etc.

Bank doesn't have such deposits, debt securities and subordinated liabilities.

# 3.12 Provisions

A provision is recognized when as a result of a past event, the licensed institution has a present legal or constructive obligation that can be estimated reliably, and it is probable that an outflow of economic benefits will be required to settle the obligation.

#### 3.12.1 Provision for Redundancy

It shall include benefits payable as a result of employment being terminated or based on a dismissal plan of the licensed institution. It also includes provision for employees' termination benefits like voluntary retirement scheme.



#### 3.12.2 Provision for Restructuring

Restructuring includes sale or termination of a line of business, closure of business locations or relocation in a region, changes in management structure, fundamental reorganizations that restructuring that is recognized as per the requirement of NFRSs. Provision for the same shall be done.

#### 3.12.3 Pending Legal Issues and Tax Litigation

It includes provisions for pending legal issues and tax litigation.

#### 3.12.4 Onerous Contracts

Provision for onerous contract is recognized when the expected benefits to be derived by the licensed institution from a contract is lower than the avoidable cost of meeting its obligation under the contract.

Bank has not made any such provisions as mentioned above as on reporting date.

#### 3.13 Revenue Recognition:

#### 3.13.1 Interest income

Interest income is recognised in profit or loss using the effective interest method. The 'effective interest rate' is the rate that exactly discounts estimated future cash payments or receipts through the expected life of the financial instrument to:

#### a. the gross carrying amount of the financial asset; or

#### b. the amortised cost of the financial liability.

When calculating the effective interest rate for financial instruments other than credit-impaired assets, the Bank estimates future cash flows considering all contractual terms of the financial instrument, but not expected credit losses. For credit-impaired financial assets, a credit-adjusted effective interest rate is calculated using estimated future cash flows including expected credit losses. The calculation of the effective interest rate includes transaction costs and fees and points paid or received that are an integral part of the effective interest rate. Transaction costs include incremental costs that are directly attributable to the acquisition or issue of a financial asset or financial liability.

#### Amortised cost and gross carrying amount:

The 'amortised cost' of a financial asset or financial liability is the amount at which the financial asset or financial liability is measured on initial recognition minus the principal repayments, plus or minus the cumulative amortisation using the effective interest method of any difference between that initial amount and the maturity amount and, for financial assets, adjusted for any expected credit loss allowance.

The 'gross carrying amount of a financial asset' is the amortised cost of a financial asset before adjusting for any expected credit loss allowance.

#### Calculation of interest income and expenses:

In calculating interest income and expenses, the effective interest rate is applied to the gross carrying amount of the asset (when the asset is not credit-impaired) or to the amortised cost of the liability.

However, for financial assets that have become credit-impaired subsequent to initial recognition, interest income is calculated by applying the effective interest rate to the amortised cost of the financial asset. If the asset is no longer credit-impaired, then the calculation of interest income reverts to the gross basis.

For financial assets that were credit-impaired on initial recognition, interest income is calculated by applying the credit-adjusted effective interest rate to the amortised cost of the asset. The calculation of interest income does not revert to a gross basis, even if the credit risk of the asset improves.

#### 3.13.2 Fee and commission income

Fees and commissions are recognized on an accrual basis when the service has been provided or significant act performed whenever the benefit exceeds cost in determining such value. Whenever, the cost of recognizing fees and commissions on an accrual basis exceeds the benefit in determining such value, the fees and commissions are charged off during the year. Fee and commission income – including account servicing fees, sales commission, – is recognised as the related services are performed.



#### 3.13.3 Dividend income

Dividend income on equity instruments are recognized in the statement of profit and loss within other income when the Bank's right to receive payment is established. Dividend income refers to any distribution of a Bank earnings to shareholders from stocks or mutual funds you own.

#### 3.13.4 Net trading income

Trading income comprises gains less losses relating to trading assets and liabilities, and includes all realized interest, dividend and foreign exchange differences as well as unrealized changes in fair value of trading assets and liabilities shall be presented under this account head.

Bank doesn't have any trading assets and liabilities.

#### 3.14 Interest expense

Interest Expenses includes interest accrued on deposits collected, debt securities issued, borrowings obtained, subordinated liabilities, amount due to bank and financial institutions, due to NRB etc.

Interest on borrowing from banks has been recorded in interest expenses.

#### 3.15 Employees Benefits

#### 3.15.1 Short-term Benefits and Defined Contribution

Short term employee benefit obligations are measured on an undiscounted basis and are expensed as the related service is provided. A liability is also recognized for the amount expected to be paid under bonus required by the Bonus Act, 2030 to pay the amount as a result of past service provided by the employee and the obligation can be estimated reliably under short term employee benefits.

Short-term employee benefits include all the following items (if payable within 12 months after the end of the reporting period):

- wages, salaries and social security contributions,
- paid annual leave and paid sick leave.
- profit-sharing and bonuses and
- non-monetary benefits

# 3.15.2 Post-Employment Benefits

Post-employment benefit plan includes the followings:

#### a) Defined Contribution Plan:

A defined contribution plan is a post-employment benefit plan under which the Bank pays fixed contributions into a separate entity and has no legal or constructive obligation to pay further amounts. Obligations for contributions to defined contribution plans are recognised as personnel expenses in profit or loss in the periods during which related services are rendered.

Contributions to a defined contribution plan that are due more than 12 months after the end of the reporting period in which the employees render the service are discounted to their present value.

All employees of the Bank are entitled to receive benefits under the provident fund, a defined contribution plan, in which both the employee and the Bank contribute monthly at a pre-determined rate of 10% of the basic salary. The Bank does not assume any future liability for provident fund benefits other than its annual contribution. The bank has not considered the gratuity of 8.33% as required by new Labor Act on the assumption the provision of the Act shall not be applicable to the bank.

# b) Defined Benefit Plan:

A defined benefit plan is a post-employment benefit plan other than a defined contribution plan. The Bank's net obligation in respect of defined benefit plans is calculated separately for each plan by estimating the amount of future benefit that employees have earned in return for their service in the current and prior periods. That benefit



is discounted to determine its present value. Any unrecognised past service costs and the fair value of any plan assets are deducted.

The Bank recognises all actuarial gains and losses net of deferred tax arising from defined benefit plans immediately in other comprehensive income and all expenses related to defined benefit plans in employee benefit expense in profit or loss.

The Bank recognises gains and losses on the curtailment or settlement of a defined benefit plan when the curtailment or settlement occurs. The gain or loss on curtailment or settlement comprises any resulting change in the fair value of plan assets, any change in the present value of the defined benefit obligation, any related actuarial gains and losses and any past service cost that had not previously been recognised.

#### c) Termination Benefits:

Termination benefits are recognised as an expense when the Bank is demonstrably committed, without realistic possibility of withdrawal, to a formal detailed plan to either terminate employment before the normal retirement date, or to provide termination benefits as a result of an offer made to encourage voluntary redundancy. Termination benefits for voluntary redundancies are recognised as an expense if the Bank has made an offer of voluntary redundancy, it is probable that the offer will be accepted, and the number of acceptances can be estimated reliably. If benefits are payable more than 12 months after the reporting date, then they are discounted totheir present value.

#### 3.17 Foreign Currency Translation

Foreign currency transactions are translated into the functional currency using the exchange rates prevailing at the transaction date.

However, Bank doesn't deal with such currency.

#### 3.18 Financial Guarantee and Loan Commitment

A financial guarantee is a non-cancellable indemnity bond backed by an insurer to guarantee investors that principal and interest payments will be made.

A loan commitment is a loan from a commercial bank or other lending institution that may be drawn down and contractually funded in the future.

Bank doesn't have any financial guarantee and loan Commitment as on now.

# 3.19 Share capital and reserves

Financial instruments issued are classified as equity when there is no contractual obligation to transfer cash, other financial assets or issue available number of own equity instruments. Incremental costs directly attributable to the issue of new shares are shown in equity as deduction net of taxes from the proceeds.

Dividends on ordinary shares and preference shares classified as equity are recognised in equity in the period in which they are declared.

Incremental costs directly attributable to the issue of an equity instrument are deducted from the initial measurement of the equity instruments considering the tax benefits achieved thereon.

The reserves include retained earnings and other statutory reserves such as general reserve, bond redemption reserve, foreign exchange equalization reserve, regulatory reserve, investment adjustment reserve, staff training and development fund, CSR reserve etc.

#### 3.20 Earnings per Share including diluted

The Bank measures basic earning per share and diluted earning per share for its shareholsers.

Basic EPS is calculated by dividing the profit or loss attributable to ordinary shareholders of the Bank by the weighted average number of ordinary shares outstanding during the period. on the basis of the earning attributable to the equity shareholders for the period.

Diluted EPS is determined by adjusting the profit or loss attributable to ordinary shareholders and the weighted average number of ordinary shares outstanding for the effects of all dilutive potential ordinary shares. The number of shares is taken as the weighted average number of shares for the relevant period as required by NAS 33 Earnings per Share.



#### **3.21 Segment Reporting**

The Bank's segmental reporting is in accordance with NFRS 8 Operating Segments. Operating segments are reported in a manner consistent with the internal reporting provided to the bank's management, which is responsible for allocating resources and assessing performance of the operating segments. All transactions between business segments are conducted on an arm's length basis, with intra-segment revenue and costs being eliminated in Head Office. Income and expenses directly associated with each segment are included in determining business segment performance.

Since the bank has been operating in One district only so the segment is regarded as non-significant and hence not reported.

No revenue from transactions with a single external customer or counterparty amounted to 10% or more of the bank's total revenue in any of the periods reported.



# **Notes to the Financial Statement**

# 4.1 Cash & Cash Equivalent

Particulars	Ashad 31, 2078	Ashad 31, 2077
Cash in Hand	28,508,513	26,179,200
Balances with B/FIs	416,701,552	319,842,581
Money at call and Short Notice	-	-
Other	-	-
Total	445,210,064	346,021,781

# 4.2 Due From Nepal Rastra Bank

Particulars	Ashad 31, 2078	Ashad 31, 2077
Statutory balances with NRB	54,432,583	39,946,798
Securities purchased under resale agreement	-	-
Other deposit and receivable from NRB	-	
Total	54,432,583	39,946,798

Balances with NRB are shown at carrying value which is also fair value itself. Balance with NRB is maintained as a part of statutory requirement of NRB.

#### 4.3 Placements with Bank and Financial Instituitions

Particulars	Ashad 31, 2078	Ashad 31, 2077
Placement with domestic B/FIs	-	-
Placement with foreign B/FIs	-	-
Less: Allowances for impairment	-	-
Total	-	-

#### **4.4 Derivative Financial Instruments**

Particulars	Ashad 31, 2078	Ashad 31, 2077
Held for trading		
Interest rate swap	-	-
Currency swap	-	-
Forward exchange contract	-	-
Others	-	-
Held for risk management		
Interest rate swap	-	-
Currency swap	-	-
Forward exchange contract	-	-
Other	-	
Total	-	

Bank has not made any investment on such derivative financial instruments.



# **4.5 Other Trading Assets**

Particulars	Ashad 31, 2078	Ashad 31, 2077
Teasury bills		
Government bonds	-	-
NRB Bonds	-	-
Domestic Corporate bonds	-	-
Equities	-	-
Other	-	-
Total	-	-
Pledged	-	-
Non-pledged	-	

As on reporting date, the bank does not have any such trading assets.

#### 4.6 Loan and advances to B/FIs

Particulars	Ashad 31, 2078	Ashad 31, 2077
Loans to Microfinance Institutions	-	-
Other	-	-
Less: Allowances for impairment	-	-
Total	-	-

# 4.6.1: Allowances for impairment

Particulars	Ashad 31, 2078	Ashad 31, 2077
Balance at Shrawan 1	-	-
Impairment loss for the year:	_	-
Charge for the year	-	-
Recoveries/reversal	-	-
Amount written off	-	-
Balance at Ashad end	-	-

#### 4.7 Loans and Advances to Customers

Particulars	Ashad 31, 2078	Ashad 31, 2077
Loan and advances measured at amortized Cost	982,466,787	732,624,203
Less: Impairment allowances		
Collective impairment	18,109,375	7,244,841
Individual impairment	46,055,481	25,966,968
Net amount	918,301,932	699,412,394
Loan and advances measured at FVTPL	-	-
Total	918,301,932	699,412,394

Above impairment is as per NRB directive no. 2 which is higher than total impairment as per NAS 39.



# 4.7.1: Analysis of loan and advances - By Product

Particulars	Ashad 31, 2078	Ashad 31, 2077
Product		
Term Loans	297,146,052	22,943,003
Overdraft	248,738,089	31,687,116
Trust Receipt/Import Loans	-	-
Demand and other Working Capital Loans	326,058,692	372,019,184
Personal Residential Loans	5,402,002	241,641,366
Real Estate Loans	40,105,469	11,222,035
Margin Lending Loans		
Hire Purchase Loans	3,230,175	3,230,175
Deprived Sector Loans	32,780,000	26,220,000
Bills Purchased		
Staff Loans	18,002,841	12,400,000
Other	390,000	3,800,000
Sub total	971,853,319	725,162,879
Interest receivable	10,613,469	7,461,325
Grand total	982,466,787	732,624,203

# 4.7.2: Analysis of loan and advances - By Currency

Particulars	Ashad 31, 2078	Ashad 31, 2077
Nepalese rupee	982,466,787	732,624,203
Indian rupee	-	-
United State dollar	-	-
Great Britain pound	-	-
Euro	-	-
Japenese yen	-	-
Chinese yuan	-	-
Other	-	-
Total	982,466,787	732,624,203

# 4.7.3: Analysis of loan and advances - By Collateral

Particulars	Ashad 31, 2078	Ashad 31, 2077
Secured		
Movable/immovable assets	964,073,947	716,424,203
Gold and silver		
Guarantee of domestic B/FIs		
Government guarantee		
Guarantee of international rated bank		
Collateral of export document		
Collateral of fixed deposit receipt	390,000	3,800,000
Collateral of Governement securities		
Counter guarantee		
Personal guarantee		
Other collateral		
Subtotal	964,463,947	720,224,203
Unsecured	18,002,841	12,400,000
Grant Total	982,466,787	732,624,203



# 4.7.4: Allowances for impairment

Particulars	Ashad 31, 2078	Ashad 31, 2077
Specific allowances for impairment		
Balance at Shrawan 1	25,966,968	16,718,042
Impairment loss for the year:	23,300,308	10,710,042
		0.240.026
Charge for the year	(7.057.500)	9,248,926
Recoveries/reversal during the year	(7,857,593)	-
Write-offs	-	-
Exchange rate variance on foreign currency	-	-
Other movement	-	-
Balance at Ashad end	18,109,375	25,966,968
Collective Allowances For Impairment		
Balance at Shrawan 1	7,244,841	6,851,848
Impairment loss for the year:		
Charge/(reversal) for the year	38,810,639	392,993
Exchange rate variance on foreign currency	-	-
Other movement	-	-
Balance at Ashad end	46,055,481	7,244,841
Total Allowances For Impairment	64,164,855	33,211,809

# **4.8 Investment Securities**

Particulars	Ashad 31, 2078	Ashad 31, 2077
Investment securities measured at FVTPL	-	-
Investment securities measured at Amortized Cost	-	-
Investment in equity measured at FVTOCI	-	
Total	-	-

# 4.8.1: Investment securities measured at amortized cost

Particulars	Ashad 31, 2078	Ashad 31, 2077
Debt securities	-	-
Government bonds	-	-
Government treasury bills	-	-
Nepal Rastra Bank bonds	-	-
Nepal Rastra Bank deposits instruments	-	-
Other	-	-
Less: specific allowances for impairment	-	-
Total	-	-



# 4.8.2 Investment in equity measured at fair value through other comprehensive income

Particulars	Ashad 31, 2078	Ashad 31, 2077
Equity instruments		
Quoted equity securities	-	-
Unquoted equity securities	-	-
Total	-	-

#### 4.8.3 Information relating to investment in equities

Particulars	Ashad 31, 2078		Ashad 31, 2078		Ashad :	31, 2077
	Cost	Fair Value	Cost	Fair Value		
Investment in quoted equity						
Ordinary Shares						
	-	-				
Preference Shares	-	-				
	-	-	-	-		
Investment in unquoted equity						
	-	-	-	-		
	-	-	-	-		
Total	-	-	-	-		

<sup>\*</sup>No Investments has been made as on reporting date.

#### 4.9 Current tax assets

Particulars	Ashad 31, 2078	Ashad 31, 2077
Current tax assets		
Current year income tax assets	2,001,764	4,608,950
Tax assets of prior periods	-	-
Current tax liabilities		
Current year income tax liabilities	8,582,264	7,339,107
Tax liabilities of prior periods	-	3,268,079
Total	(6,580,500)	(5,998,236)

Current Income Tax Assets includes advance income tax paid under the self assesment tax returns by the bank as per Income Tax Act 2058 & tax deducted at source (TDS) on behalf of the Bank. Simialrly, the current income tax liabilities includes the tax payable to the Government computed as per the provision of the Income Tax Act 2058.

#### 4.10 Investment in Subsidiaries

Particulars	Ashad 31, 2078	Ashad 31, 2077
Investment in quoted subsidiaries	-	-
Investment in unquoted subsidiaries	-	-
Total investment	-	-
Less: Impairment allowances	-	-
Net carrying amount	-	-

Bank doesn't have any investments in subsidairies as on reporting date.



#### 4.10.1 Investment in Quoted Subsidiaries

Particulars	Ashad 31, 2078		Ashao	d 31, 2077
	Cost	Fair Value	Cost	Fair Value
Ltd.		-		-
each		-		-
Ltd.		-		-
each		-		-
		-		-
Total		-		-

# 4.10.2 Investment in Unquoted Subsidiaries

Particulars	Ashad 31, 2078		Ashad 31, 2078		Asha	d 31, 2077
	Cost	Fair Value	Cost	Fair Value		
Ltd.				-		
shares of Rseach	-			-		
Ltd.				-		
each	-			-		
		-		-		
Total				-		

# 4.10.3 Information Relating to Subsidiaries of the Bank

Particulars	Percentage of	Percentage of ownership held	
	Ashad 31, 2078	Ashad 31, 2077	
Ltd.	-	-	

# 4.10.4 Non Controlling Interest of the Subsidiaries

Particulars	Percentage of o	Percentage of ownership held		
	Ashad 31, 2078	Ashad 31, 2077		
Equity interest held by NCI (%)	-	-		
Profit/(loss) allocated during the year	-	-		
Accumulated balances of NCI as on Ashad end	-	-		
Dividend paid to NCI	_	-		

# **4.11 Investment in Associates**

Particulars	Ashad 31, 2078	Ashad 31, 2077
Investment in quoted associates	-	-
Investment in unquoted associates	-	-
Total investment	-	-
Less: Impairment allowances	-	-
Net carrying amount	-	-

Bank doesn't have any investments in associates as on reporting date.



#### 4.11.1 Investment in Quoted Associates

Particulars	Ashad 31, 2078		Ashad 31, 2077	
	Cost	Fair Value	Cost	Fair Value
Ltd.	-	-	-	-
shares of Rseach	-	-	-	-
Ltd.	-	-	-	-
shares of Rseach	-	-	-	-
	-	-	-	
Total			-	-

# 4.11.2 Investment in Unquoted Associates

Particulars	Ashad 31, 2078		Ashad 31, 2077	
	Cost	Fair Value	Cost	Fair Value
Ltd.	-	-	-	-
each	-	-	-	-
Ltd.	-	-	-	-
each	-	-	-	-
	-	-	-	
Total			-	

# 4.11.3 Information relating to associates of the Company

Particulars	Percentage of ownership held by the Company		
Faiticulais	Ashad 31, 2078	Ashad 31, 2077	
Ltd.	-	-	

# **4.12 Investment Properties**

Particulars	Ashad 31, 2078	Ashad 31, 2077
Investment Properties measured at Fair value		
Balance as on shrawan 1, 2077	-	-
Addition/disposal during the year	-	-
Net changes in fair value during the year	-	-
Adjustment/transfer	-	<u>-</u>
Net amount	-	-
Investment Properties Measured at Cost		
Balance as on shrawan 1, 2077	-	-
Addition/disposal during the year	-	-
Adjustment/transfer	-	-
Accumulated depreciation	-	-
Accumulated impairment loss	-	-
Net amount	-	
Total	-	-

The Bank doesnot have any investment properties as on reporting date.



# 4.13 Property and Equipment

	Land	Building	Properties	Computer & Accessories	Vehicles	& Furniture	Others	Omce Equipments	lotal Ashad end 2078
Cost									
As on Shrawan 1,2076			1,091,327	8,045,549	1,574,706	2,581,411	•	2,979,167	16,272,159
Addition during the Year									
Acquisition			092'6	1,231,662	490,900	18,300	ı	71,760	1,822,382
Capitalization									1
Disposal during the year			1	ı	1	•	1	1	1
Adjustment/Revaluation			•	1	1	ı	1	1	•
Balance as on Ashad end 2077	'	1	1,101,087	9,277,210	2,065,606	2,599,711		3,050,927	18,094,540
Addition during the Year									
Acquisition	1	1	5,913,099	783,679	215,000	3,666,191	1	2,029,877	12,607,845
Capitalization	'	1	ı						1
Disposal during the year	'	1	ı	ı	1	1	1	1	1
Adjustment/Revaluation	1	-							1
Balance as on Ashad end 2078	'	•	7,014,186	10,060,889	2,280,606	6,265,902	•	5,080,803	30,702,386
Depreciation and Impairment									
As on Shrawan 1, 2076			428,889	6,486,836	1,002,191	1,476,511	•	1,784,334	11,178,761
Depreciation charge for the Year		ı	208,418	806,983	214,869	183,774	ı	309,163	1,723,208
Impairment for the year									1
Disposals									•
Adjustment									1
As on Ashad end 2077	'	1	637,308	7,293,819	1,217,060	1,660,284	'	2,093,498	12,901,969
Depreciation charge for the Year			663,121	715,061	186,736	755,517	1	905'599	2,885,942
Impairment for the year	1	1	ı	ı	1	1	•	1	1
Disposals			1		ı	ı		ı	1
Adjustment									1
As on Ashad end 2078	1	1	1,300,429	8,008,881	1,403,796	2,415,801	•	2,659,004	15,787,911
Capital Work in Progress									
Net Book Value									
As on Ashad end 2076	•	1	662,437	1,558,713	572,516	1,104,900	•	1,194,832	5,093,398
As on Ashad end 2077	•	1	463,779	1,983,391	848,546	939,426	•	957,429	5,192,571
As on Ashad end 2078		1	5,713,756	2,052,008	876,810	3,850,101	•	2,421,799	14,914,474



# 4.14 Goodwill and Intangible Assets

Particulars	Goodwill	Soft	ware	Other	<b>Total Ashad</b>
Particulars	Goodwill	Purchased	Developed	Otner	End 2077
Cost					
As on Shrawan 1, 2076	-	1,597,451	-	-	1,597,451
Addition during the Year					
Acquisition	-	492,250	-	-	492,250
Capitalization	-	-	-	-	-
Disposal during the year	-	-	-	-	-
Adjustment/Revaluation	-	-	-	-	-
Balance as on Ashad end 2077	-	2,089,701	-	-	2,089,701
Addition during the Year					
Acquisition	-	-	-	-	-
Capitalization	-	-	-	_	-
Disposal during the year	-	-	-	_	-
Adjustment/Revaluation	-	-	-	_	-
Balance as on Ashad end 2078	-	2,089,701	-	_	2,089,701
Amortization and Impairment  As on Shrawan 1, 2076	-	1,378,901	-	-	1,378,901
Amortization charge for the Year		84,362			84,362
Impairment for the year	-	-	-	_	-
Disposals	-	_	_	_	-
Adjustment	-	-	-	_	-
As on Ashad end 2077	-	1,463,263	-	-	1,463,263
Amortization charge for the Year	-	129,189	-	-	129,189
Impairment for the year	-	-	-	_	-
Disposals	-	-	-	-	-
Adjustment	-	-	-	-	-
As on Ashad end 2078	-	1,592,452	-	-	1,592,452
Capital Work in Progress	-	-	-	-	-
Net Book Value					
As on Ashad end 2076	-	218,550	-	-	218,550
As on Ashad end 2077	-	626,438	-	-	626,438
As on Ashad end 2078	-	497,249	-	-	497,249



4.15 Deferred Tax Ashad 31, 2078

Particulars	Deferred Tax Assets	Deferred Tax Liabilities	Deferred Tax Assets/ (Liabilities)
Deferred tax on temporory differences on following items			
Loan and Advance to B/FIs	-	-	-
Loans and advances to customers	-	-	-
Investment properties	-	-	-
Investment securities	-	-	-
Property & equipment	466,171	-	466,171
Employees' defined benefit plan	2,887,618	-	2,887,618
Lease liabilities	-	-	
Provisions	4,941,699	-	4,941,699
Other temporory differences	699,006	-	699,006
Deferred tax on temporory differences	8,994,494	-	8,994,494
Deferred tax on carry forward of unused tax losses	-	-	
Deferred tax due to changes in tax rate	-	-	
Net Deferred tax asset/(liabilities) as on Ashad end of 2078 (Closing F.Y 77-78)	8,994,494	-	8,994,494
Deferred tax (asset)/liabilities as on Shrawan 1, 2077.(Opening F	-Y 76-77)		2,120,620
Origination/(Reversal) during the year			6,873,874
Deferred tax expense/(income) recognised in profit or loss			6,362,795
Deferred tax expense/(income) recognised in other comprehens	sive income		511,079
Deferred tax expense/(income) recognised in directly in equity			-

Ashad 31, 2077

Particulars	Deferred Tax Assets	Deferred Tax Liabilities	Deferred Tax Assets/ (Liabilities)
Deferred tax on temporory differences on following items			
Loan and Advance to B/FIs	-	-	-
Loans and advances to customers	-	-	-
Investment properties	-	-	-
Investment securities	-	-	-
Property & equipment	509,829	-	509,829
Employees' defined benefit plan	1,146,685	-	1,146,685
Lease liabilities	-	-	-
Provisions	565,736	-	565,736
Other temporory differences	-	(101,629)	(101,629)
Deferred tax on temporory differences	2,222,249	(101,629)	2,120,620
Deferred tax on carry forward of unused tax losses	-	-	-
Deferred tax due to changes in tax rate	-	-	-
Net Deferred tax asset/(liabilities) as on Ashad end of 2077 (Closing F.Y 76-77)	2,222,249	(101,629)	2,120,620
Deferred tax (asset)/liabilities as on Shrawan 1, 2076 (Opening I	F.Y 76-77)		1,384,040
Origination/(Reversal) during the year			736,580
Deferred tax expense/(income) recognised in profit or loss			(736,580)
Deferred tax expense/(income) recognised in other comprehen	sive income		-
Deferred tax expense/(income) recognised in directly in equity			-



#### 4.16 Other assets

Particulars	Ashad 31, 2078	Ashad 31, 2077
Assets held for sale	-	-
Other non banking assets	-	-
Bills receivable	-	-
Accounts receivable	1,498,937	1,894,494
Accrued income		
Prepayments and deposit	716,155	1,083,741
Income tax deposit	-	-
Deferred employee expenditure	232,384	-
Other		
Stock of Stationery	-	1,819,382
Employee Advance	1,783,716	1,463,717
Others	1,116,241	1,534,214
Total	5,347,433	7,795,548

The above figure of other assets is net of provision for imapirment on assets amounting Rs 2,330,019/-

#### 4.17 Due to Bank and Financial Institutions

Particulars	Ashad 31, 2078	Ashad 31, 2077
Money market deposits	-	-
Interbank borrowing	-	-
Other deposits from BFIs	-	-
Settlement and clearing accounts	-	-
Other deposits from BFIs	-	-
Total	-	-

The bank doesn't have any due to bank and financial institutions as on reporting date.

# 4.18 Due to Nepal Rastra Bank

Particulars	Ashad 31, 2078	Ashad 31, 2077
Refinance from NRB	-	-
Standing Liquidity Facility	-	-
Lender of last report facility from NRB	-	-
Securities sold under repurchase agreements	-	-
Other payable to NRB	-	-
Total	-	-

The bank doesn't have any due to Nepal Bank as on reporting date.



#### 4.19 Derivative financial instruments

Particulars	Ashad 31, 2078	Ashad 31, 2077
Held for trading		
Interest rate swap	-	-
Currency swap	-	-
Forward exchange contract	-	-
Others	-	-
Held for risk management		
Interest rate swap	-	-
Currency swap	-	-
Forward exchange contract	-	-
Other	-	-
Total	-	-

The Bank doesnot have any derivate financial instruments which are to be shown in liability separately as bank doesn't have any investment in derivative financial instruments. As NFRS doesnot allow netting off these in the statement of financial position.

#### **4.20 Deposits from customers**

Particulars	Ashad 31, 2078	Ashad 31, 2077
Institutions customers:		
Term deposits	-	-
Call deposits	207,038,336	115,236,224
Current deposits	-	-
Other	-	-
Individual customers:		
Term deposits	93,586,500	85,815,500
Saving deposits	663,518,009	630,450,469
Current deposits	136,800,008	22,374,280
Other	-	
Total	1,100,942,853	853,876,473

# 4.20.1 Currency wise analysis of deposit from customers

Particulars	Ashad 31, 2078	Ashad 31, 2077
Nepalese rupee	1,100,942,852.73	853,876,473
Indian rupee	-	-
United State dollar	-	-
Great Britain pound	-	-
Euro	-	-
Japenese yen	-	-
Chinese yuan	-	-
Other	-	-
Total	1,100,942,853	853,876,473

Currencywise Deposit include NPR converted value of deposit on different currencies as on reporting date converted at closing spot rate. Bank have accepted deposited only in Nepalese Currency as on reporting date.



# **4.21 Borrowing**

Particulars	Ashad 31, 2078	Ashad 31, 2077
Domestic Borrowing		
Nepal Government	-	-
Other Institutions	-	-
Other	-	-
Sub total	-	-
Foreign Borrowing		
Foreign Bank and Financial Institutions	-	-
Multilateral Development Banks	-	-
Other Institutions	-	-
Sub total	-	-
Total	-	-

No Borrowings has been made by Bank as on reporting date.

# **4.22 Provisions**

Particulars	Ashad 31, 2078	Ashad 31, 2077
Provisions for redundancy	-	-
Provision for restructuring	-	-
Pending legal issues and tax litigation	-	-
Onerous contracts	-	-
Other*	2,152,616	3,013,623
Total	2,152,616	3,013,623

Provision consist of Provision for rebate on loan.

# 4.22.1 Movement in provision

Particulars	Ashad 31, 2078	Ashad 31, 2077
Balance at Shrawan 1	3,013,623	
Provisions made during the year	(861,007)	3,013,623
Provisions used during the year	-	-
Provisions reversed during the year		-
Unwind of discount	-	-
Balance at Ashad end	2,152,616	3,013,623



#### **4.23 Other Liabilities**

Particulars	Ashad 31, 2078	Ashad 31, 2077
Liability for employees defined benefit obligations	6,846,544	3,822,282
Liability for long-service leave	2,778,848	1,885,785
Short-term employee benefits	-	-
Bills payable	-	-
Creditors and accruals	644,816	819,250
Interest payable on deposit	173,647	1,354,330
Interest payable on borrowing	-	-
Liabilities on deferred grant income	-	-
Unpaid Dividend	-	-
Liabilities under Finance Lease	-	-
Employee bonus payable	6,275,268	5,457,770
Other		
Liabilities under Operating Lease	-	-
Employees Provident Fund Payable	-	-
TDS Payable	1,000,306	863,601
Unearned Discount & Commission	-	-
Other Paybles*	3,795,035	5,283,971
Total	21,514,464	19,486,989

# 4.23.1 Defined benefit obligations

Particulars	Ashad 31, 2078	Ashad 31, 2077
The amounts recognised in the statement of financial position are as follows:		
Present value of unfunded obligations	6,846,5446	3,822,2826
Present value of funded obligations	-	-
Total present value of obligations	6,846,5446	3,822,2826
Fair value of plan assets	-	-
Present value of net obligations	-	-
Net recognised liability for defined benefit obligations	6,846,5446	3,822,2826

# 4.23.2 Plan assets

Particulars	Ashad 31, 2078	Ashad 31, 2077
Plan assets comprise:		
Equity securities	-	-
Government bonds	-	-
Bank deposit	-	-
Other	-	-
Total	-	-

# 4.23.3 Movement in the present value of defined benefit obligations

Particulars	Ashad 31, 2078	Ashad 31, 2077
Defined benefit obligations at Shrawan 1	3,822,282	2,788,424
Actuarial losses	1,703,596	63,619
Benefits paid by the plan	-	(279,996)
Current service costs and interest	1,320,666	1,250,235
Past Service Cost	-	-
Defined benefit obligations at Ashad end	6,846,544	3,822,282



# 4.23.4 Movement in the fair value of plan assets

Particulars	Ashad 31, 2078	Ashad 31, 2077
Fair value of plan assets at Shrawan 1	-	-
Contributions paid into the plan	-	-
Benefits paid during the year	-	-
Actuarial (losses) gains	-	-
Expected return on plan assets	-	-
Fair value of plan assets at Ashad end	-	-

# 4.23.5 Amount recognised in profit or loss

Particulars	Ashad 31, 2078	Ashad 31, 2077
Current service costs	1,091,329.00	1,091,329.00
Past Service Costs	-	-
Interest on obligation	229,337.00	158,906.00
Expected return on plan assets	-	-
Total	1,320,666.00	1,250,235.00

# 4.23.6 Amount recognised in other comprehensive income

Particulars	Ashad 31, 2078	Ashad 31, 2077
Acturial (gain)/loss	1,703,596.00	63,619.00
Total	1,703,596.00	63,619.00

# 4.23.7 Actuarial assumptions

Particulars	Ashad 31, 2078	Ashad 31, 2077
Discount rate	6.00%	6.00%
Expected return on plan asset	0.00%	0.00%
Future salary increase	5.00%	5.00%
Withdrawal rate	5.00%	5.00%

#### 4.24 Debt securities issued

Particulars	Ashad 31, 2078	Ashad 31, 2077
Debt securities issued designated as at fair	-	-
value through profit or loss	-	-
Debt securities issued at amortised cost	-	-
Total	-	-

Bank has not issued any debt securities as on the reporting date

# **4.25 Subordinated Liabilities**

Particulars	Ashad 31, 2078	Ashad 31, 2077
Redeemable preference shares	-	-
Irredemable cumulative preference shares	-	-
Other	-	-
Total	-	-

Bank doesn't have any subordinated liabilities as on the reporting date.



# 4.26 Share capital

Particulars	Ashad 31, 2078	Ashad 31, 2077
Ordinary shares		
Ordinary Equity Share Capital	272,270,604.00	180,155,734.00
Convertible preference shares (equity component)	-	-
Irredemable preference shares (equity component)	-	-
Perpetual debt (equity component only)	-	-
Total	272,270,604	180,155,734

# 4.26.1: Ordinary shares

Particulars	Ashad 31, 2078	Ashad 31, 2077
Authorized Capital		
a) 5,000,000 Ordinary Shares of Rs.100 each	500,000,000	500,000,000
b) Non- redeemable preference shares of Rseach		
c) Redeemable Preference Shares of Rseach		
Issued capital		
2,722,706.04 Ordinary Share of Rs. 100 each (FY 77/78)	272,270,604	
1,801,557.34 Ordinary Share of Rs. 100 each (FY 76/77)		180,155,734
Subscribed and paid up capital		
2,722,706.04 Ordinary Share of Rs. 100 each (FY 77/78)	272,270,604	
1,801,557.34 Ordinary Share of Rs. 100 each (FY 76/77)		180,155,734
Total	272,270,604	180,155,734

# 4.26.2: Ordinary share ownership

Particulars	Ashad 3	Ashad 31, 2078		Ashad 31, 2077	
	Percent	Amount	Percent	Amount	
Domestic ownership					
Nepal Government	-	-	-	-	
"A" class licensed institutions	-	-	-	-	
Other licensed intitutions	-	-	-	-	
Other Institutions	-	-	-	-	
Public	49%	133,412,581	77%	138,113,461	
Other ( Promoters ) *	51%	138,858,023	23%	42,042,273	
Foreign ownership					
Total	100%	272,270,604	100%	180,155,734	

# 4.26.3: List of Shareholder holding more than 0.5 % of Shares

Shareholder's Name	No. of Shares	Share Amount (NPR)	Percentage Holding (%)
Jivan Kumari Aryal	150,000.00	15,000,000.00	5.51%
Sugandh Kumar Gupta	146,280.61	14,628,061.20	5.37%
Ratna Prasad Gautam	100,000.00	10,000,000.00	3.67%
Jagannath Sah	96,599.13	9,659,913.00	3.55%
Lekhnath Bhattarai	75,000.00	7,500,000.00	2.75%
Balakrishna Kalwar	69,656.31	6,965,631.00	2.56%
Tapeshwar Chaudhary Kalwar	65,926.31	6,592,631.00	2.42%
Laxmi Rajbhandari Yadav	65,412.63	6,541,263.00	2.40%



Shareholder's Name	No. of Shares	Share Amount (NPR)	Percentage Holding (%)
Upendra Chaudhary	61,703.81	6,170,381.00	2.27%
Nagendra Prasad Chaudhary	52,834.01	5,283,401.00	1.94%
Gita Kumari Tiwari	48,076.00	4,807,600.00	1.77%
Dipendra Tandukar	46,196.55	4,619,655.00	1.70%
Bina Yadav	41,795.08	4,179,508.12	1.54%
Priya Gaire	40,000.00	4,000,000.00	1.47%
Dipendra Chaudari	34,828.90	3,482,890.10	1.28%
Krishna Dev Yadav	34,828.90	3,482,890.10	1.28%
Deependra Shrestha	30,000.00	3,000,000.00	1.10%
Durga Narayan Shrestha	30,000.00	3,000,000.00	1.10%
Pitamber Shrestha	28,570.00	2,857,000.00	1.05%
Nagendra Kumar	28,208.54	2,820,854.00	1.04%
Mekhlal Shrestha	27,000.00	2,700,000.00	0.99%
Birendra Kumar Shah	26,855.30	2,685,530.00	0.99%
Dipendra Shrestha	24,200.00	2,420,000.00	0.89%
Bisdhnu Dev Raya Yadav	22,171.12	2,217,112.00	0.81%
Dushyant Bhandari	20,000.00	2,000,000.00	0.73%
Shanta Adhikari	20,000.00	2,000,000.00	0.73%
Toyaraj Pandey	20,000.00	2,000,000.00	0.73%
Bishnudeb Ray Yadav	19,623.42	1,962,342.00	0.72%
Shiv Kumar Shah	19,577.61	1,957,760.58	0.72%
Surya Prasad Baral	18,799.00	1,879,900.00	0.69%
Rameshwar Chaudhary	16,352.85	1,635,285.00	0.60%
Daya Prasad Bhattarai	15,000.00	1,500,000.00	0.55%
Narayan Prasad Shrestha	15,000.00	1,500,000.00	0.55%
Surya Prasad Chapagain	14,000.00	1,400,000.00	0.51%
Sampurna Man Shrestha	13,723.00	1,372,300.00	0.50%

#### 4.27 Reserves

Particulars	Ashad 31, 2078	Ashad 31, 2077
Statutory General Reserve	15,567,366	14,539,763
Exchange Equilisation Reserve	-	-
Corporate Social Responsibility Reserve	51,380	99,918
Capital Redemption Reserve	-	-
Regulatory Reserve	16,873,496	4,928,663
Investment Adjustment Reserve	-	-
Capital Reserve	-	-
Assets Revaluation Reserve	-	-
Fair Value Reserve	-	-
Dividend Equalisation Reserve	-	-
Actuarial Gain	(74,174)	1,118,343
Special Reserve	-	-
Other Reserve	276,122	285,783
Total	32,694,190	20,972,471



### 4.27.1 Statutory General Reserve

Statutory General Reserve is the reserve maintained as a regulatory requirement of the Bank and Financial Institutions Act 2073. 20% of the net profit is set aside as a regulatory requirement to statutory general reserve until the reserve is twice the paid up capital and thereafter minimum 10 % of net profit.

Particulars	Ashad 31, 2078	Ashad 31, 2077
Opening	14,539,763	11,964,547
Addition For the Year	1,027,603	2,575,216
Utilization of Reserve	-	-
Closing	15,567,366	14,539,763

### 4.27.2 Exchange Equalisation Reserve

Exchange Equalisation is maintained as per requirement of Nepal Rastra Bank Unified Directive. As a regulatory requirement, 25 % of the foreign exchange revaluation gain on the translation of foreign currency to the reporting currency has to be set aside. Exchange Equalisation Reserve is the accumulation of of such gain over the years.

Bank has no such revaluation gain as the bank doesn't deal with any foreign currency.

### 4.27.3 Corporate Social Responsibilty Reserve

As per Nepal Rastra Bank Unified Directive, 1% of net profit is to be set aside as Corporate Social Responsibility Reserve.

Particulars	Ashad 31, 2078	Ashad 31, 2077
Opening	99,918	338,212
Expenses made this year	(99,918)	(367,054)
Addition of the Year	51,380	128,761
Closing	51,380	99,918

## 4.27.4 Regulatory Reserve

Particulars	Ashad 31, 2078	Ashad 31, 2077
Opening	4,928,663	1,475,814
Addition/(Utilization) For the Year	11,944,833	3,452,849
Closing	16,873,496	4,928,663

### 4.27.5 Investment Adjustment Reserve

As per Nepal Rastra Bank Directive, Investment Adjustment Reserve is created as a cushion for adverse price movements in bank's investments.

Particulars	Ashad 31, 2078	Ashad 31, 2077
Opening	-	-
Adjustment	-	-
Closing	-	-

### 4.27.6 Fair Value Reserve:

Fair Value reserve comprises the cumulative net change in the fair value of financial assets that are measured at fair value and the changes in fair value is recognised in other comprehensive income, until assets are derecognised. The cumulative amount of changes in fair value of those financial assets shall be presented under this account.

Particulars	Ashad 31, 2078	Ashad 31, 2077
Opening	-	-
Movement During the Year	-	-
Closing	-	-



### 4.27.7 Acturial Gain/loss

Acturial gain or loss that represents change in acturial assumptions used to value employee obligations (Gratuity and Leave Encashment) shall be presented under this account.

Particulars	Ashad 31, 2078	Ashad 31, 2077
Opening	1,118,343	1,162,876
Movement During the Year	(1,192,517)	(44,533)
Closing	(74,174)	1,118,343

## 4.27.8 Other Reserve

a. Staff Training & Development Fund

Particulars	Ashad 31, 2078	Ashad 31, 2077
Opening	285,783	629,460
Addition During the Year	-	-
Expenses to be incurred in CY	285,783	629,460
Expenses During the Year	(9,662)	(343,677)
Closing	276,122	285,783
Total Other Reserve	276,122	285,783

## **4.28 Contingent liabilities and Commitments**

Particulars	Ashad 31, 2078	Ashad 31, 2077
Contingent liabilities	-	-
Undrawn and undisbursed facilities	64,548,011	412,884
Capital commitment	-	-
Lease Commitment	-	-
Litigation	-	-
Total	64,548,011	412,884

## 4.28.1 Contingent liabilities

Particulars	Ashad 31, 2078	Ashad 31, 2077
Acceptance and documentary credit	-	-
Bills for collection	-	-
Forward exchange contracts	-	-
Guarantees	-	-
Underwriting commitment	-	-
Other commitments	-	-
Total	-	-



### 4.28.2 Undrawn and undisbursed facilities

Particulars	Ashad 31, 2078	Ashad 31, 2077
Undisbursed amount of loans	-	-
Undrawn limits of overdrafts	64,548,011	412,884
Undrawn limits of credit cards	-	-
Undrawn limits of letter of credit	-	-
Undrawn limits of guarantee	-	-
Total	64,548,011	412,884

## 4.28.3 Capital commitments

Capital expenditure approved by relevant authority of the compnay but provision has not been made in financial statements

Particulars	Ashad 31, 2078	Ashad 31, 2077
Capital commitments in relation to Property and Equipment		
Approved and contracted for	-	-
Approved but not contracted for	-	-
Sub total		-

Particulars	Ashad 31, 2078	Ashad 31, 2077
Capital commitments in relation to Intangible assets		
Approved and contracted for	-	-
Approved but not contracted for	-	-
Sub total	-	-
Total	-	-

### 4.28.4 Lease commitments

Particulars	Ashad 31, 2078	Ashad 31, 2077
Operating lease commitments		
Future minimum lease payments under non cancellable operating lease, where the company is lessee		
Not later than 1 year	-	-
Later than 1 year but not later than 5 years	-	-
Later than 5 years	-	-
Sub total	-	-
Finance lease commitments		
Future minimum lease payments under non cancellable operating lease, where the company is lessee		
Not later than 1 year	-	-
Later than 1 year but not later than 5 years	-	-
Later than 5 years	-	
Subtotal	-	-
Grand Total	-	-

All operating lease entered by bank are cancellable by giving a notice period and the bank do not have any finance lease commitments as on reporting date



# 4.28.5 Litigation

The Company does not have any pending litigation that would impact it's financial position

## 4.29 Interest Income

Particulars	Ashad 31, 2078	Ashad 31, 2077
Cash and cash equivalent	2,943,975	14,071,260
Due from Nepal Rastra Bank	-	-
Placement with bank and financial institutions	-	-
Loan and advances to bank and financial institutions	-	-
Loans and advances to customers	122,971,976	106,594,484
Investment securities	-	-
Loan and advances to staff	222,707	-
Other	-	-
Total interest income	126,138,657	120,665,744

# 4.30 Interest expense

Particulars	Ashad 31, 2078	Ashad 31, 2077
Due to bank and financial institutions	-	-
Due to Nepal Rastra Bank	-	-
Deposits from customers	51,864,540	67,964,745
Borrowing	-	-
Debt securities issued	-	-
Subordinated liabilities	-	-
Other	-	
Total interest expense	51,864,540	67,964,745

# **4.31 Fees and Commission Income**

Particulars	Ashad 31, 2078	Ashad 31, 2077
Loan administration fees	-	-
Service fees	5,513,830	8,411,447
Consortium fees	-	-
Commitment Fees	-	-
DD/TT/Swift fees	-	-
Credit card/ATM issuance and renewal fees	-	-
Prepayment and swap fees	-	-
Investment banking fees	-	-
Asset management fees	-	-
Brokerage fees	-	-
Remittance fees	894,419	1,386,678
Commission on letter of credit	-	-
Commission on guarantee contracts issued	-	-
Commission on share underwriting/issue	-	-
Locker rental	-	-
Other fees and commission income	2,439,978	3,266,864
Total fees and Commission Income	8,848,227	13,064,989



# 4.32 Fees and commission expense

Particulars	Ashad 31, 2078	Ashad 31, 2077
ATM management fees		
VISA/Master card fees	-	-
Guarantee commission	-	-
Brokerage	-	-
DD/TT/Swift fees	-	-
Remittance fees and commission	-	-
Other fees and commission expense	-	-
Total fees and Commission Expense	-	_

# 4.33 Net trading income

Particulars	Ashad 31, 2078	Ashad 31, 2077
Changes in fair value of trading assets	-	-
Gain/loss on disposal of trading assets	-	-
Interest income on trading assets	-	-
Dividend income on trading assets	-	-
Gain/loss foreign exchange transation	-	-
Other	-	-
Net trading income	-	-

The Bank doesn't have any such trading income as on reporting date.

# 4.34 Other operating income

Particulars	Ashad 31, 2078	Ashad 31, 2077
Foreign exchange revauation gain	-	-
Gain/loss on sale of investment securities	-	-
Fair value gain/loss on investment properties	-	-
Dividend on equity instruments	-	-
Gain/loss on sale of property and equipment	-	-
Gain/loss on sale of investment property	-	-
Operating lease income	-	-
Gain/loss on sale of gold and silver	-	-
Other	-	-
Total	-	-

# 4.35 Impairment charge/(reversal) for loan and other losses

Particulars	Ashad 31, 2078	Ashad 31, 2077
Impairment charge/(reversal) on loan and advances to B/FIs	-	-
Impairment charge/(reversal) on loan and advances to customer	30,953,046	9,641,919
Impairment charge/(reversal) on financial Investment	-	-
Impairment charge/(reversal) on placement with banks and financial institutions	-	-
Impairment charge/(reversal) on property and equipment	-	-
Impairment charge/(reversal) on goodwill and intangible assets	-	-
Impairment charge/(reversal) on investment properties	-	-
Total	30,953,046	9,641,919



# **4.36 Personnel Expense**

Particulars	Ashad 31, 2078	Ashad 31, 2077
Salary	17,572,968	15,637,792
Allowance	1,386,814	42,000
Gratuity Expense	1,320,666	989,325
Provident fund	1,625,138	1,176,946
Uniform	735,000	450,000
Training & Development Expense	9,662	343,677
Leave Encashment	1,677,244	1,492,946
Medical	-	-
Insurance	-	-
Employees Incentive	-	-
Cash-settled share-based payments	-	-
Pension Expenses	-	-
Finance expense under NFRS	222,707	-
Other expenses related to staff	-	-
Sub total	24,550,197	20,132,686
Employees Bonus	817,498	2,164,290
Grand Total	25,367,695	22,296,975

# **4.37 Other Operating Expense**

Particulars	Ashad 31, 2078	Ashad 31, 2077
Directors' fee	270,214	198,378
Directors' expense	-	195,090
Auditors' remuneration	-	225,000.00
Other audit related expense	62,037	140,701
Professional and legal expense	217,620	18,099
Office administration expense (4.37.1)	11,359,284	9,904,457
Operating lease expense	2,089,310	1,492,137
Operating expense of investment properties	-	-
Corporate social responsibility expense	100,505	367,054
Onerous lease provisions	-	-
Other	-	-
Total	14,098,970	12,540,917



# 4.37.1 Office administration expense

Particulars	Ashad 31, 2078	Ashad 31, 2077
Water and electricity	448,270	395,658
Repair and maintenance		
(a) Building	-	-
(b) Vehicle	-	-
(c) Computer and accessories	-	-
(d) Office equipment and furniture	435,716	448,885
(e) Other	-	-
Insurance	1,253,959	1,455,582
Postage, telex, telephone, fax	191,543	144,654
Printing and stationery	1,132,665	660,007
News paper, books and journals	2,460	16,300
Advertisement	292,826	219,294
Donation	-	-
Security expense	3,490,344	3,490,344
Deposit and loan guarantee premium	-	-
Travel allowance and expense	715,582	341,434
Entertainment	480,813	473,222
Annual/special general meeting	_	_
expense		
Other		
(a) Commission & Discount	502	7,180
(b) Fuel Expense	305,149	213,190
(c) Internet & Connectivity Charges	460,499	266,564
(d) Membership Fees	-	-
(e) Office Expenses	808,829	471,131
(f) Bank Charges	-	3,256
(g) Share Issue Expenses	-	-
(g) Other	1,340,128	1,297,755
Total	11,359,284	9,904,457

# 4.38 Depreciation & Amortisation

Particulars	Ashad 31, 2078	Ashad 31, 2077
Depreciation on property and equipment	2,885,942	1,723,208
Depreciation on investment property	-	-
Amortisation of intangible assets	129,189	84,362
Total	3,015,131	1,807,570

# 4.39 Non operating income

Particulars	Ashad 31, 2078	Ashad 31, 2077
Recovery of loan written off	-	-
Other income	-	-
Total	-	-



# 4.40 Non operating expense

Particulars	Ashad 31, 2078	Ashad 31, 2077
Loan written off	-	-
Redundancy provision	-	-
Expense of restructuring	-	-
Other expense	2,330,019	-
Total	2,330,019	-

## 4.41 Income tax expense

Particulars	Ashad 31, 2078	Ashad 31, 2077
Current tax expense		
Current year	8,582,264	7,339,107
Adjustments for prior years	-	-
Net Current Tax	8,582,264	7,339,107
Deferred tax expense		
Origination and reversal of temporary differences	(6,362,795)	(736,580)
Changes in tax rate	-	-
Recognition of previously unrecognised tax losses	-	-
Net Deferred Tax	(6,362,795)	(736,580)
Total income tax expense	2,219,469	6,602,527

# 4.41.1 Reconciliation of tax expense and accounting profit

Particulars	Ashad 31, 2078	Ashad 31, 2077
Profit before tax	7,357,482	19,478,607
Tax amount at tax rate of 30%	2,207,245	5,843,582
Add: Tax effect of expenses that are not deductible for tax purpose	12,032,238	1,511,780
Less: Tax effect on exempt income	-	-
Add/less: Tax effect on other items	(5,657,219)	(16,255)
Total income tax expense	8,582,264	7,339,107
Effective tax rate	117%	38%



Malangwa, Sarlahi

# Comparision of Statement of Financial Position with Unaudited Financial Statements as on Ashad 31, 2078

		As per Unaudited	As per Audited	Variance in comparision with Audited		Reasons for Variance
Particulars	Notes	As on Ashad 31, 2078	As on Ashad 31, 2078	In Amount	%	
Assets						
Cash and cash equivalent	4.1	28,508,513	445,210,064	(416,701,551)	-1462%	Audit and NFRS adjustment/Regrouping
Due from Nepal Rastra Bank	4.2	54,432,583	54,432,583	(0)	-0%	
Placement with Bank and Financial Institutions	4.3	416,699,743	-	416,699,743	100%	Regrouping
Derivative financial instruments	4.4		-	-		
Other trading assets	4.5		-	-		
Loan and Advances to B/Fls	4.6	-	-	-	0%	
Loans and advances to customers	4.7	972,085,491	918,301,932	53,783,559	5.53%	Audit and NFRS adjustment
Investment in securities	4.8	-	-	-	0%	
Current Tax Assets	4.9	-	-	-	0%	
Investment in subsidiaries	4.10	-	-	-		
Investment in Associates	4.11	-	-	-		
Investment property	4.12	-	-	-		
Property and equipment	4.13	15,864,714	14,914,474	950,240	6%	Audit and NFRS adjustment
Goodwill and Intangible Assets	4.14	602,071	497,249	104,822	100%	Audit and NFRS adjustment
Deferred tax assets	4.15	-	8,994,494	(8,994,494)	100%	Audit and NFRS adjustment
Other assets	4.16	91,412,483	5,347,433	86,065,050	94%	Audit and NFRS adjustment
Total Assets		1,579,605,598	1,447,698,230	131,907,368		
Liabilities						
Due to Bank and Financial Institutions	4.17	-	-	-	0%	
Due to Nepal Rastra Bank	4.18	-	-	-	0%	
Derivative Financial instruments	4.19	-	-	-	0%	
Deposit from customers	4.20	1,100,942,641	1,100,942,853	(212)	-0%	Audit and NFRS adjustment
Borrowings	4.21	-	-	-	0%	
Current Tax Liabilities	4.9	666,461	6,580,500	(5,914,039)	100%	Audit and NFRS adjustment
Provisions	4.22	58,165,284	2,152,616	56,012,668	0%	
Deferred tax liabilities	4.15	-	-	-	0%	
Other liabilities	4.23	12,120,509	21,514,464	(9,393,955)	-78%	Audit and NFRS adjustment
Debt securities issued	4.24	-	-	-	0%	
Subordinated Liabilities	4.25	-	-	-	0%	
			-	-	0%	
Total liabilities		1,171,894,895	1,131,190,432	40,704,463		
Equity						
Share Capital	4.26	272,270,604	272,270,604	-	0%	
Share Premium		6,668,252	6,668,252	-	100%	Audit and NFRS adjustment
Retained Earning		64,386,734	4,874,751	59,511,983	100%	Audit and NFRS adjustment
Reserves	4.27	64,385,113	32,694,190	31,690,923	49%	Audit and NFRS adjustment
Total equity attributable to equity holders		407,710,703	316,507,797	91,202,906	22%	Audit and NFRS adjustment
Non-controlling interests		-	-	-	0%	
Total equity		407,710,703	316,507,797	91,202,906	22%	
Total liabilities and equity		1,579,605,598	1,447,698,230	131,907,368		
Contingent liabilities and commitment	4.28			-	0%	
Net assets value per share		149.74	116.25	33.50	22%	Audit and NFRS adjustment



Malangwa, Sarlahi

## Comparision of Statement of Profit or Loss with Unaudited Financial Statements for the Period ended on Ashad 31 2078

		As per Unaudited	As per Audited	Variance		Reasons for Variance
	Notes	FY 2077-78	FY 2077-78	In Amount	%	
Interest Income	4.29	119,819,832	126,138,657	(6,318,825)	-5%	Audit adjustment
Interest Expense	4.30	51,864,540	51,864,540	(0)	-0%	
Net interest income		67,955,292	74,274,117	(6,318,825)	<b>-9</b> %	
Fees and Commission Income	4.31	892,610	8,848,227	(7,955,617)	-891%	Audit adjustment
Fees and Commission Expense	4.32		-	-	0%	
Net fee and Commission income		892,610	8,848,227	(7,955,617)	<b>-891</b> %	
Net interest fee and commission income		68,847,902	83,122,345	(14,274,443)	-21%	
Net Trading Income	4.33	-	-	-	0%	
Other Operating Income	4.34	10,894,227	-	10,894,227	100%	Audit adjustment
Total operating income		79,742,129	83,122,345	(3,380,216)	-4%	
Impairment charge/(reversal) for loans and other losses	4.35	12,682,063	30,953,046	(18,270,983)	-144%	Audit adjustment
Net Operating income		67,060,066	52,169,298	14,890,768	22%	
Operating expenses						
Personal Expense	4.36	25,112,189	25,367,695	(255,506)	-1%	Audit adjustment
Other Operating Expenses	4.37	8,852,224	14,098,970	(5,246,746)	-59%	Audit adjustment
Depreciation and amortisation	4.38	3,015,131	3,015,131	(0)	-0%	Audit adjustment
Operating Profit		30,080,522	9,687,502	20,393,020	68%	
Non operating income	4.39	-	-	-	0%	
Non operating expense	4.40	3,008,090	2,330,019	678,071	0%	
Profit before income tax		27,072,432	7,357,482	19,714,950	<b>73</b> %	
Income tax expense	4.41	8,121,390	2,219,469	5,901,921	73%	
Current tax		8,121,390	8,582,264	(460,874)	-6%	Audit adjustment
Deferred tax income		-	(6,362,795)	6,362,795	100%	Audit adjustment
Profit for the period		18,951,042	5,138,013	13,813,029	<b>73</b> %	
Profit attributable to:						
Equity holders of the bank		18,951,042	5,138,013	13,813,029	73%	
Non-controlling interest		-	-		0%	
Profit for the period		18,951,042	5,138,013	13,813,029	73%	
Earnings per share:		18,951,042	5,138,013			
Basic earnings per share		6.96	1.89			Audit adjustment
Diluted earnings per Share						



Malangwa, Sarlahi

# Comparision of Statement of Comprehensive Income with unaudited financial of Ashad 31 2078

Particulars		As per Unaudited	As per Audited	Variance		Reasons for Variance
	Notes	2077-78	2077-78	In Amount	%	
Profit for the Year		18,951,042	5,138,013	13,813,029	<b>73</b> %	
Other Comprehensive Income, Net of Income Tax			-			
a) Items that will not be Reclassified to Profit or Loss			-			
Gains/(Losses) from Investments in Equity Instruments Measured at Fair Value		-	-	-	0%	
Gains/(Losses) on Revalution			-	-		
Atuarial Gains/(Losses) on Defined Benefit Plans		-	(1,703,596)	1,703,596	0%	
Income Tax relating to above items		-	511,079	(511,079)	0%	
Net Other Comprehsive Income that will not be reclassified to Profit or Loss		-	(1,192,517)	1,192,517		
b) Items that are or may be reclassified to Profit or Loss			-	-		
Gains/(losses) on cash flow hedge			-	-		
Exchange gains/(losses) (arising from translating financial assets of foreign operation)			-	-		
Income tax relating to above items			-	-		
Reclassify to profit or loss			-	-		
Net Other Comprehsive Income that are or may be reclassified to Profit or Loss			-	-	0%	
c) Share of Other Comprehensive Income of Associate Accounted as per Equity Method			-	-		
Other Comprehensive Income for the Year, Net of Income Tax			-	-		
Total Comprehensive Income for the Year		-	(1,192,517)	1,192,517	0%	
Total Comprehensive Income Attributable to:		18,951,042	3,945,496	15,005,546	73%	
Equity holders of the Bank		18,951,042	3,945,496	15,005,546		
Non-controlling interest		-	-	-		
Total Comprehensive income for the period		18,951,042	3,945,496	15,005,546		



Malangwa, Sarlahi

**Notes to the Financial Statements** 

For the year ended Ashad 31, 2078

Kev	Ind	lica	tors

S.N	Particulars	Indicators	F.Y 2077-78	F.Y 2076-77	F.Y 2075-76	F.Y 2074-75	F.Y 2073-74
1	Net profit/total income	%	3.81	9.63	3.84	15.92	20.85
2	Earning per share	Rs.	1.89	7.15	2.44	17.00	21.41
3	Market price per share	Rs.	460.00	460.00	460.00	460.00	1,059.00
4	Price/earning ratio	Ratio	243.76	64.36	188.54	27.05	49.46
5	Dividend or bonus per share	Rs.	-	-	-	12.30	24.21
6	Cash dividend	Rs.	-	-	-	0.60	1.21
7	Interest income/loan and advances	%	13.74	17.25	15.54	17.25	15.99
8	Employee expenses/total operating expenses	%	59.71	60.85	47.19	34.00	33.53
9	Interest Expenses/Deposits from Customer	%	4.71	7.96	6.56	6.50	6.41
10	Exchange income/total income	%	-	-	-	-	-
11	Staff bonus/total employee expenses	%	3.22	9.71	7.65	11.69	14.97
12	Net profit/loans and advances	%	0.56	1.84	0.71	3.41	4.26
13	Net profit/total assets	%	0.35	1.17	0.43	2.00	2.76
14	Total loans and advances/total deposit	%	83.41	81.91	78.57	60.88	66.20
15	Total operating expenses/total assets	%	2.93	3.33	3.28	9.14	9.36
	Capital adequacy ratio						
	a) Core Capital	%	28.78	24.57	27.05	24.00	22.00
	b) Supplementary Capital	%	1.25	0.85	0.90	0.84	0.85
	c) Total Capital Fund	%	30.03	25.42	27.94	24.84	22.85
16	Cash reserve ratio (CRR)	%	4.94	4.63	4.80	5.56	4.39
17	NPAs/total loan and advances	%	6.39	6.39	3.21	0.80	1.65
18	Base rate	%	9.66	11.87	13.69	12.86	-
19	Weighted average interest rate spread	%	8.76	6.54	6.58	10.75	10.71
20	Book net worth	Rs.	116.25	121.42	115.37	151.95	110.24
21	Total shares	No.	2,722,706	1,801,557.34	1,801,557.34	729,948.00	729,948.00
22	Total employees	No.	49.00	44.00	36.00	31.00	49.00
23	Others						

<sup>\*</sup>Note: Key Indicators of Previous Years has been show as per Audited Financial Statement.



## **Notes to the Financial Statements**

For the Year Ended Ashad 31, 2078

# **1 Reporting Entity**

Sahara Bikash Bank Limited (The "Bank") is incorporated on 28-Poush, 2066, vide registration no 1202/066/067 under the Nepal Companies Act, 2063 having its registered Office at Malangwa-9. The bank is registered as Class "B" Licensed institution under the Bank & Financial Institution Act, 2017 on 18 Asoj 2067 vide registration no NRB/License/KHA/85/067/068 The Bank's share are listed and traded in Nepal Stock Exchange Limited & its stock symbol is "SHBL". The share transaction in the NEPSE was suspended as on reporting date.

The Bank offers banking services of banking products and services including loan and advances, deposits, trade finance etc. Bank operates in Sarlahi district and comprises of 4 Branches & 1 Extension as on Ashad end 2078.

## 2 Basis of Preparation

The financial statements are prepared on accrual basis in accordance with Nepal Financial Reporting Standards (NFRS) pronounced by Accounting Standard Board of Nepal as effective on September, 13, 2013 and the manner required by the Nepal Companies Act and in the format as prescribed by Nepal Rastra Bank in Directive No. 4 of NRB Unified Directive 2076.

The financial statements comprises the Statement of Financial Position, Statement of Profit or Loss and Statement of Other Comprehensive Income shown in a single statement, the Statement of Changes in Equity, the Statement of Cash Flows and the Notes to the Accounts.

## 2.1 Statement of Compliance

The financial statements of the company have been prepared in accordance with Nepal Financial Reporting Standards (NFRS), as pronounced by the Institute of Chartered Accountants of Nepal (legally delegated authority under Companies Act to do so) issued by the Accounting Standard Board of Nepal so far as applicable and in the format as prescribed by Nepal Rastra Bank in Directive no. 4 of NRB Unified Directives and other applicable laws.

The principal accounting policies adopted in the preparation of these financial statements are presented below and apply to the Bank. These policies have been consistently applied to all years presented, unless otherwise stated.

### 2.2 Reporting Period and Approval of Financial Statements

### 2.2. Reporting Period

The bank follows the Nepalese financial year based on Nepali calender starting from 1st Shrawan 2077 and ending on 31st Ashad 2078.(16th July 2020 to 15th July 2021).

The accompanied financial statements have been approved and authorized for issue by the Board of Directors in its meeting held on 22nd of Poush 2078 have been recommended for approval by shareholders in the Annual General Meeting.

# 2.2.2Responsibility for Financial Statements

The Board of Directors acknowledges the responsibility for the preparation and fair presentation of the financial statements of "Sahara Bikash Bank Limited" in accordance with NFRS and in applicable format as prescribed by Nepal Rastra Bank in Unified Directive.

### 2.3 Functional and Presentation Currency

The financial statements are presented in Nepalese Rupees (Rs) which is the functional and presentation currency. All financial information presented in NPR has been rounded to the nearest rupee except where indicated otherwise.

### 2.4 Use of Estimates, Assumptions and Judgments

The Bank, under NFRS, is required to apply accounting policies to most appropriately suit its circumstances and operating environment. Further the Bank is required to make judgement in respect of items where the choice of specific policy, accounting estimate or assumption to be followed could materially affect the financial statements. This may later be determined that a different choice could have been more appropriate.



NFRS requires the Bank to make estimates and assumptions that will affect the assets, liabilities, disclosure of contingent assets and liabilities, and profit or loss as reported in the financial statements.

The Bank applies estimates in preparing and presenting the financial statements. The estimates and underlying assumptions are reviewed periodically. Revision to accounting estimates are recognized in the period in which the estimates are revised and are applied prospectively.

Disclosures of the accounting estimates have been included in the relevant sections of the notes wherever the estimates have been applied along with the nature and effect of changes of accounting estimates, if any.

### 2.5 Going Concern

The financial statements are prepared on a going concern basis, as the Board of the Bank is satisfied that the Bank has the resources to continue in business for the foreseeable future. In making this assessment, the Board of Directors have considered a wide range of information relating to present and future conditions, including future projections of profitability, cash flows and capital resources.

## 2.6 Changes in Accounting Policies

There are different accounting principles adopted by management and these policies are consistently applied to all years presented except or changes in accounting policies that has been disclosed separately. The Bank, under NFRS, is required to apply accounting policies to most appropriately suit its circumstances and operating environment. Further, the Bank is required to make judgments in respect of items where the choice of specific policy, accounting estimate or assumption to be followed could materially affect the financial statements. This may later be determined that a different choice could have been more appropriate. The accounting policies have been included in the relevant notes for each item of the financial statements and the effect and nature of the changes, if any, have been disclosed.

### 2.7 Reporting Pronouncements

The Bank has, for the preparation of financial statements, adopted the NFRS pronounced by ASB as effective on September 13, 2013. The NFRS conform, in all material respect, to International Financial Reporting Standards (IFRS) as issued by the International Accounting Standards Board (IASB).

However, the Institute of Chartered Accountants of Nepal (ICAN) has resolved that Carve-outs in NFRS with Alternative Treatment and effective period shall be provided to the Banks and Financial Institutions regulated by NRB on the specific recommendation of Accounting Standard Board (ASB).

### 2.8 New Standards in issue but not yet effective

A number of new standards and amendments to the existing standards and interpretations have been issued by IASB after the pronouncements of NFRS with varying effective dates. Those become applicable when ASB Nepal incorporates them within NFRS.

### 2.9 New Standards & Interpretations Not Adopted

In preparing financial statement, Standards and pronouncement issued by Accounting Standard Board Nepal has been adopted. Management has used its assumptions and understandings for preparation of financial statements under compliance with NFRS, however, certain interpretations might vary regarding the recognition, measurement, and other related provisions where the standards are not specific and not clear.

### 2.10 Discounting

Discounting has been applied where assets and liabilities are non-current and the impact of the discounting is material.

### 2.11 Limitation on NFRS implementation

If the information is not available and the cost to develop would exceed the benefit derived, such exception to NFRS implementation has been noted and disclosed in respective section.



# **3 Significant Accounting Policies**

#### 3.1 Basis of Measurement

The Financial Statements of the Bank have been prepared on the historical cost basis, except for the following material items in the Statement of Financial Position:

- Financial assets and financial liabilities held at amortized cost at measured using a rate that is a close approximation of effective interest rate.
- Liabilities for defined benefit obligations are recognized at the present value of the defined benefit obligation less the fair value of the plan assets.

The Bank, while complying with the reporting standards, makes critical accounting judgement as having potentially material impact on the financial statements. The significant accounting policies that relate to the financial statements as a whole along with the judgements made are described herein.

Where an accounting policy is generally applicable to a specific item, the policy is described within that relevant note. NFRS requires the Bank to exercise judgement in making accounting estimates. Description of such estimates has been given in the relevant sections wherever they have been applied.

#### 3.2 Basis of Consolidation

The Bank does not have control over any other entity for consolidation of Financial Statements.

### 3.3 Cash and Cash Equivalent

Cash and cash equivalents include cash in hand, balances with BFIs, money at call & short notice and highly liquid financial assets with original maturities of three months or less from the acquisition dates that are subject to an insignificant risk of changes in their fair value and are used by the Bank in the management of its short-term commitments.

Cash and cash equivalents are carried at amortized cost in the statement of financial position.

### 3.4 Financial Assets and Financial Liabilities:

#### A. Recognition:

All financial assets are recognized and derecognized on trade date when the purchase or sale of a financial asset is under a contract whose terms require delivery of the financial asset within the timeframe established by the market concerned.

### **B.** Classification

The Bank classifies the financial assets as subsequently measured at amortized cost or fair value on the basis of the Bank's business model for managing the financial assets and the contractual cash flow characteristics of the financial assets.

The two classes of financial assets are:

#### i. Financial assets measured at amortized cost

The Bank classifies a financial asset measured at amortized cost if both of the following conditions are met:

- The asset is held within a business model whose objective is to hold assets in order to collect contractual cash flows and
- The contractual terms of the financial asset give rise on specified dates to cash flows that are solely payments of principal and interest on the principal amount outstanding.



#### ii. Financial asset measured at fair value

Financial assets other than those measured at amortized cost are measured at fair value. Financial assets measured at fair value are further classified into two categories as below:

## · Financial assets at fair value through profit or loss.

Financial assets are classified as fair value through profit or loss (FVTPL) if they are held for trading or are designated at fair value through profit or loss. Upon initial recognition, transaction cost is directly attributable to the acquisition are recognized in profit or loss as incurred. Such assets are subsequently measured at fair value and changes in fair value are recognized in Statement of Profit or Loss.

### Financial assets at fair value through other comprehensive income

Investment in an equity instrument that is not held for trading and at the initial recognition, the Bank makes an irrevocable election that the subsequent changes in fair value of the instrument is to be recognized in other comprehensive income are classified as financial assets at fair value though other comprehensive income. Such assets are subsequently measured at fair value and changes in fair value are recognized in other comprehensive income.

#### iii. Financial Liabilities

The Bank classifies its financial liabilities, other than financial guarantees and loan commitments, as follows;

## • Financial Liabilities at Fair Value through Profit or Loss:

Financial liabilities are classified as fair value through profit or loss if they are held for trading or are designated at fair value through profit or loss. Upon initial recognition, transaction costs are directly attributable to the acquisition are recognized in Statement of Profit or Loss as incurred. Subsequent changes in fair value is recognized at profit or loss

#### • Financial Liabilities measured at amortised cost:

All financial liabilities other than measured at fair value though profit or loss are classified as subsequently measured at amortized cost using effective interest rate method.

#### C. Measurement

Financial assets are initially measured at fair value, plus transaction costs, except for those financial assets classified as at fair value through profit or loss (FVTPL), which are initially measured at fair value.

All recognized financial assets are subsequently measured in their entirety at either amortized cost or fair value.

### **D. De-recognition**

Bank shall derecognise financial assets when and only when the contractual rights to the cash flows from the financial asset expire or it transfers the financial assets and transfer qualifies for derecognition as per NFRS 9.

Bank shall derecognise financial liabilities from statement of financial position when and only when it is extinguished. i.e. When the obligation specified in the contract is discharged or cancelled or expires.

### E. Determination of Fair Value

Fair value is the amount for which an asset could be exchanged, or a liability settled, between knowledgeable, willing parties in an arm's length transaction on the measurement date. The fair value of a liability reflects its non-performance risk. The fair values are determined according to the following hierarchy:

**Level 1** fair value measurements are those derived from unadjusted quoted prices in active markets for identical assets or liabilities.

**Level 2** valuations are those with quoted prices for similar instruments in active markets or quoted prices for identical or similar instruments in inactive markets and financial instruments valued using models where all significant inputs are observable.

**Level 3** portfolios are those where at least one input, which could have a significant effect on the instrument's valuation, is not based on observable market data.

When available, the Bank measures the fair value of an instrument using quoted prices in an active market for that instrument. A market is regarded as active if quoted prices are readily and regularly available and represent actual



and regularly occurring market transactions on an arm's length basis. If a market for a financial instrument is not active, the Bank establishes fair value using a valuation technique. Valuation techniques include using recent arm's length transactions between knowledgeable, willing parties (if available), reference to the current fair value of other instruments that are substantially the same, discounted cash flow analyses.

The best evidence of the fair value of a financial instrument at initial recognition is the transaction price – i.e. the fair value of the consideration given or received. However, in some cases, thefair value of a financial instrument on initial recognition may be different to its transaction price. If such fair value is evidenced by comparison with other observable current market transactions in the same instrument (without modification) or based on a valuation technique whose variables include only data from observable markets, then the difference is recognized in profit or loss on initial recognition of the instrument. In other cases, the difference is not recognized in profit or loss immediately but is recognized over the life of the instrument onan appropriate basis or when the instrument is redeemed, transferred or sold, or the fair value becomes observable.

All unquoted equity investments are recorded at cost, considering the non-trading of promoter shares up to the date of balance sheet, the market price of such shares could not be ascertained with certainty. Hence, these investments are recognized at cost net of impairment, if any.

#### F. Impairment on Loans & Advances

The Bank reviews its individually significant loans and advances at each reporting date to assess whether an impairment loss should be provided in the Statement of Profit or Loss. The Management's judgement is extensively used in the estimation of the amount and timing of future cash flows when determining the impairment loss. These estimates are based on assumptions about a number of factors and hence actual results may differ, resulting in future changes to the provisions made. The individual impairment provision applies to financial assets evaluated individually for impairment and is based on Management's best estimate of the present value of the future cash flows that are expected to be received. In estimating these cash flows, Management makes judgements about the number of factors including a borrower's financial situation and the net realisable value of any underlying collateral. The Bank considers the following factors in assessing objective evidence of impairment:

- Whether the counterparty is in default of principal or interest payments.
- When a counterparty files for bankruptcy and this would avoid or delay discharge of its obligation.
- Where the Bank initiates legal recourse of recovery in respect of a credit obligation of the counterpart.
- Where the Bank consents to a restructuring of the obligation, resulting in a diminished financial obligation, demonstrated by a material forgiveness of debt or postponement of scheduled payments.
- Where there is observable data indicating that there is a measurable decrease in the estimated future cash flows of a group of financial assets, although the decrease cannot yet be identified with specific individual financial assets.

A collective impairment provision is established for:

- groups of homogeneous loans and advances and investment securities which are held-to-maturity, that are not considered individually significant; and
- groups of assets that are individually significant but that were not found to be individually impaired. The collective impairment is carried using the statistical modelling such as historical trends of probability of defaults, timings of recoveries, and current economic and market conditions which may warrant for the loss being greater than the suggested by the historical trends.

Carve out adopted for assessment of impairment charge

The Bank has opted to apply carve out on impairment of loans and receivables. Accordingly, individual and collective impairment loss amount calculated as per NFRS is compared with the impairment provision required under NRB directive no. 2, higher of the amount derived from these measures is taken as impairment loss for loans and receivables.

## 3.5 Trading Assets

Trading assets are those assets that the licensed institution acquires principally for the purpose of selling in the near term, or holds as part of a portfolio that is managed together for short-term profit shall be presented under this account head. The other trading asset includes non derivative financial assets. It includes Government bonds, NRB Bonds, Domestic Corporate bonds, Treasury bills, Equities etc. held primarily for the trading purpose.



Trading assets and liabilities are initially recognized at fair value and subsequently measured at fair value in the statement of financial position, with transaction costs recognized in profit or loss. All changes in fair value are recognized as part of net trading income in profit or loss as regarded as fair value through profit & loss account.

#### 3.6 Derivative Assets and Derivative Liabilities

Derivatives held for risk management purposes include all derivative assets and liabilities that are not classified as trading assets or liabilities. Derivatives held for risk management purposes are measured at fair value in the statement of financial position.

Derivative Assets includes instruments like interest rate swap, currency swap, forward foreign exchange contract etc. held for trading as well as risk management purposes.

Derivative Liabilities includes instruments like interest rate swap, currency swap, forward exchange contract etc. held for trading as well as for risk management purposes.

Considering the requirement of NAS 39 for qualification of hedge accounting and cost benefits along with materiality, Bank has not adopted hedge accounting for certain derivatives held for risk management.

## 3.7 Property and Equipment

### A. Recognition and Measurement

The cost of an item of property and equipment shall be recognized as an asset, initially recognized at cost, if, and only if:

- it is probable that future economic benefits associated with the item will flow to the entity; and
- the cost of item can be measured reliably.

Cost includes expenditure that is directly attributable to the acquisition of the asset. The cost of self-constructed assets includes the following:

- · the cost of materials and direct labor;
- any other costs directly attributable to bringing the assets to a working condition for their intended use;
- when the Bank has an obligation to remove the asset or restore the site, an estimate of the costs of dismantling and removing the items and restoring the site on which they are located; and
- · Capitalized borrowing costs.

All categories of Property, Plant and Equipment are initially recorded at cost. Property, Plant and equipment are subsequently measured at historical cost less depreciation and impairment losses.

Subsequent costs are included in the asset's carrying amount or recognized as a separate asset, as appropriate, only when it is probable that future economic benefits associated with the item will flow to the Bank and the cost of the item can be measured reliably. All other repairs and maintenance are charged to profit or loss during the financial period in which they are incurred.

Assets with a value of less than NPR 2,000 are charged off to revenue irrespective of their useful life in the year of purchase.

### **B. Capital Work in Progress**

Fixed assets under construction and cost of assets not ready for use are shown as capital work in progress.



### **C. Depreciation**

Depreciation on other assets is calculated using the straight- line method to allocate their cost to their residual values over their estimated useful life as per management judgement.

The estimated useful lives of various class of PPE for the current year and comparative years are as follows:

Class of PPE	Revised Useful Life under SLM Method
Lease hold Properties	10
Computers	5
Vehicles-2 Wheeler	8
Vehicles-4 Wheeler	NA
Furniture & Fixture	10
Machinery	NA
Equipment & Others	5

The rates have been applied consistently over the years. The assets' residual values and useful lives are reviewed, and adjusted if appropriate, at each reporting date. An asset's carrying amount is written down immediately to its estimated recoverable amount if the asset's carrying amount is greater than its estimated recoverable amount.

Gains and losses on disposal of property and equipment are determined by reference to their carrying amount and are included in profit or loss.

Depreciation method, useful lives and residual value are reviewed at each reporting date and adjusted, if any.

### 3.8 Goodwill/Intangible Assets

#### A. Acquired Software:

Acquired software's are capitalized on the basis of the costs incurred to acquire and bring to use the specific software. These costs are amortized over their estimated useful lives on straight line method (till previous year, amortized using straight line method over 5 years) and assessed for impairment whenever there is an indication that the intangible asset may be impaired. Costs that are directly associated with the production of identifiable and unique software products controlled by the Bank, and that will probably generate economic benefits exceeding costs beyond one year, are recognized as intangible assets. Costs associated with developing or maintaining software programs are recognized as an expense as incurred.

Amortization methods, useful lives and residual values are reviewed at each reporting date and adjusted if appropriate.

#### **B. Goodwill:**

Any excess of the cost of acquisition over the fair values of the identifiable net assets acquired in Business Combination is recognised as goodwill. Following initial recognition, goodwill is measured at cost less any accumulated impairment losses.

Goodwill is reviewed for impairment annually, or more frequently, if events or changes in circumstances indicate that the carrying value may be impaired.

## **C. Acquired Intangible Assets**

Intangible assets are initially measured at fair value, which reflects market expectations of the probability that the future economic benefits embodied in the asset will flow to the Bank and are amortized on the basis of their expected useful lives.

Amortization methods, useful lives and residual values are reviewed at each reporting date and adjusted if appropriate.



### 3.9 Investment Property/Non-Current Assets held for Sale

### **A. Investment Property**

Land or land and building other than those classified as property and equipment; and non current assets held for sale under relevant accounting standard shall be presented under this account head. This shall include land, land and building acquired as non banking assets by the Bank but not sold as on reporting date.

The Bank holds as investment property that has been acquired through enforcement of security over the loans and advances if any.

#### **B. Non Current Assets held for Sale**

Non-current assets (such as property) and disposal groups (including both the assets and liabilities of the disposal groups) are classified as held for sale and measured at the lower of their carrying amount and fair value less cost to sell when: (i) their carrying amounts will be recovered principally through sale; (ii) they are available-for-sale in their present condition; and (iii) their sale is highly probable.

Immediately before the initial classification as held for sale, the carrying amounts of the assets (or assets and liabilities in a disposal group) are measured in accordance with the applicable accounting policies described above.

### 3.10 Income tax

Tax expenses comprises of current tax and deferred tax and are recognised in profit and loss except to the extent that they relate to items recognised directly in equity or in other comprehensive income.

### **A. Current Tax**

Current tax is the expected tax payable or recoverable on the taxable income or loss for the year, using tax rates enacted or substantively enacted at the reporting date, and any adjustment to tax payable in respect of previous years. Current tax payable also includes any tax liability arising from the declaration of dividends.

#### **B. Deferred Tax**

Deferred income tax is provided in full on all temporary differences arising between the tax bases of assets and liabilities and their carrying values for financial reporting purposes. However, if the deferred income tax arises from the initial recognition of an asset or liability in a transaction other than a business combination that at the time of the transaction affects neither accounting nor taxable profit nor loss, it is not accounted for. Deferred income tax is determined using tax rates and laws that have been enacted or substantively enacted at the reporting date and are expected to apply when the related deferred income tax liability is settled. Deferred income tax assets are recognized only to the extent that it is probable that future taxable profits will be available against which the temporary differences can be utilized. Deferred income tax is provided on temporary differences arising on investments in subsidiaries and associates, except where the timing of the reversal of the temporary difference is controlled by the Bank and it is probable that the temporary difference will not reverse in the foreseeable future.

The measurement of deferred tax reflects the tax consequences that would flow from the manner in which the Bank expects, at the reporting date, to recover or settle the carrying amount of its assets and liabilities. Deferred tax assets and liabilities are offset only if certain criteria are met.

### 3.11 Deposits, Debt Securities Issued and Subordinated Liabilities

#### A. Deposits

The Bank accepts deposits from its customers under account, current, term deposits and margin accounts which allows money to be deposited and withdrawn by the account holder. These transactions are recorded on the bank's books, and the resulting balance is recorded as a liability for the Bank and represents the amount owed by the Bank to the customer.

### **B. Debt Securities Issued**

It includes debentures, bonds or other debt securities issued by the Bank. Deposits, debt securities issued, and subordinated liabilities are initially measured at fair value minus incremental direct transaction costs, and subsequently measured at their amortised cost using the effective interest method, except where the Group designates liabilities at fair value through profit or loss. However, debentures issued by the bank are subordinate to the deposits from customer.



#### C. Subordinated Liabilities

Subordinated Liabilities includes liabilities subordinated, at the event of winding up, to the claims of depositors, debt securities issued and other creditors. It shall include redeemable preference share, subordinated notes issued, borrowings etc.

Bank doesn't have such deposits, debt securities and subordinated liabilities.

#### 3.12 Provisions

A provision is recognized when as a result of a past event, the licensed institution has a present legal or constructive obligation that can be estimated reliably, and it is probable that an outflow of economic benefits will be required to settle the obligation.

### A. Provision for Redundancy

It shall include benefits payable as a result of employment being terminated or based on a dismissal plan of the licensed institution. It also includes provision for employees' termination benefits like voluntary retirement scheme.

### **B. Provision for Restructuring**

Restructuring includes sale or termination of a line of business, closure of business locations or relocation in a region, changes in management structure, fundamental reorganizations that restructuring that is recognized as per the requirement of NFRSs. Provision for the same shall be done.

## C. Pending Legal Issues and Tax Litigation

It includes provisions for pending legal issues and tax litigation.

#### **D. Onerous Contracts**

Provision for onerous contract is recognized when the expected benefits to be derived by the licensed institution from a contract is lower than the avoidable cost of meeting its obligation under the contract.

Bank has not made any such provisions as mentioned above as on reporting date.

### 3.13 Revenue Recognition:

### Interest income

Interest income is recognised in profit or loss using the effective interest method. The 'effective interest rate' is the rate that exactly discounts estimated future cash payments or receipts through the expected life of the financial instrument to:

- a. the gross carrying amount of the financial asset; or
- b. the amortised cost of the financial liability.

When calculating the effective interest rate for financial instruments other than credit-impaired assets, the Bank estimates future cash flows considering all contractual terms of the financial instrument, but not expected credit losses. For credit-impaired financial assets, a credit-adjusted effective interest rate is calculated using estimated future cash flows including expected credit losses. The calculation of the effective interest rate includes transaction costs and fees and points paid or received that are an integral part of the effective interest rate. Transaction costs include incremental costs that are directly attributable to the acquisition or issue of a financial asset or financial liability.

### Amortised cost and gross carrying amount:

The 'amortised cost' of a financial asset or financial liability is the amount at which the financial asset or financial liability is measured on initial recognition minus the principal repayments, plus or minus the cumulative amortisation using the effective interest method of any difference between that initial amount and the maturity amount and, for financial assets, adjusted for any expected credit loss allowance.

The 'gross carrying amount of a financial asset' is the amortised cost of a financial asset before adjusting for any expected credit loss allowance.



### Calculation of interest income and expenses:

In calculating interest income and expenses, the effective interest rate is applied to the gross carrying amount of the asset (when the asset is not credit-impaired) or to the amortised cost of the liability. However, for financial assets that have become credit-impaired subsequent to initial recognition, interest income is calculated by applying the effective interest rate to the amortised cost of the financial asset. If the asset is no longer credit-impaired, then the calculation of interest income reverts to the gross basis. For financial assets that were credit-impaired on initial recognition, interest income is calculated by applying the credit-adjusted effective interest rate to the amortised cost of the asset. The calculation of interest income does not revert to a gross basis, even if the credit risk of the asset improves.

## Fee and commission income

Fees and commissions are recognized on an accrual basis when the service has been provided or significant act performed whenever the benefit exceeds cost in determining such value. Whenever, the cost of recognizing fees and commissions on an accrual basis exceeds the benefit in determining such value, the fees and commissions are charged off during the year. Fee and commission income – including account servicing fees, sales commission, – is recognised as the related services are performed.

#### **Dividend income**

Dividend income on equity instruments are recognized in the statement of profit and loss within other income when the Bank's right to receive payment is established. Dividend income refers to any distribution of a Bank earnings to shareholders from stocks or mutual funds you own.

### **Net trading income**

Trading income comprises gains less losses relating to trading assets and liabilities, and includes all realized interest, dividend and foreign exchange differences as well as unrealized changes in fair value of trading assets and liabilities shall be presented under this account head.

Bank doesn't have any trading assets and liabilities.

### 3.14 Interest expense

Interest Expenses includes interest accrued on deposits collected, debt securities issued, borrowings obtained, subordinated liabilities, amount due to bank and financial institutions, due to NRB etc.

Interest on borrowing from banks has been recorded in interest expenses.

## 3.15 Employees Benefits

### (i) Short-term Benefits and Defined Contribution

Short term employee benefit obligations are measured on an undiscounted basis and are expensed as the related service is provided. A liability is also recognized for the amount expected to be paid under bonus required by the Bonus Act, 2030 to pay the amount as a result of past service provided by the employee and the obligation can be estimated reliably under short term employee benefits.

Short-term employee benefits include all the following items (if payable within 12 months after the end of the reporting period):

- · wages, salaries and social security contributions,
- paid annual leave and paid sick leave,
- profit-sharing and bonuses and
- · non-monetary benefits



### (ii) Post-Employment Benefits

Post-employment benefit plan includes the followings:

### a) Defined Contribution Plan:

A defined contribution plan is a post-employment benefit plan under which the Bank pays fixed contributions into a separate entity and has no legal or constructive obligation to pay further amounts. Obligations for contributions to defined contribution plans are recognised as personnel expenses in profit or loss in the periods during which related services are rendered.

Contributions to a defined contribution plan that are due more than 12 months after the end of the reporting period in which the employees render the service are discounted to their present value.

All employees of the Bank are entitled to receive benefits under the provident fund, a defined contribution plan, in which both the employee and the Bank contribute monthly at a pre-determined rate of 10% of the basic salary. The Bank does not assume any future liability for provident fund benefits other than its annual contribution. The bank has not considered the gratuity of 8.33% as required by new Labor Act on the assumption the provision of the Act shall not be applicable to the bank.

### b) Defined Benefit Plan:

A defined benefit plan is a post-employment benefit plan other than a defined contribution plan. The Bank's net obligation in respect of defined benefit plans is calculated separately for each plan by estimating the amount of future benefit that employees have earned in return for their service in the current and prior periods. That benefit is discounted to determine its present value. Any unrecognised past service costs and the fair value of any plan assets are deducted.

The Bank recognises all actuarial gains and losses net of deferred tax arising from defined benefit plans immediately in other comprehensive income and all expenses related to defined benefit plans in employee benefit expense in profit or loss.

The Bank recognises gains and losses on the curtailment or settlement of a defined benefit plan when the curtailment or settlement occurs. The gain or loss on curtailment or settlement comprises any resulting change in the fair value of plan assets, any change in the present value of the defined benefit obligation, any related actuarial gains and losses and any past service cost that had not previously been recognised.

#### c) Termination Benefits:

Termination benefits are recognised as an expense when the Bank is demonstrably committed, without realistic possibility of withdrawal, to a formal detailed plan to either terminate employment before the normal retirement date, or to provide termination benefits as a result of an offer made to encourage voluntary redundancy. Termination benefits for voluntary redundancies are recognised as an expense if the Bank has made an offer of voluntary redundancy, it is probable that the offer will be accepted, and the number of acceptances can be estimated reliably. If benefits are payable more than 12 months after the reporting date, then they are discounted totheir present value.

### 3.17 Foreign Currency Translation

Foreign currency transactions are translated into the functional currency using the exchange rates prevailing at the transaction date.

However, Bank doesn't deal with such currency.

### 3.18 Financial Guarantee and Loan Commitment

A financial guarantee is a non-cancellable indemnity bond backed by an insurer to guarantee investors that principal and interest payments will be made.

A loan commitment is a loan from a commercial bank or other lending institution that may be drawn down and contractually funded in the future.

Bank doesn't have any financial guarantee and loan Commitment as on now.



### 3.19 Share capital and reserves

Financial instruments issued are classified as equity when there is no contractual obligation to transfer cash, other financial assets or issue available number of own equity instruments. Incremental costs directly attributable to the issue of new shares are shown in equity as deduction net of taxes from the proceeds.

Dividends on ordinary shares and preference shares classified as equity are recognised in equity in the period in which they are declared.

Incremental costs directly attributable to the issue of an equity instrument are deducted from the initial measurement of the equity instruments considering the tax benefits achieved thereon.

The reserves include retained earnings and other statutory reserves such as general reserve, bond redemption reserve, foreign exchange equalization reserve, regulatory reserve, investment adjustment reserve, staff training and development fund, CSR reserve etc.

### 3.20 Earnings per Share including diluted

The Bank measures basic earning per share and diluted earning per share for its shareholsers.

Basic EPS is calculated by dividing the profit or loss attributable to ordinary shareholders of the Bank by the weighted average number of ordinary shares outstanding during the period. on the basis of the earning attributable to the equity shareholders for the period.

Diluted EPS is determined by adjusting the profit or loss attributable to ordinary shareholders and the weighted average number of ordinary shares outstanding for the effects of all dilutive potential ordinary shares. The number of shares is taken as the weighted average number of shares for the relevant period as required by NAS 33 Earnings per Share.

### 3.21 Segment Reporting

The Bank's segmental reporting is in accordance with NFRS 8 Operating Segments. Operating segments are reported in a manner consistent with the internal reporting provided to the bank's management, which is responsible for allocating resources and assessing performance of the operating segments. All transactions between business segments are conducted on an arm's length basis, with intra-segment revenue and costs being eliminated in Head Office. Income and expenses directly associated with each segment are included in determining business segment performance.

Since the bank has been operating in One district only so the segment is regarded as non-significant and hence not reported.

No revenue from transactions with a single external customer or counterparty amounted to 10% or more of the bank's total revenue in any of the periods reported.



### 5. Disclosures & Additional Information

### 5.1 Risk management

Risk management is the process of identifying, assessing and controlling threats to an organization's capital and earnings. These risks stem from a variety of sources including financial uncertainties, legal liabilities, technology issues, strategic management errors, accidents and natural disasters. Although the bank does not have any specific risk management department the risks has been assessed & managed by Senior level staffs on the periodic supervision by Board of Directors.

## I. Risk Management Committee

Board of Directors is the apex and supreme authority of the Bank and is responsible to frame and implement robust policies and framework for effective compliance of regulation and direction issued by the regulatory authority. BOD ensures the strategies, policies and procedure is in accordance with the risk appetite/tolerance limit for effective management of risk within the Bank. The board understands the nature of risk of the bank, and periodically reviews reports on risk management, including policies and standards, stress testing, liquidity and capital adequacy.

#### II. Risk Governance

Bank has prepared and implemented policies and procedures to mitigate the risk at enterprises level arising to the bank and has inculcated risk culture among the employees by establishing ownership mentality, capacity building programs, well defined job responsibilities and inhabiting good ethical culture.

Through its internal policies, the Bank seeks to efficiently manage credit, market and liquidity risks which arise directly through the Bank's commercial activities as well as operational, regulatory and reputational risks which arise as a normal consequence of any business undertaking.

#### III. Internal Control

The Board is responsible for ensuring the Bank has appropriate internal control framework in place that supports the achievement of the strategies and objectives. The various functions of the Bank should be looked upon with a view to establish a proper control mechanism is in place during expansion and growth which enables it to maximize profitable business opportunities, avoid or reduce risks which can cause loss or reputational damage, ensure compliance with applicable laws and regulations and enhance resilience to external events.

The Board has set policies and procedures of risk identification, risk evaluation, risk mitigation and control/monitoring, in line with the NRB directives has effectively implemented the same at the Bank.

The effectiveness of the Company's internal control system is reviewed regularly by the Board & its Committees.

## 5.1.1 Credit risk

Credit risk is the probability of loss of principle and reward associated with it due to failure of counterparty to meet its contractual obligations to pay the Bank in accordance with agreed terms. The Credit Risk Monitoring and Reporting Framework have been prepared in order to mitigate/minimize the credit risk of the Bank through appropriate monitoring and reporting framework established within the Bank.Bank has implemented various System/Policies/ Procedures/ Guidelines for the effective management of Credit Risk.

#### 5.1.2 Market Risk

Market risk is the risk that the fair value or future cash flows of a financial instrument will fluctuate because of changes in market prices. Market risk comprises three types of risk: foreign exchange rates (currency risk), market interest rates (interest rate risk) and market prices (price risk).

### I. Currency Risk

Foreign exchange risk is the potential for the Bank to experience volatility in the value of its assets, liabilities and solvency and to suffer actual financial losses as a result of changes in value between the currencies of its assets and liabilities and its reporting currency.

Bank doesn't have any dealing with foreign currency nor related transaction as on balance sheet date.

#### II. Interest Rate Risk

Interest rate risk is the risk that the fair value or future cash flows of a financial instrumenwill fluctuate because of changes in market interest rates.



### III. Equity Price Risk

Equity price risk is the risk that the fair value or future cash flows of a financial instrument will fluctuate because of changes in equity prices (other than those arising from interest rate risk or currency risk), whether those changes are caused by factors specific to the individual financial instrument or its issuer, or by factors affecting all similar financial instruments traded in the market.

The Company's equity price risk exposure relates to financial investment held at FVTOCI, whose values fluctuate as a result of changes in market prices.

### 5.1.3 Liquidity risk

Bank recognize Market Risk as the possibility for loss of earnings or economic value to the Bank caused due to adverse changes in the market level of interest rates or prices of securities (equity), foreign exchange rates and commodity price fluctuation, as well as the volatilities, of those prices. While Liquidity risk is chances of failure of a bank to meet obligations as they become due. Effective liquidity risk management helps ensure the Bank's ability to meet its obligations as they fall due without adversely affecting the Bank's financial condition and reduces the probability of developing of an adverse situation.

Liquidity risk is defined as the risk that the Bank will encounter difficulty in meeting obligations associated withfinancial liabilities that are settled by delivering cash or another financial asset. Liquidity risk arises because ofthe possibility that the Bank might be unable to meet its payment obligations when they fall due as a result ofmismatches in the timing of the cash flows under both normal and stress circumstances. Such scenarios couldoccur when funding needed for illiquid asset positions is not available to the Bank on acceptable terms. To limit this risk, management has arranged for diversified funding sources in addition to its core deposit base andadopted a policy of managing assets with liquidity in mind and monitoring future cash flows and liquidity on adaily basis. The Bank has developed internal control processes and contingency plans for managing liquidity risk. This incorporates an assessment of expected cash flows and the availability of high grade collateral which could be used to secure additional funding as required.

#### **Operational Risk**

Operational Risk is defined as the risk of potential loss resulting from inadequate or failed internal processes, people and systems or from the impact of external events, including legal risks for the bank. Operational Risk is pervasive across all the functions of the Bank and is influenced by all resources, including human resource, systems and procedural designs, deployed by the Bank to carry out those functions. Operational Risk can be caused by both internal and external sources such as fraud, business interruptions, system failures, damage to physical infrastructure, failure in execution and service delivery, inherent risks in products, customers, inadequacy in procedures or flawed process designs, and business practices. The risk can occur in any business function or the business supporting functions.

The Bank is committed to be governed with a strong culture of risk management and ethical business practices and therefore to adverse it from potentially damaging operational risk events and is in a sound position to deal effectively with those events that do occur. The actions of the board and senior management, and policies, processes and systems provide the foundation for a sound risk management culture Bank seek to minimize our exposure to operational risk by use of key control standards, key control self-assessments and key risk indicators as toolkits to identify, assess, monitor and control operational risk events through timely acknowledgement of emerging threats and underlying vulnerabilities. The Bank shall also ensure highest level of governance standards and adherence to Code of Conduct and robust compliance to all regulatory as well as the Bank's internal policy, procedures and guidelines.

Effective policies, procedural guidelines and standard operating procedure are crucial tools for sound risk management. Therefore, adequacy and effectiveness of the policies and procedures and their effective implementation is closely monitored by the department to ensure that they have continuing relevance in line with regulatory requirement and adjusts to dynamic risk environment of the industry.

### **5.2 Capital Management**

#### 5.2.1 Qualitative Disclosures

The Bank has implemented the "Internal Capital Adequacy Assessment Process" (ICAAP). The ICAAP is a system of sound, effective, and complete strategies and processes that allows the Bank to assess and maintain ongoing basis, the amounts, types and distribution of internal capital that the Bank considers adequate to cover the nature and level of risk to which the Bank is or might be exposed to.



Internal Capital Adequacy Assessment Process (ICAAP) shall also include requirement to have robust governance arrangements, efficient process of managing all material risks and an effective regime for assessing and maintaining adequate and economic capital at the Bank where economic capital (economically needed capital) refers to the amount of capital required for the Bank's business operations and for financing the associated risks.

ICAAP shall provide policy and procedural guidelines for the calculation of internal capital adequacy by prescribing appropriate methodologies, techniques and procedures to assess the capital adequacy requirements in relation to the Bank's risk profile and effectiveness of its risk management, control environment and strategic planning.

The Board shall be primarily responsible for ensuring the current and future capital needs of the bank in relation to strategic objectives. The management shall review and understand the nature and level of various risks that the bank is confronting in the course of different business activities and how this risk relates to capital levels and accordingly implement sound risk management framework specifying control measures to tackle each risk factor.

### 5.2.2 Quantitative Disclosures

### I. Capital Structure and Capital Adequacy

1.1 RISK WEIG	GHTED EXPOSURES	Current Period	Previous Year
a	Risk Weighted Exposure for Credit Risk	878,540,854	684,848,775
b	Risk Weighted Exposure for Operational Risk	161,538,806	77,956,876
С	Risk Weighted Exposure for Market Risk	+	
Total Risk We	ighted Exposures (Before adjustments of Pillar II)	1,040,079,660	762,805,652
Adjustments	under Pillar II		
SRP 6.4a (5)	Select answer of SRP 6.4a (5) in SRP sheet	1-	
SRP 6.4a (6)	Add% of the total deposit due to insufficient Liquid Assets	-	
SRP 6.4a (7)	Answer the question SRP 6.4a (7) in SRP sheet	-	
SRP 6.4a (9)	Answer the question SRP 6.4a (9) in SRP sheet	-	
SRP 6.4a (10)	Answer the question SRP 6.4a (9) in SRP sheet	+	
Total Risk We	ighted Exposures (After Bank's adjustments of Pillar II)	1,040,079,660	762,805,652

1.2 CAPITA	L	Current Period	Previous Year
(A) Core Cap	oital (Tier 1)	299,380,974	209,846,847
a	Paid up Equity Share Capital	272,270,604	180,155,734
b	Irredeemable Non-cumulative preference shares	-	
С	Share Premium	6,668,252	2,990,905
d	Proposed Bonus Equity Shares	-	
е	Statutory General Reserves	15,567,366	14,539,763
f	Retained Earnings	4,874,751	14,621,720
g	Un-audited current year cumulative profit/(loss)	-	-
h	Capital Redemption Reserve	-	
i	Capital Adjustment Reserve	-	
j	Dividend Equalization Reserves	-	
k	Other Free Reserve	-	285,783
I	Less: Goodwill	-	



Total Capita	l Fund (Tier I and Tier II)	345,436,454	217,091,689
h	Other Reserves		
g	Asset Revaluation Reserve		
f	Investment Adjustment Reserve	_	-
е	Exchange Equalization Reserve	-	-
d	General loan loss provision	46,055,481	7,244,841
С	Hybrid Capital Instruments		
b	Subordinated Term Debt		
a	Cumulative and/or Redeemable Preference Share		
(B) Supplen	nentary Capital (Tier 2) Eligible 13,001,000 Only	46,055,481	7,244,841
SRP 6.4a(2)	Answer the question SRP 6.4a (2) in SRP sheet	-	-
SRP 6.4a(1)	Answer the question SRP 6.4a (1) in SRP sheet	-	-
Adjustments	under Pillar II		
u	Less: Other Deductions		
t	Less: Purchase of land & building in excess of limit and unutilized	-	
S	Less: Reciprocal crossholdings	-	
r	Less: Investments arising out of underwriting commitments	-	
q	Less: Investment in equity of institutions in excess of limits	-	
р	Less: Investment in equity of institutions with financial interests	-	
0	Less: Investment in equity in licensed Financial Institutions	-	
n	Less: Fictitious Assets	-	(626,438)
m	Less: Deferred Tax Assets	-	(2,120,620)

1.3 CAPITAL ADEQUACY RATIOS	Current Period	Previous Year
Tier 1 Capital to Total Risk Weighted Exposures (After Bank's adjustments of Pillar II)	28.78%	38.70%
Tier 1 and Tier 2 Capital to Total Risk Weighted Exposures(After Bank's adjustments of Pillar II)	30.03%	39.51%

# II. Capital Adequacy Ratio

Capital Adequacy ratio of the bank as at 31 Ashad stood at 30.03%.



i. Risk Weighted Exposure for Credit Risk

A. Balance Sheet Exposures	<b>Book Value</b>	Specific Provision	Eligible CRM	Net Value	Risk Weight	Risk Weighted Exposures
	æ	q	U	d=a-b-c	a	f=d*e
Cash Balance	28,508,512.52			28,508,512.52	%0	ı
Balance With Nepal Rastra Bank	54,432,583.45			54,432,583.45	%0	ı
Gold	ı			ı	%0	ı
Investment in Nepalese Government Securities	ı			ı	%0	ı
All Claims on Government of Nepal	ı			I	%0	ı
Investment in Nepal Rastra Bank securities	1			ı	%0	1
All claims on Nepal Rastra Bank	ı			I	%0	ı
Claims on Foreign Government and Central Bank (ECA 0-1)	ı			ı	%0	1
Claims on Foreign Government and Central Bank (ECA -2)	ı			ı	70%	ı
Claims on Foreign Government and Central Bank (ECA -3)	ı			ı	%05	1
Claims on Foreign Government and Central Bank (ECA-4-6)	ı			ı	100%	ı
Claims on Foreign Government and Central Bank (ECA -7)	1			ı	150%	1
Claims On BIS, IMF, ECB, EC and MDB's recognized by the framework	ı			1	%0	1
Claims on Other Multilateral Development Banks	1			ı	100%	1
Claims on Domestic Public Sector Entities	ı			ı	100%	ı
Claims on Public Sector Entity (ECA 0-1)	ı			ı	70%	ı
Claims on Public Sector Entity (ECA 2)	ı			ı	20%	ı
Claims on Public Sector Entity (ECA 3-6)	1			1	100%	1
Claims on Public Sector Entity (ECA 7)	1			1	150%	1
Claims on domestic banks that meet capital adequacy requirements	471,134,135.16			471,134,135.16	70%	94,226,827.03
Claims on domestic banks that do not meet capital adequacy requirements	ı			ı	100%	
Claims on foreign bank (ECA Rating 0-1)	ı			ı	70%	1
Claims on foreign bank (ECA Rating 2)	ı			ı	%05	1
Claims on foreign bank (ECA Rating 3-6)	1			ı	100%	1
Claims on foreign bank (ECA Rating 7)	ı			ı	150%	ı
Claims on foreign bank incorporated in SAARC region operating with a buffer of 1% above their respective regulatory capital requirement	1			1	70%	
Claims on Domestic Corporates	ı			ı	100%	•



Claims on Foreign Corporates (ECA 0-1)	1			20%	1
Claims on Foreign Corporates (ECA 2)	1		1	20%	ı
Claims on Foreign Corporates (ECA 3-6)	ı		1	100%	1
Claims on Foreign Corporates (ECA 7)	ı		1	150%	ı
Regulatory Retail Portfolio (Not Overdue)	898,418,946.13		898,418,946.13	75%	673,814,209.60
Claims fulfilling all criterion of regularity retail except granularity				100%	1
Claims secured by residential properties	ı		1	%09	ı
Claims not fully secured by residential properties	ı			150%	ı
Claims secured by residential properties (Overdue)			1	100%	ı
Claims secured by Commercial real estate	1		•	100%	1
Past due claims (except for claims secured by residential properties)	73,666,544.91		73,666,544.91	150%	110,499,817.37
High Risk claims	1		•	150%	1
Lending Against Securities (Bonds & Shares)	1		•	100%	1
Investments in equity and other capital instruments of institutions listed in stock exchange	1		•	100%	,
Investments in equity and other capital instruments of institutions not listed in the stock exchange			ı	150%	1
Staff loan secured by residential property	1		1	%05	1
Interest Receivable/claim on government securities	1		•	%0	ı
Cash in transit and other cash items in the process of collection	ı		•	70%	ı
Other Assets (as per attachment)	(9,483,022.07)	10,613,468.65	•	100%	1
TOTAL (A)	1,516,677,700.10	10,613,468.65	- 1,526,160,722.17		878,540,853.99



Itilies		A STATE OF THE STA	Specific			Risk	<b>Risk Weighted</b>
nths do	B. Off Balance Sheet Exposures	Book Value	Provision	Net	. Value	Weight	Exposures
nths do	Revocable Commitments					%0	ı
nths do	Bills Under Collection				1	%0	ı
nths do  nths do  lateral  lateral	Forward Exchange Contract Liabilities			ı	1	10%	ı
nths do	LC Commitments With Original Maturity Upto 6 months domestic counterparty			ı	1	20%	ı
nths do	Foreign counterparty (ECA Rating 0-1)			1	1	70%	1
rths do	Foreign counterparty (ECA Rating 2)			ı	1	%05	ı
nths do	Foreign counterparty (ECA Rating 3-6)			ı	1	100%	ı
nths do	Foreign counterparty (ECA Rating 7)			ı		150%	1
Interal	LC Commitments With Original Maturity Over 6 months do mestic counterparty			ı	ı	20%	1
Interest	Foreign counterparty (ECA Rating 0-1)			1	1	%07	ı
Ilateral	Foreign counterparty (ECA Rating 2)			ı	1	%05	1
Ilateral	Foreign counterparty (ECA Rating 3-6)			ı	1	100%	1
Ilateral	Foreign counterparty (ECA Rating 7)			1	1	150%	ı
	Bid Bond, Performance Bond and Counter guarantee domestic counterparty			ı	1	20%	1
	Foreign counterparty (ECA Rating 0-1)			ı	1	70%	1
	oreign counterparty (ECA Rating 2)			1	1	%05	ı
ateral	Foreign counterparty (ECA Rating 3-6)			1		100%	1
ateral	Foreign counterparty (ECA Rating 7)			ı	1	150%	ı
ateral	Underwriting commitments			1	1	%05	ı
	Lending of Bank's Securities or Posting of Securities as collateral			1	1	100%	1
	Repurchase Agreements, Assets sale with recourse			ı	1	100%	ı
	Advance Payment Guarantee			ı	1	100%	1
	Financial Guarantee			ı	1	100%	1
	Acceptances and Endorsements			ı	1	100%	1
	Unpaid portion of Partly paid shares and Securities			ı	1	100%	ı
Irrevocable Credit commitments (short term)	Irrevocable Credit commitments (short term)			ı	1	70%	1



Irrevocable Credit commitments (long term)			1	ı	20%	ı
Claims on foreign bank incorporated in SAARC region operating with a buffer of 1% above their respective regulatory capital requirement				ı	20%	
Other Contingent Liabilities			1	ı	100%	1
Unpaid Guarantee Claims			1	ı	%002	1
TOTAL (B)		•	í			
Total RWE for credit Risk Before Adjustment (A) +(B)	1,516,677,700.10 10,613,468.65	10,613,468.65	ı	1,526,160,722.17		878,540,853.99
Adjustments under Pillar II						
Answer the question SRP 6.4a (3) in SRP sheet						1
Answer the question SRP 6.4a (4) in SRP sheet						1
Total RWE for Credit Risk after Bank's adjustments under Pillar II	1,516,677,700.10 10,613,468.65	10,613,468.65		1,526,160,722.17		878,540,853.99



# ii. Risk Weighted Exposure for Operational Risk

S.N.	Particulars –		Fiscal Year	
2.14.	- Farticulars -	2074/075	2075/076	2076/077
1	Net Interest Income	66,876,660	96,566,383	116,241,149
2	Commission and Discount Income			
3	Other Operating Income	10,528,190	17,533,770	12,953,808
4	Exchange Fluctuation Income	-	-	-
5	Addition/Deduction in Interest Suspense during the period	(1,019,210)	(4,105,212)	7,502,075
6	Gross income (a)	76,385,640	109,994,941	136,697,031
7	Alfa (b)	15%	15%	15%
8	Fixed Percentage of Gross Income [ $c=(a\times b)$ ]	11,457,846	16,499,241	20,504,555
9	Capital Requirement for operational risk (d) (average of c)	16,153,881		
10	Risk Weight (reciprocal of capital requirement of 10%) in times (e)	10		
11	Equivalent Risk Weight Exposure [f=(d×e)]	161,538,806		

# SRP 6.4a (8) Adjustments under Pillar II (If Gross Income for the last three years is negative)

1	Total Credit and Investment (net of Specific Provision) of releted month	-
2	Capital Requirement for Operational Risk (5% of net credit and investment)	-
3	Risk Weight (reciprocal of capital requirement of 11%) in times	9.09
4	Equivalent Risk Weight Exposure (g)	-
5	Equivalent Risk Weight Exposure [h=f+g]	161,538,806



iii. Risk Weighted Exposure for Market Risk

S.No		Open Position (FCY)	Exchange Rate	Open Position (NPR)	Relevant Open Position
1	INR			-	-
2	USD			-	-
3	GBP			-	-
4	EUR			-	-
5	THB			-	-
6	CHF			-	-
7	AUD			-	-
8	CAD			-	-
9	SGD			-	-
10	JPY			-	-
11	HKD			-	-
12	DKK			-	-
13	SEK			-	-
14	SAR			-	-
15	QAR			-	-
16	AED			-	-
17	MYR			-	-
18	KRW			-	-
19	CNY			-	-
20	KWD			-	-
21	BHD			-	-
22				-	-
23				-	-
(a) T	otal Open Posi	tion			-
(b) I	Fixed Percentag	ge			5%
(c) (	Capital Charge	for Market Risk (=a×b)			-
(d) I	Risk Weight (red	ciprocal of capital requirem	ent of 10%) in times		10
(e) I	quivalent Risk	Weight Exposure (=c×d)			-

# 5.2.3 Compliance with External Requirement

The development banks were required by the Regulatory Bank to attain a stipulated minimum paid up capital of NPR 500,000,000, bank has paid up capital of NPR. 272,270,604 as on reporting date.



#### 5.3 Classification of Financial Asset and Liabilities

#### A. Financial Assets

The Bank classifies the financial assets as subsequently measured at amortized cost or fair value on the basis of the Bank's business model for managing the financial assets and the contractual cash flow characteristics of the financial assets. The two classes of financial assets are as follows;

#### I. Financial assets measured at amortized cost

The Bank classifies a financial asset measured at amortized cost if both of the following conditions are met:

- a) The asset is held within a business model whose objective is to hold assets in order to collect contractual cash flows and
- b) The contractual terms of the financial asset give rise on specified dates to cash flows that are solely payments of principal and interest on the principal amount outstanding.

#### II. Financial asset measured at fair value

Financial assets other than those measured at amortized cost are measured at fair value. Financial assets measured at fair value are further classified into two categories as below:

a) Financial assets at fair value through profit or loss.

Financial assets are classified as fair value through profit or loss (FVTPL) if they are held for trading or are designated at fair value through profit or loss. Upon initial recognition, transaction cost is directly attributable to the acquisition are recognized in profit or loss as incurred. Such assets are subsequently measured at fair value and changes in fair value are recognized in Statement of Profit or Loss.

b) Financial assets at fair value through other comprehensive income

Investment in an equity instrument that is not held for trading and at the initial recognition, the Bank makes an irrevocable election that the subsequent changes in fair value of the instrument is to be recognized in other comprehensive income are classified as financial assets at fair value though other comprehensive income. Such assets are subsequently measured at fair value and changes in fair value are recognized in other comprehensive income.

# **B.** Financial Liabilities

The Bank classifies its financial liabilities, other than financial guarantees and loan commitments, as follows;

### I. Financial Liabilities at Fair Value through Profit or Loss

Financial liabilities are classified as fair value through profit or loss if they are held for trading or are designated at fair value through profit or loss. Upon initial recognition, transaction costs are directly attributable to the acquisition are recognized in Statement of Profit or Loss as incurred. Subsequent changes in fair value is recognized at profit or loss.

### II. Financial Liabilities measured at amortized cost

All financial liabilities other than measured at fair value though profit or loss are classified as subsequently measured at amortized cost using effective interest rate method.



Financial Assets	Amortized Cost	Fair value through other comprehensive income	Fair value through profit or loss	Total
Cash & Cash Equivalent	445,210,064			445,210,064
Due From Nepal Rastra Bank	54,432,583			54,432,583
Placement with Bank and Financial Institutions	-			-
Derivative Financial Instruments	-			-
Other Trading Assets	-			-
Loan & Advances to B/FIs	-			-
Loans and Advance to Customers	918,301,932			918,301,932
Investment Securities	-	-	-	-
Investment in Subsidiaries	-	-	-	-
Investment in Associates	-	-	-	-
Investment Property	-			-
Other Assets	4,443,221			4,443,221
<b>Total Financial Assets</b>	1,422,387,801	-	-	1,422,387,801

Financial Liabilities	Amortized Cost	Fair value throug (FVT		Total
		Held for trading	Designated at FVTPL	
Due to Bank & Financial Institutions	-			-
Due to Nepal Rastra Bank	-			-
Derivative Financial Instruments	-			-
Deposits From Customers	1,100,942,853			1,100,942,853
Borrowing	-			-
Current Tax Liabilities	6,580,500			6,580,500
Other Liabilities	21,514,464			21,514,464
Debt Securities Issued	-			-
Subordinated Liabilities	-			-
Total Financial Liabilities	1,129,037,816	-	-	1,129,037,816

### **5.4 Operating Segment Information**

## 5.4.1 General Information

### **Reporting Segments:**

An operating segment is a component of an entity that engages in business activities from which it may earn revenues and incur expenses (including revenues and expenses relating to transactions with other components of the same entity), whose operating results are regularly reviewed by the entity's chief operating decision maker to make decisions about resources to be allocated to the segment and assess its performance, and for which discrete financial information is available.

Not every part of an entity is necessarily an operating segment or part of an operating segment. For example, a corporate headquarters or some functional departments may not earn revenues or may earn revenues that are only incidental to the activities of the entity and would not be operating segments. For the purposes of this NFRS, an entity's post-employment benefit plans are not operating segments. Since the bank has been operating in one disctrict only it has been assumed that the there is no any significant reportable entity.



#### 5.4.2 Information about major customers

Revenue from single customer doesn't exceed 10 % of revenue.

#### 5.5 Dividends

Dividends payable to the Company's shareholders are charged to equity in the period in which they are declared. Proposed dividends are disclosed.

#### 5.6 Share options and share based payment

Share option is a benefit in the form of an option given by a company to an employee to buy a share in the company at a discount or at a stated fixed price.

A share-based payment is a transaction in which the entity receives goods or services either as consideration for its equity instruments or by incurring liabilities for amounts based on the price of the entity's shares or other equity instruments of the entity.

Bank haven't issued such share options and share based payments during the reporting years.

#### 5.7 Contingent liabilities and commitment

Contingent liabilities are potential future cash out flows, where the likelihood of payment is considered more than remote, but is not considered probable or cannot be measured reliably. Where the Bank undertakes to make a payment on behalf of its customers for guarantees issued for which an obligation to make a payment has not arisen at the reporting date, those are included in these financial statements as contingent liabilities

Where the Bank has confirmed its intention to provide funds to a customer or on behalf of a customer in the form of loans, overdrafts, future guarantees, whether cancellable or not and the Bank has not made payments at the reporting date, those instruments are included in these financial statement as commitments.

Details of contingent liabilities and commitments are given in note 4.28

#### 5.8 Related parties disclosures

A related party transaction is a transfer of resources, services, or obligations between related parties, regardless of whether price is charged. Following are the related party and transactions occurred with them.

Following has been identified as Related Parties for Bank under NAS 24 Related Parties:

- a. Directors
- b. Key Management Personnel of the Bank
- c. Relatives of Directors and Key Managerial Personnel

S.N	Name	Relationship
1	Sugandh Kumar Gupta	Chairman
2	Bal Krishna Sah Kalwar	Director
3	Ashmita Devi Agarwal	Director
4	Ram Naresh Sah	Director
5	Mahesh Prasad Kafle	Director
6	Dayakant Sah	Acting Chief Executive Officer



#### **Transactions During the Year**

Particulars	For the Year Ended Asadh 2078	For the Year Ended Asadh 2077
Directors		
Directors Sitting Fees	204,300	198,378
Interest Paid to directors on deposits	413,600	895,953
Other directors' expenses (if any)	91,447	195,090
Total	709,347	1,289,421
Key Management Personnel		
Remuneration and Benefit Paid	1,057,578	1,057,578
Post-Retirement Benefits	-	165,333
Other Long-term Benefits	-	-
Borrowing during the year	-	-
Interest on Borrowing	-	-
Interest on account balances	9,070	9,070
Other transactions benefits if any	-	-
Total	1,066,648.48	1,231,981.81

#### **Balances as on Reporting Date**

Particulars	As on Ashad 31, 2078	As on Ashad 31, 2077
Directors Deposits	17,744,006	17,744,006
KMP Deposits	133,347	133,347
Borrowings	-	-
Other Receivable payables if any	-	-
Total	17,877,353	17,877,353

#### 5.8.1 Loan and Advances extended to Promoters

No loan has been extended to the promoters as on reporting date.

Key Management Personnel are also provided with following benefits:

- i. Benefits as per the Employee Terms of Service By-laws
- ii. Bonus to staff as per the Bonus Act

#### Salary and other Benefits Paid to Acting Chief Executive Officer (CEO):

S.N	Particulars	Amount
i.	Gross Annual Salary and Allowances & P.F	1,503,455
	Total	1,503,455

#### 5.9 Merger and acquisition

SBBL was in process of acqisition with Garima Bikas Bank Limited during the year. For the acquisition process final approval for the acquisition was received on 2078.05.06 from Nepal Rastra Bank and Extraordinary General Meeting was held on 2078.07.01. Moreover, joint transaction with Sahara Bikas Bank was commenced from 2078-07-28.



#### 5.10 Additional disclosures of non consolidated entities

There are no such entities which are required to be consolidated but not done during the year.

#### 5.11 Events after reporting date

Events after Reporting Period are those that occur between the end of the reporting period and when the financial statements are authorized for issue.

Garima Bikas bank limited has completed the acquisition process with Sahara Bikas Bank Limited on 2078.07.27.

#### **5.12 Other Disclosures**

#### a) Loans & Advances Extended to Promoters

The Bank has not extended any loans to promoters during the year.

#### b) Staff Skill Development Fund

In accordance with the Directive No. 6, the Bank is required to spend at least 3% of the previous year employee expenses for the employee training and skill development. For the compliance of this regulation, the Bank during the current financial year has incurred the following amount for employee training and skill development:

Particulars	Ashad End 2078
Opening Staff Skill Development Fund	-
3% of the previous year employee expenses as per previous year financials	470,393.75
Total amount incurred for employee training and skill development program	9,661.50
Excess/(Deficit) amount incurred for employee training and skill development program	460,732.25
Staff Skill Development Fund carried forward to next year	-

The deficit amount has not been carried forward as the Central Bank has suspended the said provision for current year.

#### c) Corporate Responsibility Fund

Clause 13 of the NRB Directive No.6. requires the Bank to allocate 1% of its net profit to the corporate social responsibility fund and spent the same for the social causes. The details of the movement of the Corporate Social Responsibility Fund is presented below:

Particulars	Ashad End 2078
Opening Corporate Responsibility Fund	99,918
Less: Amount incurred from CSR fund during the year	100,505
Add: Amount Allocated to CSR fund from Current year net Profit	51,380
CSR Fund Available for next financial Year	51,380

#### d) Unpaid Dividend

There is no any unpaid dividend of Sahara Bikas Bank Limited as on balance sheet date.

#### e) Earning Per Share

The earnings per share calculated on the basis of the provision of NAS 33, Earnings per Share is as follows:

Particulars	Ashad End 2078
Profit attrtibutable to ordinary shareholders	5,138,013
Number of Ordinary Shares at the year End (Face Value NPR 100/-)	2,722,706
Basic earnings per equity Share	1.89



#### f) Proposed Dividend

The board of the bank has proposed stock dividend amounting NRs. 11,543,003.37out of the retained earnings & share premium of Sahara Bikas Bank Limited by passing the resolution in the 270th Board Meeting, held on 22nd of Poush 2078. The payment is subject to the approval from Nepal Rastra Bank and shareholders of the bank at Annual General Meeting.

Furthermore, according to the acquisition agreement between Garima Bikas Bank & Sahara Bikas Bank Limited the same rate of dividend has been proposed which equals to 16% of the paid of share capital accumulating the retained earnings & share premium of the Garima Bikas Bank Limited & The Then Sahara Bikas Bank Limited to the shareholders of Garima Bikas Bank Limited & The Then Sahara Bikas Bank Limited. The joint transaction was started from 28th of Kartik 2078 after the successful acquisition of Sahara Bikas Bank Limited.

#### g) Non Banking Assets

The bank does not have any non-banking assets till the date.

#### h) Interest Capitalization

Interest accrued has not been capitalized during this year.

#### i) Loan Write Off

There has been no any loans written of during this year.

#### j) Forbearance/Relaxation

The impact of COVID-19 on people, communities and businesses across the world have been far-reaching and the Bank is no exception. Swift measures adopted by the Government and the Central Bank to revive the economy through comprehensive and co-ordinated support measures have accelerated business recovery. Further, the Bank has been proactively assessing the impact of COVID-19 on its asset quality, profitability and capital adequacy and has taken the required measures as the circumstance demands. However, the future direct and indirect impact of COVID-19 on the Bank businesses, results of operations, financial position and cash flows remains uncertain. The bank has abided by the directives issued by central bank and has continued to provide enhancement of working capital and term loan as below during the fiscal year;

Particulars	As of Ashad End 2078		
Particulars	No of Costumers	Amount	
Accrued Interest Received after Ashad end 2078 till 15 Bhadra 2078	Not Opted	-	
Additional 0.3% Loan Loss Provision created on Pass Loan Portfolio	843	2,196,354	
Extension of moratorium period of loan provided to Industry or Project under construction	Not Opted	-	
Restructured/Rescheduled Loan with 5% Loan Loss Provision	Not Opted	-	
Enhancement of Working Capital Loan by 20% to COVID affected borrowers	Not Opted	-	
Enhancement of Term Loan by 10% to COVID affected borrowers	Not Opted	-	
Expiry Date of additional 20% Working Capital Loan (COVID Loan) extended for upto 1 year with 5% provisioning	NA	-	
Expiry Date of Additional 10% Term Loan (COVID Loan) extended for upto 1 year with 5% provisioning	NA	-	
Time Extension provided for repayment of Principal and interest for upto two years as per clause 41 of NRB Directives	NA	-	



The Refinance & Business continuity loan detail is as follows:

Doublesdaye	As of Ashad End 2078		
Particulars	No of Costumers	Amount	
Refinance Loan	Not Opted	-	
Business Continuity Loan	Not Opted	-	

The Refinance & Business continuity loan detail is as follows:

Particulars	As of Ashad End 2078		
Particulars	No of Costumers	Amount	
Subsidized Loan	17	109,550,000	

#### k) Disclosure on Accrued Interest Received after Ashad end 2078 till 15 Bhadra 15 2078

The bank has accrued interest of NRs 10,987,500.62 as on Ashad end 2078. The central bank has provided relaxation of not creating the regulatory reserve up to the amount of accrued interest received after Ashad end 2078 till Bhadra 15,2078. The bank has not opted the relaxation of the provision provided vide NRB circular and has created the regulatory reserve of the accrued interest as on Ashad end 2078. Till Bhadra 15 2078 the accrued interest received after Ashad end 2078 was NRs. 978,739.54

#### I) Non-Performing Assets

The bank's non-performing assets ratio stood at 10.00% as on balance sheet date. The total non-performing assets as per NRB directives is as below:

Particulars	Loan Amount	%	Category
Bad	21,651,082	2.27%	Non-Performing Assets
Doubtful	33,007,167	3.46%	Non-Performing Assets
Sub-Standard	40,694,804	4.27%	Non-Performing Assets
Watchlist	126,379,062	13.25%	Performing Assets
Good	732,118,152	76.75%	Performing Assets
Total	953,850,266	100.00%	

#### m) Components of Regulatory Reserve

Regulatory Reserve is the statutory reserve made as per Directive No 4 of the Nepal Rastra Bank. The regulatory reserve comprises of the interest income recognized against interest receivables, difference in loan loss provision as per NRB directive & impairment on loan and advances as per NFRS, amount equal to deferred tax assets, actuarial loss recognized in other comprehensive income, difference in provision on investment securities as per Directive No 8 and as per NFRS amount on the non-banking assets recognized and other adjustment occurred as a result of NFRS conversion.

Fiscal Year	Interest Receivable	Short Loan loss provision on NBA	Deferred tax Asset	Acturial Loss Recognized	Fair Value loss recognised in OCI	Total
Opening Balance As on 1st Shrawan 2075			78,416.00			78,416.00
Changes in FY 2075/76	91,774.68		1,305,623.77			1,397,398.46
Balance as on 31st Ashad 2076	91,774.68	-	1,384,039.77	-	-	1,475,814.46
Changes in FY 2076/77	2,716,268.57		736,580.08			3,452,848.65
Balance as on 31st Ashad 2077	2,808,043.25	-	2,120,619.86	-	-	4,928,663.11
Changes in FY 2077/78	3,878,442.00		6,873,873.71	1,192,517.20		11,944,832.91
Balance as on 31st Ashad 2078	6,686,485.25	-	8,994,493.57	1,192,517.20	-	16,873,496.02





#### नेपाल राष्ट बैंक विकास बैंक सुपरिवेक्षण विभाग

पत्रसंख्याः वि.वै.स.वि. / गैरस्थलगतः / गरिमा / ०७८ / ७९

चन मध्य गरिमा विकास वैक लिमिटेड, लाजिम्पाट, काठमाडौँ ।



केन्द्रीय कावांलय बालबाटार, काठमाडौँ कोन मं: ०१-४४५६०४

Site: www.nrb.org.np Email: n/bdbed@nrb.org.np पोध्य सबस्य ७३

मिति: २०७६/१०/०७

#### विषय: लाभांश घोषणा/वितरण तथा वार्षिक वित्तीय विवरण प्रकाशन सम्बन्धमा।

महाशय.

त्यस संस्थाले प्रस्ताव गरे अनुसार गरिमा विकास बैंक लिमिटेड र साविकको सहरा विकास बैंक लिमिटेडको आ.व २०७७/७८ को नियमनकारी समायोजन पश्चिको सञ्चित मुनाफा तथा शेयर प्रिमियमवाट साविकको सहारा विकास बैक लिमिटेडलाई प्राप्ति गरेपश्चात एकिकत संस्थाको कायम भएको चुक्ता पुँजी ह ३९४ द्व५ द३,90x oc ।अक्षरेपि तीन अर्थ चौरानब्धे करोड एकासी लाख त्रीयासी हजार एक सय पाँच पैसा आठ मात्र) को १६,०० प्रतिशतले हुन आउने रकम रू.६३,१७,०९,२९६/८१ (अक्षरेपि त्रीसट्टी करोड सब साख नी हजार दुई सय छुयानच्ये पैसा एकासी मात्र। बराबरको बोनस शेयर सम्बन्धित कानुनी व्यवस्थाको समेत पालना हुने गरी वार्षिक साधारण सभावाट स्वीकृत भएको अबस्थामा मात्र वितरण गर्न स्वीकृति प्रदान गरिएको व्यहोरा निर्णयानसार अनुरोध गर्दछ ।

साथै, संस्थाने पेश गरेको गरिमा विकास बैंक निमिटेड र साविकको सहारा विकास बैंक निमिटेडको अधिक वर्ष २०७५ ७६ को लेखापरीक्षण भएको वित्तीय अवस्थाको विवरण, नाफा वा नोक्सानको विवरण, विस्तृत आयको विवरण (Statement of Comprehensive Income), नगद प्रवाह विवरण, इंक्विटीमा भएको परिवर्तनको विवरण, सोसँग सम्बन्धित अनस्चीहरु, लेखापरीक्षकको प्रतिबेदन, लड़फर्स अडिट रिपोर्ट समेतको आधारमा गैर रथलगत स्परिवेक्षण गर्दा देखिएका कैफियतहरुका सम्बन्धमा देहाय बमोजिमका निर्देशनहरु शेयरधनीहरुको जानकारीका लागि गरिमा विकास बैंक लिमिटेडको वार्षिक प्रतिवेदनको छुट्टै पानामा प्रकाशित गर्ने गरी दुवै संस्थाको आ.व. २०७७ ७८ को लेखापरीक्षण भएको बार्षिक वित्तीय विवरण छुट्टाछुट्टै प्रकाशन गर्न सहमति प्रदान गरिएको ब्यहोरा समेत अनरोध गर्दछ ।

- वैक तथा वित्तीय संस्था सम्बन्धी ऐन, २०७३ बमोजिम स्वतन्त्र सचालक नियक्त गरी जानकारी दिनहुन ।
- (२) संस्थाले शेयर तथा डियेज्यरमा लगानी गर्ने प्रयोजनका लागि विभिन्न Portfolio Management Service (PMS) सम्बन्धी सेवा प्रदायकहरूसँग सम्कौता गरी सम्कौता अनुसारको कुल रकम समानी हुनुपूर्व नै अग्रिम रूपमा भक्तानी गर्ने गरेको देखिएकोले शेयर तथा डिवेन्चर खरिदको सागि PMS सेसा प्रदायकलाई अग्रिम भक्तानी नगर्नहरू र लगानी नभएको रकम यथाशीघ्र असलउपर गरी जानकारी गराउन हुन ।
- यस बैकबाट जारी एकीकत निर्देशन न १९/०७८ बमोजिम सम्पत्ति राद्वीकरण तथा आतंकवादी कार्यमा वित्तीय लगानी निवारण सम्बन्धी व्यवस्थाको पूर्णरूपमा पालना गर्नहन ।
- कर्जा प्रवाह र व्यवस्थापन, कर्जा सदपयोगिताको सनिश्चितता, ग्राहक पहिचान (KYC), संस्थागत सशासन, अनुपालना लगायतका विषयमा आन्तरिक लेखापरीक्षक, बाह्य लेखापरीक्षक तथा यस बैकबाट औल्याएका कैफियतहरु पुन: नदोहोरिने व्यवस्था गर्नहुन ।

(बदी नेपाल उप-निर्देशक

#### बोघार्थ:

भी नेपाल राष्ट्र वैंक, वैंक तथा वितीय संस्था नियमन विभाग । श्री नेपाल राष्ट्र चैक, विकास वैक सुपरिवेक्षण विभाग, कार्यान्वयन इकाई।



लाभांश घोषणा/वितरण तथा वार्षिक वित्तीय विवरण प्रकाशन सम्बन्धमा नेपाल राष्ट्र बैंक, विकास बैंक सुपरिवेक्षण विभागको मिति २०७८/१०/०७ को पत्र संख्या वि.बैं.सु.वि/गैरस्थलगत/गरिमा/०७८/७९ को पत्र मार्फत प्राप्त निर्देशनको प्रत्युत्तर :

निर्देशन नं. (१) सम्बन्धमा : निर्देशन बमोजिम स्वतन्त्र सञ्चालक नियुक्त गर्ने सम्बन्धमा आवश्यक गृहकार्य भै रहेको व्यहोरा अनुरोध छ । साथै नियुक्त हुना साथ तहाँ जानकारी गराईने व्यहोरा अनुरोध गर्दछौँ ।

निर्देशन नं. (२) सम्बन्धमा : निर्देशन प्राप्त भयो । लगानी नभएको रकम निर्देशन अनुरुप असुल भइसकेको व्यहोरा जानकारीका लागि अनुरोध गर्दछौँ ।

निर्देशन नं. (३) सम्बन्धमा : निर्देशन अनुसार गरिने व्यहोरा अनुरोध गर्दछौँ।

निर्देशन नं. (४) सम्बन्धमा : निर्देशन अनुसार गरिने व्यहोरा अनुरोध गर्दछौँ।



#### पन्ध्रौं बार्षिक साधारणसभामा संशोधनको लागि प्रस्तुत गरिमा विकास बैंक लिमिटेडको प्रबन्धपत्रको तीन महले विवरण

दफा नम्बर	साविकको व्यवस्था	संशोधित व्यवस्था	संशोधन गर्नु पर्नाको कारण
४ (ख)	विकास बैंकको जारी पुँजी रु. ३,९४,८१,८३,१०४।०८ (तीन अर्ब चौरानब्बे करोड एकासी लाख त्रीयासी हजार एक सय पांच र पैसा आठ मात्र) हुनेछ। जसलाई प्रति शेयर रु. १००/- का दरले ३,९४,८१,८३१।०५ (तिन करोड चौरानब्बे लाख एकासी हजार आठ सय एकतीस दशमलब पांच) थान साधारण शेयरमा विभाजन गरिएको छ।	(अक्षरेपी चार अर्ब उनान्साठी करोड आठ लाख त्रीहत्तर हजार पाच सय एक र पैसा उनानब्बे मात्र) हुनेछ । जसलाई प्रति शेयर रु. १००/- का दरले ४,५९,०८,७३५।०१ (चार करोड उनान्साठी लाख	गरे पश्चात तथा विकास बैंकको चुक्ता पुँजीको ५१ प्रतिशत स्वामित्व संस्थापक समूहका शेयरधनीबाट कायम गर्नका
५ (ग)	विकास बैंकको चुक्ता पुँजी रु.३,९४,८१,८३,१०५।०८ (तिन अर्ब चौरानब्बे करोड एकासी लाख त्रीयासी हजार एक सय पांच र पैसा आठ मात्र) हुनेछ।	विकास बैंकको चुक्ता पुँजी रु.४,४९,०८,७३,४०१।८९ (अक्षरेपी चार अर्ब उनान्साठी करोड आठ लाख त्रीहत्तर हजार पाच सय एक र पैसा उनानब्बे मात्र) हुनेछ।	गर्नुपर्ने समेतका कारण विकास बैंकको जारी तथा चुक्ता पुँजीमा बृद्धि हुने भएकोले।



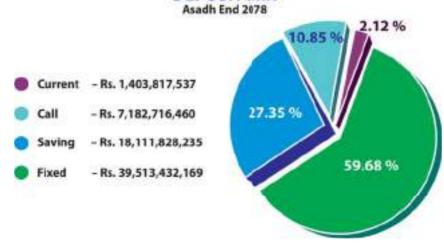
#### **FINANCIAL HIGHLIGHTS**

#### CAPITAL





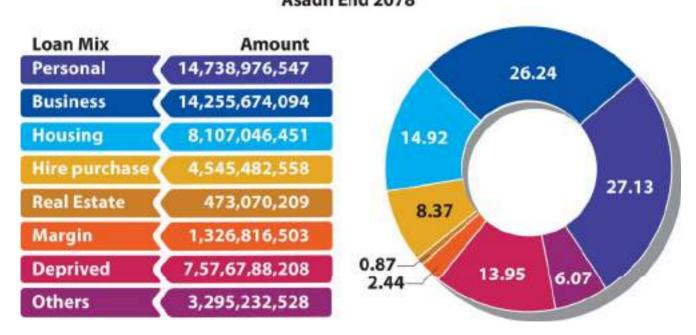
#### DEPOSIT MIX







#### LOAN MIX Asadh End 2078






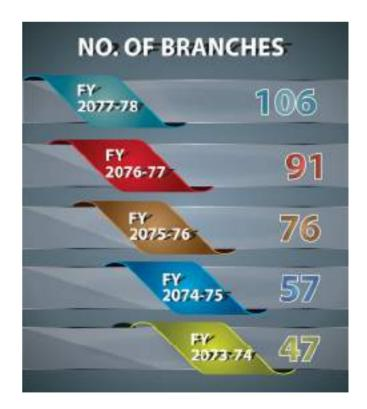












## संस्थागत सामाजिक उत्तरदायित्व कार्यक्रम







१५ औं वार्षिकोत्सवको अवसरमा २१ वटा शाखा कार्यालयबाट बृहत रक्तदान कार्यक्रम अन्तर्गत

# MANUEL STATES

युनिट रगत संकलन



#### संस्थापक शेयरधनीहरुको नाम, ठेगाना

ऋ.सं.	शेयरधनीको नाम	ठेगाना
٩	श्री जलेश्वर पाण्डे	विर्घा अर्चले- ६, स्याङजा
२	श्री कविता श्रेष्ठ	वालिङ-३, स्याङजा
3	श्री प्रेम नारायण अर्याल	खिलुंदेउराली-९, स्याङजा
8	श्री अमृत भट्टराई	जगत्रदेवी-९, स्याङजा
X	श्री पिताम्बर श्रेष्ठ	भिरकोट-४, स्याङजा
Ę	श्री माधव प्रसाद उपाध्याय	वालिङ-१, स्याङजा
૭	श्री दिपक राज काफ्ले	धनूवाँसे-६, स्याङजा
5	श्री खगेन्द्र प्रसाद अर्याल	वालिङ-३, स्याङजा
9	श्री दुर्गा प्रसाद उपाध्याय	केवरे-८, स्याङजा
90	श्री दिलिप प्रताप खाँड	वालिङ-३, स्याङजा
99	श्री बासुदेब पौडेल	वाङ्गसिंङ्ग-३, स्याङजा
97	श्री सागर बगाले	वालिङ-३, स्याङजा
93	श्री विनोद प्रसाद रेग्मी	खिलुङ देउराली-४, स्याङजा
१४	श्री जितमान श्रेष्ठ	दार्सिङ्ग दहथुम-१, स्याङजा
9ሂ	श्री खेमराज अर्याल	पुतलीबजार-१३, स्याङजा
१६	श्री लक्ष्मण ज्ञवाली	आनन्दवन-३, रुपन्देही
१७	श्री दिपक लम्साल	आनन्दवन-४, रुपन्देही
٩८	श्री ज्ञान प्रसाद रेग्मी	खिलुङदेउराली-३, स्याङजा
98	श्री ज्ञान प्रसाद अर्याल	पुतलीबजार-१०, स्याङजा
२०	डा.भलकराम अर्याल	पुतलीबजार-१०, स्याङजा
२१	श्री हरिचन्द्र रेग्मी	पौवैगौंडे-२, स्याङजा
22	श्री गंगा बहादुर जी.सी	वाडगंगा-१, कपिलवस्तु
२३	श्री थान प्रसाद भट्टराई	बुटवल-१०, रुपन्देही
२४	श्री शिव प्रसाद अर्याल	अर्जुन चौपारी-४, स्याङजा
२४	श्री गिरीधारी पौडेल	पुतलीबजार-१३, स्याङजा
२६	श्री गणेश प्रसाद शर्मा अर्जेल	वालिङ-३, स्याङजा
२७	श्रीमती खगिन्द्र कुमारी सेन	वालिङ-२, स्याङजा
२८	श्री यादब कुमार श्रेष्ठ	वालिङ-५, स्याङजा
29	श्री बसन्त कुमार मल्ल	वालिङ-३, स्याङजा
३०	श्री जमुना काफ्ले	वालिङ-८, स्याङजा
39	श्री कृष्ण प्रसाद श्रेष्ठ	वालिङ-३, स्याङजा
३२	श्री सुदन श्रेष्ठ	वालिङ-१, स्याङजा
३३	श्री विनोद कुमार श्रेष्ठ	वालिङ-३, स्याङजा
38	श्री सिता राम अधिकारी	वालिङ-३, स्याङजा
३५	श्री पूर्ण बहादुर थापा	वालिङ-९, स्याङजा
३६	श्री श्याम प्रसाद बस्याल	जगत्रदेवी-८, स्याङजा
३७	श्री सूर्य प्रसाद चापागाई	पकवादी-१, स्याङजा
३८	श्री पुर्ण प्रसाद अधिकारी	पेलाकोट-१, स्याङजा
३९	श्री नारायण खनाल	जगत्रदेवी-८, स्याङजा
४०	श्री प्रेमराज श्रेष्ठ	जगत्रदेवी-८, स्याङजा
४१	श्री प्रेम बहादुर गूरुङ	केवरे-८, स्याङजा
४२	श्री भन प्रसाद भट्टराई	शंकरनगर-३, रुपन्देही
४३	श्री कमला पंगेनी	वालिङ-३, स्याङजा

ऋ.सं.	शेयरधनीको नाम	ठेगाना
88	श्री गोविन्द कर्मार्चाय	दासिङदहथुम-२, स्याङजा
४४	श्री कर्ण बहादुर श्रेष्ठ	वालिङ-३, स्याङजा
४६	श्री विष्णु प्रसाद काफ्ले	धनुवासे-८, स्याङजा
४७	श्री सन्त बहादुर पराजुली	भोर्लेटार-१, लम्जुङ
४८	श्री प्रेम बहादुर जि.सी.	सराङकोट-४, कास्की
४९	श्री पवनकुमार प्रजापति	भक्तपुर-१४, भक्तपुर
५०	श्री चन्द्रकान्त बराल	पुम्दीभुम्दी-३, कास्की
५१	श्री बसुन्धरा तिमसेना	भदौरे तमागी-५, कास्की
५२	श्री रमाकान्त बराल	पोखरा-७, कास्की
५३	श्री भगवती देवी पाठक	पकवादी-४, स्याङजा
78	श्री दुर्गा बहादुर गुरुङ	पुम्दीभुम्दी-६, कास्की
ሂሂ	श्री छविलाल कुवंर	पिडिखोला-३,स्याङजा
५६	श्री दुर्गा प्रसाद पाण्डे	विर्घा-६,स्याङजा
५७	श्री रघुपति लम्साल	चिन्नेवास-७,स्याङजा
५८	श्री लेखनाथ भट्टराई	जगत्रदेवी-९, स्याङजा
४९	श्री नारायण प्रसाद श्रेष्ठ	दार्सिङ दहथुम-९, स्याङजा
६०	श्री विरेन्द्र बहादुर राना	पेखु बाघखोर-८, स्याङजा
६१	श्री नारायणी पहारी	पोखरा-६, कास्की
६२	श्री बिनोद पाण्डेय	पिडीखोला-३, स्याङजा
६३	श्री बुद्धिमान गुरुङ्ग	नयांपुल-९, कास्की
६४	श्री हुमकान्त कोइराला	वालिङ-४, स्याङजा
६५	श्री कविराज आचार्य	पोखरा-६, कास्की
६६	श्री खडानन्द शर्मा	पोखरा-१५, कास्की
६७	श्री कृष्ण वहादर थापा	सेतिदोभान-४, स्याङजा
६८	श्री कृष्ण प्रसाद तिवारी	वालिङ-३, स्याङजा
६९	श्री राम प्रसाद श्रेष्ठ	बयरघारी-९, स्याङजा
୯୦	श्री रेश्मीलाल कोइराला	वालिङ-४, स्याङजा
૭૧	श्री हरिकुमार श्रेष्ठ	बेनी-६, म्याग्दी
७२	डा. हिमांशु खड्का	बेनी-७, म्याग्दी
७३	श्री दिपेन्द्र श्रेष्ठ	बेनी-६, म्याग्दी
७४	श्री माधवप्रसाद रेग्मी	बेनी-१२, म्याग्दी
७५	श्री यजनलाल शाक्य	बेनी-७, म्याग्दी
૭૬	श्री यामबहादुर शाक्य	बेनी-६, म्याग्दी
99	श्री शिवप्रसाद कटुवाल क्षेत्री	भगवति-४, म्याग्दी
७८	श्री शुभकामना प्रधान श्रेष्ठ	बेनी-६, म्याग्दी
७९	श्री हरिकृष्ण श्रेष्ठ	बेनी-६, म्याग्दी
50	श्री रेशम बहादुर बानियाँ	बेनी-६, म्याग्दी
<b>5</b> 9	श्री भरतकुमार राजभण्डारी	बेनी-६, म्याग्दी
52	श्री रविन्द्र राज जोशी	बेनी-६, म्याग्दी
<b>5</b> 3	श्री शेरबहादुर बुढाथोकी	देविस्थान-३, म्याग्दी
28	श्री रामबहादुर हमाल	बेनी-६, म्याग्दी
<b>5</b> X	श्री अशोक कुमार श्रेष्ठ	दहथुम गा.वि.स१, स्याङजा
<b>८</b> ६	श्री भगवति दवाडी	ल्वाङघलेल गा.वि.स४, कास्की



ऋ.सं.	शेयरधनीको नाम	ठेगाना
م. ط. ح	श्री चिरन्जिव काफुले	वालिङ न.पा८, स्याङजा
55	श्री चित्रा खड्का	ललितपुर-३, ललितपुर
59	श्री इन्द्रा भुषाल (शर्मा)	स्वरेक गा.वि.स३, स्याङजा
90	श्री इन्द्र प्रसाद अधिकारी	पेलाकोट गा.वि.स९, स्याङजा
<u>50</u>	श्री जमुना देवी पौडेल	· .
<u>51</u> 92	श्री जिवनक्मार मल्ल	पंचनगर-२, नवलपरासी वालिङ न.पा४, स्याङजा
<u>,</u> ५३	श्री कविता राना	वालिङ न.पा१, स्याङजा
<b>98</b>	श्री कमल प्रसाद श्रेष्ठ	अर्थुङ्गे-२, म्याग्दी
९५	श्री लेखनाथ अर्याल	वालिङ न.पा११, स्याङजा
<u> </u>	श्री लिलानारायण श्रेष्ठ	वालिङ न.पा५, स्याङजा
<b>9</b> 9	श्री मेनुका शर्मा	आरुचौर-५, स्याङजा
९८	श्री नामदेव भट्टराई	त्लसीभञ्ज्याङ-४, स्याङजा
99	श्री निलु थापा	तुलसामञ्ज्याङ-०, स्याङजा ललितप्र-४, ललितप्र
400	श्री प्रमोद श्रेष्ठ	अर्थुङ्गे-२, म्याग्दी
909	श्री रजनी श्रेष्ठ	अर्थङ्गे-२, म्याग्दी
907	श्री राममाया श्रेष्ठ	जयुङ्ग-२, म्याग्दा पुलाचौर-२, म्याग्दी
903	श्री रिखिराम बस्याल	जगत्रदेवी-८, स्याङजा
908	श्री रिना मर्सानी	पोखरा-८, कास्की
904	श्री सुन्दरक्मार श्रेष्ठ	अर्थ्ङ्ग-२, म्याग्दी
90E	श्री सूर्यप्रसाद रेग्मी	वालिङ न.पा३, स्याङजा
909	श्री यादव भट्टराई	जगत्रदेवी-९, स्याङजा
905	श्री सूर्यप्रसाद भट्टराई	जगत्रदेवी-९, स्याङजा
909	श्री प्रदिपकुमार रुङ्गटा	बीरगंज-७, पर्सा
990	श्री अम्बिका सुवेदी	फेदीखोला-७, स्याङजा
999	श्री युक्तराज खनाल	त्लसीभञ्ज्याङ-७, स्याङजा
992	श्री कृष्ण प्रसाद पौडेल	दरौं-०३, स्याङजा
993	श्री लिलावल्लौ भट्टराई	जगत्रदेवी-९, स्याङजा
998	श्री दयाप्रसाद भट्टराई	जगत्रदेवी-९, स्याङजा
994	श्री सूर्यनारायण श्रेष्ठ	वलिङ न.पा-१, स्याङजा
998	श्री कमलादेवी खडाल	त्लसीभञ्ज्याङ-७, स्याङजा
999	श्री राजु विश्वकर्मा	चापाकोट-५, स्याङजा
995	श्री देवराज आचार्य	पोखरा-१७, कास्की
998	श्री सुनिता श्रेष्ठ	फुजेल -८, गोर्खा
१२०	डा. आनन्दप्रसाद श्रेष्ठ	का.म.न.पा. ३४ नयांबानेश्वर
929	श्री आनन्दी राय यादव	भूनखूनवा- ३, रौतहट
१२२	श्री अनिल श्रेष्ठ	धरान- २, सुनसरी
१२३	श्रीमती बन्दना श्रेष्ठ	का.म.न.पा२२, ज्ञानेश्वर
१२४	डा. भोलाप्रसाद रिजाल	का.म.न.पा.३ सल्लाघारी महाराजगञ्ज
१२५	श्री विष्णु नारायण मानन्धर	का.म.न.पा२३, धर्मपथ
१२६	श्री विष्णु प्रसाद शर्मा ज्ञवाली	का.म.न.पा-३४, निराजन विक्रममार्ग
१२७	श्री चन्द्रकुवेर श्रेष्ठ	महेन्द्रनगर -१, सुनसरी
१२८	श्री दक्ष प्रसाद श्रेष्ठ	द्यौराली -9, भोजपूर
१२९	डा. ध्रुवशर्मा मुडभरी	का.म.न.पा-३, कपन मार्ग बासबारी

ऋ.सं.	शेयरधनीको नाम	ठेगाना
१३०	श्री गजेन्द्र उदाश	पोखरा -८, कास्की
939	श्री गौरीशंकर प्रधान	का.म.न.पा२३ नयां बजार,
१३२	डा. हरीकिशोर श्रेष्ठ	का.म.न.पा२९ गल्कोपाखा
933	श्रीमती इन्दिरा बराल	पोखरा -७, राष्ट्र बैंक चोक
१३४	श्री ईश्वर बहादुर रघुवंशी	गुसिंगाल-१, ललितपूर
१३५	श्री सुमिरन श्रेष्ठ	पोखरा -९, कास्की
१३६	श्री दिपेशमान श्रेष्ठ	ललितपुर -१८ महालक्ष्मीस्थान
१३७	श्री मोहनवर सिंह प्रधान	अलौ -५, पर्सा
१३८	श्री मोहनकृष्ण श्रेष्ठ	का.म.न.पा -२३ भोछें
१३९	श्री नारायण प्रसाद द्वा	पोखरा -९, महेन्द्रपूल, कास्की
980	श्री नारायण प्रसाद बैद्य	भक्तपुर -८ सुकुलढोका, टिबुक्छें
१४१	श्री नरेशभक्त श्रेष्ठ	का.म.न.पा९, रातोपुल, रुद्रनगर
१४२	श्री अनन्त प्रसाद श्रेष्ठ	का.म.न.पा३२, काठमाण्डौं
१४३	श्रीमती प्रमिला श्रेष्ठ	का.म.न.पा७ पनिकोटोल, सिफल
१४४	श्री रविन्द्र बाटाजु	पोखरा -२, भीमसेनटोल, कास्की
१४५	श्री राजनकृष्ण श्रेष्ठ	का.म.न.पा-११ त्रिपुरेश्वर
१४६	श्री रामकृष्ण श्रेष्ठ	भोजपुर -५, भोजपुर बजार
१४७	श्री रमेशकुमार रघुवंशी	का.म.न.पा-३३, कुमारीमार्ग
१४८	श्री रमेशकुमार प्रधान	सुनसरी -४, लक्ष्मी सडक धरान
१४९	श्रीमती सरला रिजाल	का.म.न.पा.३,सल्लाघारी महाराजगञ्ज
१५०	श्रीमती सरस्वती श्रेष्ठ	ललितपुर -५, लगनखेल
949	श्री सत्य नारायण मानन्धर	का.म.न.पा२३, धर्मपथ
१५२	श्रीमती शान्तलक्ष्मी श्रेष्ठ	का.म.न.पा१०, नयां बानेश्वर
१५३	डा. सुरेन्द्र कुमार श्रेष्ठ	का.म.न.पा५, टंगाल
१५४	श्री सुरेश कुमार श्रेष्ठ	का.म.न.पा-३४,नयां बानेश्वर
<b>9</b> ሂሂ	श्रीमती सूर्यकुमारी श्रेष्ठ	का.म.न.पा-३४, नयां बानेश्वर
१४६	श्री मनिष मुडभरी	का.म.न.पा-३, कपनमार्ग बासबारी
१५७	श्री हिरण्यभक्त प्रधानाङ्ग	भक्तपुर -४, मध्यपुर ठिमी न.पा.
१५८	श्री प्रयागराज हाडा	का.म.न.पा-१० बुद्धनगर
१५९	श्री गणेश बहादुर पाण्डे	का.म.न.पा-२९, सामाखुसीमार्ग
१६०	श्रीमती सुर्वर्ण मैया श्रेष्ठ	का.म.न.पा७, चावहिल बजार
१६१	श्री नरबहादुर पाण्डे	का.म.न.पा.२९ गल्कोपाखा, सामाखुसी
१६२	श्री रुद्रकुमार श्रेष्ठ	का.म.न.पा.८ किमडोल, सितापाईला
१६३	श्री अनिष मुडभरी	का.म.न.पा-३, कपनमार्ग बासबारी
१६४	श्रीमती सोनादेवी शाह	अलौं -५, पर्सा
१६५	श्री त्रिलोचन कंडेल	मंगलपुर -२, चितवन
१६६	श्री विष्णुबर सिंह प्रधान	अलौं -५, पर्सा
१६७	श्री महेन्द्रवर सिंह प्रधान	अलौं -५, पर्सा
१६८	श्री दिपकनन्दन सिंह प्रधान	ललितपुर-३, पुल्चोक
१६९	श्री बद्री कुमार बस्नेत	का.म.न.पा-३४, काठमाण्डौ



ऋ.सं.	शेयरधनीको नाम	ठेगाना
990	श्रीमती सन्ध्या लक्ष्मी चुके(श्रेष्ठ)	भरतपुर न.पा-४, चितवन
909	श्री पदम क्मार पिया	भरतपुर न.पा -२, चितवन
१७२	श्री ठाकुर पिया	भरतपुर न.पा२, चितवन
१७३	श्री अनन्तलाल चुके	का.म.न.पा-३१, काठमाण्डौ
998	श्री ध्रुव कूमार प्रधान	भरतपुर न.पा-३, चितवन
१७५	श्री सिद्ध कूमार श्रेष्ठ	भरतपुर न. पा-४, चितवन
१७६	श्री टंक बहादूर श्रेष्ठ	का.म.न.पा-१०, काठमाण्डौ
900	श्री माधव प्रसाद न्यौपाने	का.म.न.पा-१०, काठमाण्डौ
905	श्री भरतराज कोइराला	का.म.न.पा-३२, काठमाण्डौ
909	श्री कृष्ण बन्धू पिया	भरतपुर -३, चितवन
950	श्री प्रकाश तिवारी	भरतपुर -१०, चितवन
959	श्री श्याम कुमार श्रेष्ठ	ललितपुर -१, गुसिंगल
957	श्री इन्दिरा पाण्डे	भक्तपूर -१६, लोकन्थली
१८३	श्री प्रदिप कूमार श्रेष्ठ	का.म.न.पा -३४, नयांबानेश्वर
15 र	त्रा प्राप्य पर्मार त्रक	का.म.न.पा -२३, नयांबजार
१८४	श्री उर्मिला श्रेष्ठ	काठमाण्डौं
१८४	श्री दिपक लामा पाख्रिन	काठमाण्डौं -४, काठमाण्डौं
१८६	श्री शंकर प्रसाद शर्मा भट्टराई	कृष्णगण्डकी -८, स्याङजा
१८७	श्री डिल्ली रमण पाण्डे	वालिङ -५, स्याङजा
१८८	श्रीमती अमला श्रेष्ठ	का.म.न.पा -२३, काठमाण्डौं
१८९	श्री हरिराम कोइराला	विराटनगर -४, मोरङ
१९०	श्री निर्मल कुमार श्रेष्ठ	शक्तिखोर -६, चितवन
989	श्री प्रभाकर पण्डित	पटिहानी -२, चितवन
१९२	श्री देवी सापकोटा	नारायणपुर -५, चितवन
१९३	श्री मूनादेवी घिमिरे	प्रगतीनगर -९, नवलपरासी
१९४	श्री ज्ञानेन्द्रमान शाक्य	का.म.न.पा -२१, काठमाण्डौं
१९५	श्री निरज कुमार प्रधान	बन्दीपुर -१, तनहुं
१९६	श्री निलेन मान शाक्य	का.म.न.पा -२१, काठमाण्डौं
१९७	श्री पुर्णभद्र कंडेल	अमरापुरी -८, नवलपरासी
१९८	डा श्याम कुमार श्रेष्ठ	नारायणगढ १, चितवन
999	श्री शम्भुलाल श्रेष्ठ	बन्दीपुर -६, तनहुं
२००	डा.अशोक तायल	भद्रपुर -२, भापा
२०१	डा.प्रमोद कुमार क्षेत्री	दहथुम -५, स्याङजा
२०२	श्री बसन्तराज पराजुली	गन्जनगर -५, चितवन
२०३	श्री राजकुमार श्रेष्ठ	विदुर -२, नुवाकोट
२०४	श्री विनय रेग्मी	पुलाचौर-४, म्याग्दी
२०४	डा.सुर्यकान्त घिमिरे	जिता -२, लमजुङ
२०६	श्री राम प्रसाद शर्मा	हंशपुर -३, गोरखा
२०७	श्री शिवबल्लभ काफ्ले	नारायणगढ, चितवन
२०८	श्री गोविन्द प्रसाद पौडेल	नारायणपुर -५, चितवन
२०९	श्री चिरन्जीवि सूवेदी	गितानगर -२, चितवन
२१०	श्री प्रदिपराज पन्त	पटिहानी ९, चितवन
299	श्री इच्छा कूमार श्रेष्ठ	भरतपुर ४, चितवन
२१२	श्री रामचन्द्र गुरुङ	पुम्दीभुभ्दी-६, कास्की
२१३	श्री रविन्द्र कुंवर	थुमपोखरा-८, स्याङजा

ऋ.सं.	शेयरधनीको नाम	ठेगाना
२१४	श्री तुलसीराम तिवारी	थ्मपोखरा-५, स्याङजा
२१५	श्री पदमपानी काफ्ले	धनुवासे-५, स्याङजा
२१६	श्री ओम बहादुर थापा	वालिङ-५, स्याङजा
२१७	श्री बाबुराम ढकाल	फापरथुम-४ स्याङजा
२१८	श्री दिपक शर्मा	पुतलीबजार-४, स्याङजा
२१९	श्रीमती सन्ध्या श्रेष्ठ	जगत्रदेवी-८, स्याङजा
२२०	श्रीमती सोनी श्रेष्ठ	जगत्रदेवी-८, स्याङजा
२२१	श्री दिवाकर पौडेल	अयोध्यापुरी-५, चितवन
२२२	श्री ध्रुवराज सुवेदी	अर्थुङ्गे-३, म्याग्दी
२२३	श्री चेत नारायण श्रेष्ठ	दहथुम-१, स्याङजा
२२४	श्री एक नारायण शर्मा	पोखरा-८, कास्की
२२५	श्री बाबुराम अधिकारी	लाहाचोक-८, कास्की
२२६	राधादेवी पौडेल भन्ने श्रीमती युद्ध कुमारी मल्ल	भदौरे तमागी-५, कास्की
२२७	श्री भरतराज ढकाल	फापरथुम-४ स्याङजा
२२८	श्री सविन श्रेष्ठ	अर्थुङ्गे-२, म्याग्दी
२२९	श्री रुद्र बहादूर वि.क	पुतलीबजार-४, स्याङजा
२३०	श्री कृष्ण प्रसाद पंगेनी	पेखुवाखोर-३, स्याङजा
२३१	श्री ठहर बहादुर भण्डारी	वेनी-१०, म्याग्दी
२३२	श्री लोक प्रसाद अर्याल	खिलुङ्ग-९, स्याङ्गजा
२३३	श्री महेशराज रेग्मी	करेन्डाडा-३, स्याङ्गजा
२३४	श्रीमती तेज कुमारी महत	अर्थुङ्गे-८, म्याग्दी
२३४	श्री मधुसुदन उपाध्याय	वालिङ्ग-१, स्याङ्गजा
२३६	श्री जगन्नाथ पंगनी	स्वरेक-४, स्याङ्गजा
२३७	श्री दयाप्रसाद रेग्मी	स्वरेक-४,स्याङ्गजा
२३८	श्री घनश्याम गौडेल	पेलकोट-६,स्याङ्गजा
२३९	श्री अमृत बानिया	अर्थुङ्गे-१, म्याग्दी
२४०	श्रीमती पार्वती अर्याल पारु	खिलुङ्ग-९, स्याङ्गजा
२४१	श्री लिलाराम गौतम	सिमाना -३, बाग्लुङ्ग
२४२	श्री सुदम कुमार श्रेष्ठ	जगत्रदेवी ४, स्याङजा
२४३	श्री सुनिल कार्की	पुतलीबजार १०, स्याङजा
288	श्री राजेश सुवेदी	वालिङ्ग-२, स्याङ्गजा
२४५	श्रीमती संगीता उपाध्याय	फापरथुम-४, स्याङ्गजा
२४६	श्री लिला प्रसाद पंगेनी	भीरकोट-२,स्याङ्गजा
२४७	श्री शान्ति ढकाल	फापरथुम-४, स्याङ्गजा
२४८	श्री पुरुषोत्तम पराजुली	सिर्सेकोट-९, स्याङ्गजा
२४९	श्री कृष्ण अर्याल	वालिङ्ग-११, स्याङ्गजा
२५०	श्री लेखनाथ चापागांई	पकवादी-१,स्याङ्गजा
२५१	श्री कोपिलदेव अधिकारी	तुलसी भन्ज्याङ्ग-३, स्याङ्गजा
२५२	श्रीमती लक्ष्मी गिरी	अर्थुङ्गे-२, म्याग्दी
२५३	श्रीमती अम्बिका श्रेष्ठ	शिवालय-५, पर्वत
२५४	श्री दिपक तिवारी	थापाठाना-७, पर्वत
२५५	श्री शिवलाल सुनार	भोर्ले-३, पर्वत
२५६	श्री उपेन्द्र प्रसाद पौडेल	देउराली-१, कास्की
२५७	श्री मोहन गिरी	पोखरा-५, कास्की



ऋ.सं.	शेयरधनीको नाम	ठेगाना
२५८	श्री राजेन्द्र लिगल	पोखरा-४, कास्की
२५९	श्री प्रकाश चापागांई	पकवादी १, स्याङजा
२६०	श्री तिलक प्रसाद श्रेष्ठ	जगत्रदेवी ८, स्याङजा
२६१	डा. नारायण प्रसाद चापागांई	पकवादी १, स्याङजा
२६२	श्री खगुपति न्यौपाने	कृष्णगण्डकी ३, स्याङजा
२६३	श्री अर्जुन प्रसाद बस्याल	जगत्रदेवी ८, स्याङजा
२६४	श्री मुरारी गिरी	आंपचौर ८, गुल्मी
२६५	श्री राजु कोईराला	चापाकोट ११, स्याङजा
२६६	श्री ईश्वर कुमार श्रेष्ठ	अर्थुङे १, म्याग्दी
२६७	श्री रविन्द्र कुमार श्रेष्ठ	अर्थुङे २, म्याग्दी
२६८	श्री रविन्द्र कुमार ताम्राकार	काठमाण्डौं २४, काठमाण्डौं
२६९	श्री रामभगत कर्माचार्य	अर्थुङे १, म्याग्दी
२७०	श्रीमती पृष्पादेवि प्रधान श्रेष्ठ	अर्थुङे २, म्याग्दी
२७१	श्रीमती पूर्णमाया पुन	मंगला १, म्याग्दी
२७२	श्री हरि बहाद्र खत्री क्षेत्री	सल्यान ९, कास्की
२७३	श्री जयलाल जैसी	दाङसिङ ५, कास्की
२७४	श्री युवराज पौडेल	भुक्ताङले ४, पर्वत
२७४	श्री ज्ञानबहादुर कुंवर	बाजुङ ४, पर्वत
२७६	श्री ज्ञानेन्द्र कुमार श्रेष्ठ	अर्थुङे १, म्याग्दी
२७७	श्री हिमबहादुर विश्वकर्मा	वालिङ १, स्याङजा
२७८	श्री विष्णु प्रसाद रेग्मी	वालिङ ३, स्याङजा
२७९	श्री शुशिल कोइराला	खिलुङदेउराली-९, स्याङजा
२८०	श्री एक बहादुर थापा	वालिङ ५ स्याङजा
२८१	श्री सुन्दर शिवभक्ती	पोखरा
२८२	श्रीमती शान्ता थापा	वालिङ ३, स्याङजा
२८३	श्री विष्णु प्रसाद खनाल	गल्याङ, ९ स्याङजा
२८४	श्री राम चन्द्र शर्मा	काठमाण्डौं १६, काठमाण्डौं
२८४	श्री गौरी पौडेल	पोखरा ०६, कास्की
२८६	श्री शशी कोइराला शर्मा	वालिङ ४, स्याङजा
२८७	श्री कृष्ण प्रसाद अधिकारी	तुलसीभञ्ज्याङ २, स्याङजा
२८८	3	वालिङ ९, स्याङजा
२८९	श्री रिषीराम पौडेल	केवरे २, स्याङजा
२९०	श्री कमल प्रसाद डुम्रे	तुलसीभञ्ज्याङ ५, स्यांङजा
२९१	श्री अयोध्या प्रसाद श्रेष्ठ	दार्सिङ्ग दहथुम २, स्याङजा
२९२	श्री रिषीराम खनाल	ऐलादी ७, स्याङजा
२९३	श्रीमती नविना राजभण्डारी	अर्थुङे २, म्याग्दी
२९४	श्री ध्रुव बहादुर प्रधान	काठमाण्डौं ३, महाराजगंज
२९५	श्री पदम प्रसाद पाण्डेय	विर्घा ७, स्याङजा
२९६	श्री रुक्मागत अर्याल	स्वरेक ३, स्याङजा
२९७	श्री मणी प्रसाद पंगेनी	स्वरेक ४, स्याङजा
२९८	श्री कमल प्रसाद अधिकारी	तुलसीभञ्ज्याङ २, स्यांङजा
299	श्री प्रकाश एस.एस. थापा	लिलितपुर १३, लिलितपुर
300	श्री नारायण प्रसाद शर्मा	केवरे ८, स्याङजा
309	श्री रामचन्द्र पंगेनी	कुवाकोट ३, स्याङजा
३०२	श्री पदम प्रसाद पाण्डे	कालीगण्डकी २, स्याङजा

<b>-</b> +	**************************************	<del>&gt;</del>
ऋ.सं.	शेयरधनीको नाम	ठेगाना
\$0\$	श्री निलकण्ठ काफ्ले	वालिङ ८, स्याङजा
३०४	श्री कृष्णहरी खत्री	कटुञ्जे ७, भक्तपुर
३०५	श्री आत्माराम लुँइटेल	छत्रदेउराली ४, धादिङ्ग
३०६	श्री भारती देवी राना	हुवास १, पर्वत
३०७	श्री विष्णु प्रसाद गैहे	वालिङ्ग १३, स्याङजा
३०८	श्री मोतीलाल कुंवर	वालिङ्ग ३, स्याङजा
३०९	श्री सूर्य प्रसाद खनाल	स्वाठी ६, नवलपरासी
३१०	श्री सुन्दर भुषाल	उरामपोखरा ५, पर्वत
३११	श्री बुद्धिसागर त्रिपाठी	कटैया ७, रुपन्देही
३१२	श्रीमती कविता के.सी	बेथान ४, रामेछाप
३१३	श्री सुबोध कुमार लुईटेल	छत्रेदेउराली ३ धादिङ्ग
३१४	श्री सुरेश कुमार रुंगाटा	विरगंज ७, पर्सा
३१५	श्रीमती गौरी श्रेष्ठ	काठमाण्डौ १७, काठमाण्डौ
३१६	श्री केशव राज ढकाल	चण्डीकालीका ३, स्याङ्गजा
३१७	श्री अशोक द्वारे	केवरेभञ्ज्याङ्ग ३, स्याङ्गजा
३१८	श्री मेखलाल श्रेष्ठ	भिरकोट ५, स्याङ्गजा
३१९	श्री दोव बहादुर कार्की	पुतलीबजार १३, स्याङ्गजा
३२०	श्री गिता कुमारी तिवारी	तानसेन-६, पाल्पा
३२१	श्री घनश्याम डुम्रे	कालीकोट, ५ स्याङजा
३२२	श्री रुक्मागत गैरे	थुमपोखरा, २ स्याङजा
३२३	श्री बुद्धीसागर गैरे	मालुङ्गा रानीबोट, २ स्याङजा
३२४	श्रीमती सनम श्रेष्ठ	जलजला ३, पर्वत
३२५	श्री प्रिया गैहे	बुटवल ११, रुपन्देही
३२६	श्री दुर्गा नारायण श्रेष्ठ	पुतलीवजार १, स्याङजा
३२७	श्री दिपेन्द्र श्रेष्ठ	पोखरा ५, कास्की
३२८	श्री शान्ता अधिकारी	वाणगंगा ११, कपिलवस्तु
३२९	श्री श्याम प्रसाद रेग्मी	भीरकोट ६, स्याङजा
३३०	श्री गंगा खनाल	रुपा ४, कास्की
३३१	श्री ज्ञानु कुमारी शर्मा अर्याल	पुतलीवजार १३, स्याङजा
३३२	श्री महेन्द्र श्रेष्ठ	वेनी ७, म्याग्दी
३३३	श्री रविन्द्र नारायण श्रेष्ठ	कुश्मा ४, पर्वत
३३४	श्री नरेन्द्र कुमार श्रेष्ठ	बेनी ८, म्याग्दी
३३४	श्री प्रविन कुमार श्रेष्ठ	बेनी ८, म्याग्दी
३३६	श्री बालकृष्ण सुवेदी	रघुगंगा ३, म्याग्दी
३३७	श्री नवराज पौडेल	बेनी ४, म्याग्दी
३३८	श्री वल प्रसाद श्रेष्ठ	रघुगंगा ३, म्याग्दी
३३९	श्री बिष्णु प्रसाद गौतम	बेनी ७, म्याग्दी
३४०	श्री ठाकुर प्रसाद शर्मा	पिप्ले ९ म्याग्दी
३४१	श्री धनञ्जय कुमार श्रेष्ठ	बेनी ७, म्याग्दी
३४२	श्री सुरेन्द्र हमाल	बेनी ८, म्याग्दी
३४३	श्री अच्युत गिरी	वेनी न.पा. ६, म्याग्दी
३४४	श्री शर्मिला जोशी श्रेष्ठ	वेनी ७, म्याग्दी
३४४	श्री रामजी प्रसाद सुवेदी	वेनी ९, म्याग्दी
३४६	श्री नविना थापा रावल	वेनी ७, म्याग्दी
३४७	श्री गोविन्द प्रसाद पौडेल	वालिङ ८, स्याङजा



ऋ.सं.	शेयरधनीको नाम	ठेगाना
३४८	श्री भिम लाल पराजुली	वालिङ १३, स्याङजा
३४९	श्री प्रेम प्रसाद पराजुली	वालिङ १२, स्याङजा
३५०	श्री सविना काफ्ले	पोखरा १७, कास्की
३५१	श्री आईमाण्डु श्रेष्ठ	महेपी २९, काठमाण्डौं
३५२	श्री केदार भट्राई	गल्याङ ३, स्याङजा
३५३	श्री इश्वर न्यौपाने	गल्याङ ३, स्याङजा
३५४	जेम्स इनभेष्टमेण्ट प्रा.लि.	काठमाण्डौ ३१ पुतलीसडक
३५५	श्री इश्वरी प्रसाद ढकाल	आधिखोला ६, स्याङजा
३५६	श्री नविन प्याकुरेल	गेर्खु ८, नुवाकोट
३५७	श्री भालकराम गैह्रे	नेपालगञ्ज १८, बाँके
३५८	श्री सुगन्ध कुमार गुप्ता	गढो ७, रौतहट
३५९	श्री नागेन्द्रप्रसाद चौधरी	कौडेना-३, सर्लाही
३६०	श्री तपेश्वर चौधरी (कलवार)	कविलासी -३, सर्लाही
३६१	श्री बालकृष्ण साह	सहोडवा-३, सर्लाही
३६२	श्री दिपेन्द्र चौधरी	कौडेना -३, सर्लाही
३६३	श्री विणा यादव	जमूनिया-९,सर्लाही
३६४	श्री विष्णु देव राय यादव	जमूनिया- ९, सर्लाही
३६५	श्री उपेन्द्र चौधरी	कविलासी -३, सर्लाही
३६६	श्री लक्ष्मी राज भण्डारी यादव	ललितपुर-३, ललितपुर
३६७	श्री रामेश्वर चौधरी	कविलासी-३, सर्लाही
३६८	श्री नागेन्द कूमार	फूलपरासी-५, सर्लाही
३६९	श्री कृष्णदेव यादव	जमुनिया-९, सर्लाही
३७०	श्री जगन्नाथ साह	रोहुवा-२, सर्लाही
३७१	श्री दुष्यन्त भण्डारी	गल्याङ्ग-१, स्याङजा
३७२	श्री तोया राज पाण्डे	स्याङजा
३७३	श्री सुर्य प्रसाद बराल	पोखरा -१७, कास्की
३७४	श्री सुर्य प्रसाद पौडेल	भरतपुर, चितवन
३७५	श्री सम्पूर्णमान श्रेष्ठ	काठमाण्डौं
३७६	श्री जिवन शर्मा	पाल्पा
३७७	श्री महेश भट्टराई	गल्याङ्ग, स्याङजा
३७८	श्री केशव राज श्रेष्ठ	काठमाण्डौं
३७९	श्री भूप राज बगाले	वालिङ-८, स्याङजा
३८०	श्री मोहन भण्डारी	स्याङजा
३८१	श्री सुर्य भट्टराई	गल्याङ्ग-३, स्याङजा
३८२	श्री निर्मला मूल्मी श्रेष्ठ	गण्डकी
३८३	श्री सुस्मिता लूईटेल	नागर्जुन-९, काठमाण्डौ
३८४	श्री तुलसी देवी श्रेष्ठ	भिरकोट-४, स्याङजा
३८४	श्री शम्भु प्रसाद घिमिरे	सरस्वतीनगर-०६
३८६	श्री समृद्धि कोईराला	थसीखेल-१२, ललितपुर
३८७	श्री गिरधारी भण्डारी	स्याङजा
३८८	श्री गोविन्द प्रसाद ढकाल	अधिखोला-६, स्याङजा
३८९	श्री रमेश वस्याल	स्याङजा

ऋ.सं.	शेयरधनीको नाम	ठेगाना	
३९०	श्री दिपक न्यौपाने	सूर्यविनायक, ललितपुर	
३९१	श्री सुरेश सुवेदी	गल्याङ्ग, स्याङजा	
३९२	श्री सन्तोष रावल	बेनी, म्याग्दी	
३९३	श्री दिवाकार अधिकारी	परेवाडाडा-८, स्याङजा	
३९४	श्री सिर्जना उपाध्याय पंगेनी	वालिङ-९, स्याङजा	
३९५	श्री कुञ्ज राज थापा	पोखरा, कास्की	
३९६	श्री अमृत शिवभक्ती	गण्डकी	
३९७	श्री रिया भोजपुरे	काठमाण्डौं	
३९८	श्री कृष्ण प्रसाद रेग्मी	ठुलाडिही-९, स्याङजा	
३९९	डा.अमित श्रेष्ठ	महाराजगंज, काठमाण्डौं	
800	श्री सुरेश बाबु श्रेष्ठ	काठमाण्डौं	
४०१	श्री नविन किशोर भोजपुरे	काठमाण्डौं	
४०२	श्री राजेन्द्र बाबु श्रेष्ठ	काठमाण्डौं	
४०३	श्री उदय लाल धोजु		
४०४	श्री भेद बहादुर श्रेष्ठ	काठमाण्डौं	
४०४	श्री अनुमान श्रेष्ठ	बेनी-७, म्याग्दी	
४०६	श्री सन्जु प्रसाद जैसवाल	गंगा पिपरा-७, रौतहट	
४०७	श्री विनोद काजी श्रेष्ठ	काठमाण्डौं	
४०८	श्री मेघ बहादुर के.सी.	भिरकोट, स्याङजा	
४०९	श्री तृष्णा शाक्य	पुतलीवजार-५, स्याङजा	
४१०	श्री भोला प्रसाद तिवारी	भिरकोट-५, स्याङजा	
४११	श्री विनिता राणा	पोखरा-४, कास्की	
४१२	श्री सुरज वराल	पोखरा, कास्की	
४१३	श्रीमती सुनिति कुमारी यादव	नवराजपुर-४	
४१४	श्री अमरेन्द्र कुमार यादव	मुडवलवा-१, रौतहट	
४१५	श्री प्रेम किशोर गुप्ता	मलंगवा, सर्लाही	
४१६	श्री कमल प्रसाद बस्याल	ललितपुर	
४१७	श्री रंजित वस्नेत		
४१८	श्री अकाश कुमार अग्रवाल	मगरगौन	
४१९	श्री राजेन्द्र अधिकारी	तनहु	
४२०	श्री घनश्याम प्र.साह	सर्लाही	
४२१	श्री जिवन कुमारी अर्याल	धापासी, काठमाण्डौं	
४२२	श्री रत्न प्रसाद गौतम	काठमाण्डौ	
४२३	श्री राम चन्द्र वराल	पुम्दीभुम्दी, कास्की	
४२४	श्री रिता भण्डारी	मालुङ्गा, स्याङजा	
४२४	श्री राजेश्वरी चित्रकार	न्ह्यौखा टोल, काठमाण्डौ	
४२६	श्री दयाराज अर्याल	हुंगी, पाल्पा	
४२७	श्री संजय ढकाल	सैनामैना, रुपन्देही	
४२८	श्री बहु कुमारी थापा	जगत भञ्ज्याङ्ग, स्याङजा	
४२९	श्री सुमन कुमार मल्ल	स्वरेक, स्याङजा	



#### शाखा कार्यालय सम्बन्धी विवरण

#### प्रदेश- १

ऋ.सं.	शाखा कार्यालय	ठेगाना	शाखा प्रमुख
٩	बिराटनगर शाखा	बिराटनगर, मोरङ्ग	योगेन्द्र कुमार गच्छदार
२	इटहरी शाखा	इटहरी, सुनसरी	रक्षा भट्ट
3	विर्तामोड शाखा	विर्तामोड, भापा	सविन दाहाल
8	बुधबारे शाखा	बुधबारे, भापा	अंकितराज उपाध्याय
x	टंकीसिनवारी शाखा	टंकीसिनवारी, मोरङ्ग	सुवास बस्नेत
Ę	बनियानी शाखा	बनियानी, भापा	ज्ञानेन्द्र बस्नेत
૭	बिराटचोक शाखा	बिराटचोक, मोरङ्ग	ज्योति खनाल
5	धरान शाखा	धरान, सुनसरी	विकास श्रेष्ठ
9	दमक शाखा	दमक, भापा	विशाल विष्ट
90	इनरुवा शाखा	इनरुवा, सुनसरी	नितेश कार्की
99	उर्लाबारी शाखा	उर्लाबारी, मोरङ्ग	वेद प्रसाद वास्तोला
97	भुम्का शाखा	भुम्का, सुनसरी	पदम सुवेदी
93	पथरी शाखा	पथरी, मोरङ्ग	राम बहादुर कार्की
98	चन्द्रगढी शाखा	चन्द्रगढी, भापा	दिपक ओभा
94	धनकुटा शाखा	धनकुटा	शौरभ श्रेष्ठ

#### प्रदेश- २ (मधेश)

ऋ.सं.	शाखा कार्यालय	ठेगाना	शाखा प्रमुख
१६	बीरगञ्ज शाखा	बीरगञ्ज, पर्सा	सुनिल दहाल
१७	सिमरा शाखा	सिमरा, बारा	शमिर लुँईटेल
95	कलैया शाखा	कलैया, बारा	सिकन्द्र प्रसाद यादव
१९	चन्द्रपुर शाखा	चन्द्रपुर, रौतहट	विन्देश्वर प्रसाद सिंह
२०	जनकपुर शाखा	जनकपुर, धनुषा	अबदेश कुमार भा
२9	मलंगवा शाखा	मलंगवा, सर्लाही	पुष्प श्रेष्ठ
२२	बरथहवा शाखा	बरथहवा, सर्लाही	शैलेश जोशी
२३	इश्वरपुर शाखा	इश्वरपुर, सर्लाही	रादेश कुमार ठाकुर
२४	लालबन्दी शाखा	लालबन्दी, सर्लाही	विकास नारायण ठाकुर
२५	गोदाइता एक्सटेन्सन काउन्टर	गोदाइता, सर्लाही	घनश्याम साह

#### प्रदेश- ३ (बाग्मती) काठमाण्डौ उपत्यका भित्र

ऋ.सं.	शाखा कार्यालय	ठेगाना	शाखा प्रमुख
२६	गोंगबु शाखा	गोंगबु, काठमाण्डौ	सुन्दर सिं भण्डारी
२७	लाजिम्पाट शाखा	लाजिम्पाट, काठमाण्डौ	सुजित रेग्मी
२८	चावहिल शाखा	चावहिल, काठमाण्डौ	इच्छा भण्डारी
२९	कलंकी शाखा	कलंकी, काठमाण्डौ	जीवन तिवारी
<b>3</b> 0	न्यूरोड शाखा	न्यूरोड, काठमाण्डौ	राजेस गैरे



ऋ.सं.	शाखा कार्यालय	ठेगाना	शाखा प्रमुख
39	नयांबानेश्वर शाखा	नयांबानेश्वर, काठमाण्डौ	तुल्सी राम ज्ञवालि
३२	कुमारीपाटी शाखा	कुमारीपाटी, ललितपुर	विनोद शर्मा
३३	सूर्यविनायक शाखा	सूर्यविनायक, भक्तपुर	विनोद राज सेंढाई
38	हात्तीगौंडा शाखा	हात्तीगौंडा, काठमाण्डौ	रमेश भट्ट
३५	जोरपाटी शाखा	जोरपाटी, काठमाण्डौ	संगीता रिजाल
३६	ठमेल शाखा	ठमेल, काठमाण्डौ	राजिव बज्राचार्य
३७	गट्ठाघर शाखा	गट्ठाघर, भक्तपुर	सरस्वती खड्का
३८	पेप्सीकोला शाखा	पेप्सीकोला, काठमाण्डौ	रामहरि पौडेल
३९	कुलेश्वर शाखा	कुलेश्वर, काठमाण्डौ	सुजता यादव
80	मैतीदेवि शाखा	मैतिदेवी, काठमाण्डौ	स्वेक्षा सिवाकोटी
४१	इमाडोल शाखा	इमाडोल, ललितपुर	विकास थापा
४२	सतुंगल शाखा	सतुंगल, काठमाण्डौ	मुक्ता सेढाइं
४३	ढुंगेधारा शाखा	ढुंगेधारा, काठमाण्डौ	हिमाल राज पौडेल
88	माछापोखरी शाखा	माछापोखरी, काठमाण्डौ	मुकुन्दराज अधिकारी
४४	सातदोवाटो शाखा	सातदोवाटो, ललितपुर	अमृत कार्की

#### काठमाण्डौ उपत्यका बाहिर

ऋ.सं.	शाखा कार्यालय	ठेगाना	शाखा प्रमुख
४६	नारायणगढ शाखा	नारायणगढ, चितवन	रविन्द्र सुवेदी
४७	पर्सा शाखा	पर्सा, चितवन	हरिराम रेग्मी
४८	मुग्लिङ्ग शाखा	मुग्लिङ्ग, चितवन	उमेश सिल्वाल
४९	हेटौंडा शाखा	हेटौंडा, मकवानपुर	पुष्कर ढकाल
५०	बुद्धचोक शाखा	बुद्धचोक, चितवन	होम नाथ पौडेल
ሂዓ	मालपोतचोक शाखा	मालपोतचोक, चितवन	निता पिया
प्र२	शिवनगर शाखा	शिवनगर, चितवन	सुरज पौडेल
५३	यँडी शाखा	टाँडी, चितवन	विष्णु पौडेल
ሂሄ	बट्टार शाखा	बट्टार, नुवाकोट	विशाल जोशी
ሂሂ	मिलनचोक शाखा	मिलनचोक, चितवन	अमृत कोईराला
५६	धादिङ्गवेशी शाखा	धादिङ्गवेशी, धादिङ्ग	रुपक तिवारी
५७	बनेपा शाखा	बनेपा, काभ्रेपलाञ्चोक	देवराज न्यौपाने

#### प्रदेश- ४ (गण्डकी)

ऋ.सं.	शाखा कार्यालय	ठेगाना	शाखा प्रमुख
५८	वालिङ्ग शाखा	वालिङ्ग, स्याङ्गजा	कुमार गुरुङ
४९	गल्याङ्ग शाखा	गल्याङ्ग, स्याङ्गजा	चिरञ्जीवि अर्याल
६०	सभागृहचोक शाखा	सभागृहचोक, कास्की	मेघ बहादुर के.सी
६१	पुतलीवजार शाखा	पुतलीबजार, स्याङजा	प्रेम नारायण अर्याल
६२	महेन्द्रपुल शाखा	महेन्द्रपुल, कास्की	दिपेन्द्र पोखरेल
६३	विरौटा शाखा	बिरौटा, कास्की	सूर्य बहादुर रानाभाट



ऋ.सं.	शाखा कार्यालय	ठेगाना	शाखा प्रमुख
६४	कुश्मा शाखा	कुश्मा, पर्वत	लोकेन्द्र बहादुर क्षेत्री
६५	फलेवास शाखा	फलेवास, पर्वत	सुमित बस्नेत
६६	हुवास शाखा	हुवास, पर्वत	उपेन्द्र बस्याल
६७	बाटुलेचौर शाखा	बाटुलेचौर, कास्की	केश बहादुर गुरुङ्ग
६८	बाग्लुङ शाखा	बाग्लुङ्ग बजार, बाग्लुङ्ग	नारायणहरी शर्मा
६९	कावासोती शाखा	कावासोती, नवलपुर	तोयनाथ अधिकारी
७०	बयरघारी शाखा	बयरघारी, स्याङ्गजा	सिता डुम्रे
৩৭	दमौली शाखा	दमौली, तनहुं	प्रकाश ओभ्ता
७२	वेनी शाखा	बेनी, म्याग्दी	कमल प्रसाद सुवेदी
७३	दरबाङ शाखा	दरबाङ, म्याग्दी	सुरज वराल
७४	पोखरेबगर शाखा	पोखरेबगर, म्याग्दी	श्याम थापा मगर
૭૪	बावियाचौर शाखा	बावियाचौर, म्याग्दी	जीत बहादुर गर्बूजा
७६	विर्घा शाखा	बिर्घा, स्याङ्गजा	दामोदर पाण्डे
७७	वुर्तिवाङ शाखा	वुर्तिवाङ, बाग्लुङ्ग	अमृत कुमार श्रेष्ठ
७८	चापाकोट शाखा	चापाकोट, स्याङ्गजा	महेश गैरे
७९	दलदले शाखा	दलदले, नवलपुर	समिर सुवेदी
50	तल्लो गगनगौंडा शाखा	तल्लो गगनगौंडा, कास्की	दिनेश लम्साल
59	बुद्धचोक शाखा	बुद्धचोक, कास्की	शंकर थापा
52	बेसीशहर शाखा	बेसीशहर, लमजुङ्ग	सुरेश थापा
53	हेम्जा शाखा	हेम्जा, कास्की	शंकरराज सापकोटा
58	बाँयाटारी शाखा	बाँयाटारी, स्याङ्गजा	कमल राज उपाध्याय
54	तालचोक शाखा	तालचोक, कास्की	कमल प्रसाद ढुंगाना
58	डुम्रे शाखा	डुम्रे, तनहुँ	सन्तोष बराल निर्देश
50	लेकसाईड शाखा	लेकसाईड, कास्की	वासुदेव पौडेल
55	बगर शाखा	बगर, कास्की	सिमान्त पंण्डित
59	गोर्खा शाखा	गोर्खा, गोर्खा	दिर्घ नारायण पौडेल
९०	गैडाकोट शाखा	गैडाकोट, नवलपुर	नारायण महतो
९१	मिर्दि एक्सटेन्सन काउन्टर	मिर्दि, स्याङजा	

#### प्रदेश- ५ (लुम्बिनी)

ऋ.सं.	शाखा कार्यालय	ठेगाना	शाखा प्रमुख
९२	रामपुर शाखा	रामपुर, पाल्पा	रामेश्वर पंगेनी
९३	तानसेन शाखा	तानसेन, पाल्पा	लेखनाथ भट्टराई
९४	बुटवल शाखा	बुटवल, रुपन्देही	लेखनाथ भट्टराई
९५	भैरहवा शाखा	भैरहवा, रुपन्देही	तेज बहादुर थापा
९६	जितपुर शाखा	जितपुर, कपिलवस्तु	शोभित बहादुर खड्का
९७	सुनवल शाखा	सुनवल, नवलपरासी	यादव भट्टराई
९८	वर्दघाट शाखा	वर्दघाट, नवलपरासी	हिरामणी पराजुली
99	परासी शाखा	परासी, नवलपरासी	प्रमोद अर्याल



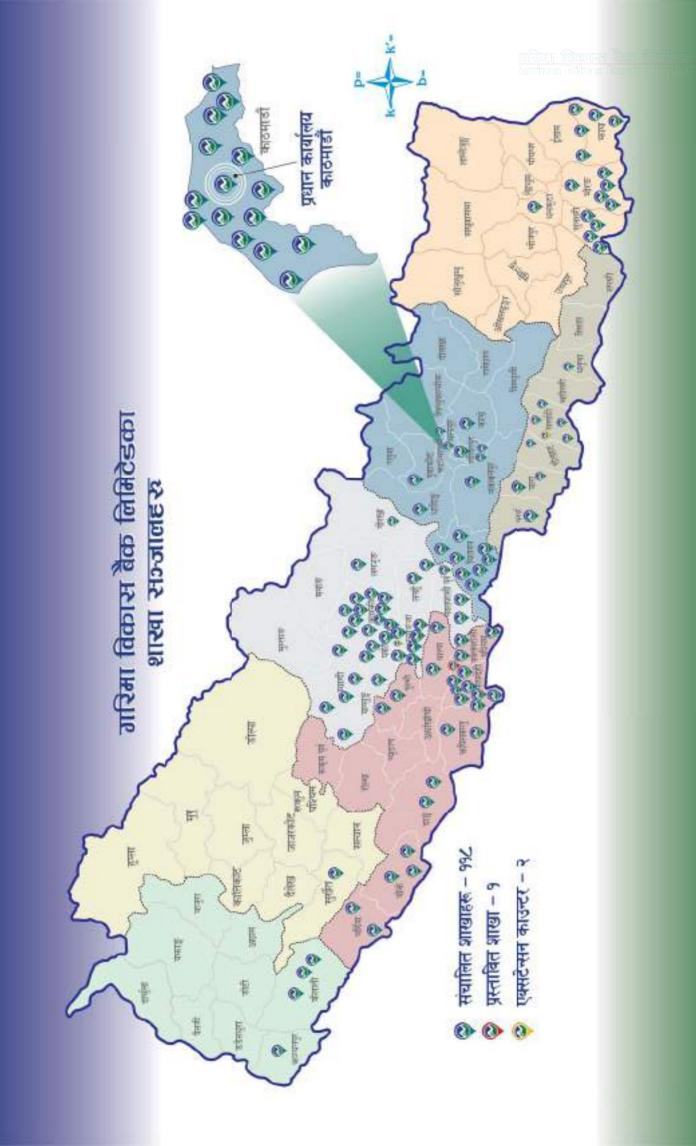
ऋ.सं.	शाखा कार्यालय	ठेगाना	शाखा प्रमुख
900	खैरेनी शाखा	खैरेनी, रुपन्देही	कविता शर्मा
909	फर्साटिकर शाखा	फर्साटिकर, रुपन्देही	यज्ञराज आचार्य
१०२	शान्तिपुर शाखा	शान्तिपुर, गुल्मी	सुरज थापा
१०३	तम्घास शाखा	तम्घास, गुल्मी	विष्णु गैरे
908	चन्द्रौटा शाखा	चन्द्रौटा, कपिलवस्तु	युवराज वेल्वासे
१०५	मणीग्राम शाखा	मणीग्राम, रुपन्देही	संगीत कुमार थापा
१०६	योगीकुटी शाखा	योगीकुटी, रुपन्देही	प्रशिस श्रेष्ठ
१०७	नेपालगञ्ज शाखा	नेपालगञ्ज, बाँके	हर्क बहादुर धामी
905	घोराही शाखा	घोराही, दाङ्ग	प्रकाश देवकोटा
१०९	चप्पचरगौढी शाखा	चप्पचरगौढी, बाँके	निलकण्ठ रेग्मी
990	तुल्सीपुर शाखा	तुल्सीपुर, दाङ्ग	रमेशचन्द्र डि.सी.
999	मुर्गिया शाखा	मुर्गिया, रुपन्देही	लक्ष्मी प्रसाद पौडेल
992	कोटीहवा शाखा	कोटीहवा रुपन्देही	दिपिन डोटेल
११३	कोहलपुर शाखा	कोहलपुर बांके	हरिकृष्ण आचार्य
११४	गुलरीया शाखा	गुलरीया, बर्दिया	विनोद गोतामे वि.क.
११५	भुरीगाउँ शाखा	भुरीगाउँ, बर्दिया	यादव प्रसाद पन्त

#### प्रदेश- ६ (कर्णाली)

ऋ.सं.	शाखा कार्यालय	ठेगाना	शाखा प्रमुख
११६	सुर्खेत शाखा	बीरेन्द्रनगर, सुर्खेत	श्रवण न्यौपाने

#### प्रदेश- ७ (सूदुरपश्चिम)

ऋ.सं.	शाखा कार्यालय	ठेगाना	शाखा प्रमुख
११७	धनगढी शाखा	धनगढी, कैलाली	कमल प्रसाद जैसी
995	महेन्द्रनगर शाखा	महेन्द्रनगर, कञ्चनपुर	राजेन्द्र प्रसाद अवस्थी
998	अत्तरिया शाखा	अत्तरिया, कैलाली	उपेन्द्र प्रसाद जोशी
१२०	लम्की शाखा	लम्की, कैलाली	विशाल अधिकारी





नोट			



संचालक समिति गरिमा विकास बैंक लिमिटेड. लाजिम्पाट, काठमाण्डौं। विषय: प्रतिनिधि (प्रोक्सी) नियुक्त गरेको बारे। महाशय. ...... जिल्ला, ......म.न.पा./उ.म.न.पा./न.पा./गा.पा.,वडा नं .... स्थायी ठेगाना भई हाल .............. जिल्ला, ......म.न.पा./उ.म.न.पा./न.पा./गा.पा., वडा नं .... बस्ने म/हामी ...... ले त्यस कम्पनीको शेयरधनीको हैसियतले सम्बत् २०७८ चैत १८ गते शुऋवारका दिन हुने पन्ध्रौं बार्षिक साधारण सभामा म/हामी स्वयं उपस्थित भई छलफल तथा निर्णयमा सहभागी हुन नसक्ने भएकाले उक्त सभामा मेरो/हाम्रो तर्फबाट भाग लिन तथा मतदान गर्नका लागी प्रोक्सी पाउने तपशिलमा उल्लेखित ब्यक्तिलाई लाई मेरो/हाम्रो प्रतिनिधि (प्रोक्सी) नियुक्त गरी पठाएको छु / पठाएका छौं। प्रोक्सी पाउनेको निवेदक दस्तखतः दस्तखतः नामः <u>ठेगानाः</u> ठेगानाः शेयरधनी नं. शेयरधनी नं.: हितग्राही खाता नं.: हितग्राही खाता नं.: शेयर संख्याः ......िकत्ता मितिः\_\_\_\_\_ (द्रष्टव्य : यो निवेदन साधारण सभा हुनु भन्दा कम्तीमा ४८ घण्टा अगावै काठमाडौं जिल्ला, काठमाडौं महानगरपालिका वडा नं. २ लाजिम्पाट स्थित विकास बैंकको केन्द्रिय कार्यालय वा कास्की जिल्ला पोखरा महानागरपालिका वडा नं. ८ सभागृहचोक स्थित विकास बैंकको पोखरा क्लस्टर कार्यालयमा पेश गरीसक्नु पर्नेछ।)



### पन्ध्रौं बार्षिक साधारण सभामा उपस्थित हुन जारी गरिएको प्रवेश-पत्र शेयरधनीको नामः शेयर ऋमसंख्या नं.: शेयर संख्याः शेयरधनीको दस्तखत १. यो प्रवेश-पत्र सभाकक्षमा प्रवेश गर्दा र साधारण सभा सम्पन्न नहुन्जेल अनिवार्य रुपमा साथमा राख्नु होला। २. प्रवेश-पत्रको खाली स्थान शेयरधनी स्वयंले भर्नुहुन अनुरोध छ।



खानीमा स्विणिमा प्रतिफल

# TEHELLE AND THE PARTY OF THE PA

## 9्बष

मुह्नती बराबरको ब्याजदर

#### निक्षेप योजनाका विशेषताहरू

- १. न्यूनतम मौजदात रू १,०००/- मात्र ।
- १ वर्षे मुद्दती निक्षेप बराबरको ब्याजदर कायम हुने।
- ३. त्रैमासिक रूपमा ब्याज पूँजीकृत भईरहते ।
- ८. कम्तिमा ५ (पाँच) वर्ष अवधि भएको ।
- ५. हुरेक उमेर समुद्वका व्यक्तिले खाता खोल्न सक्ने ।
- ६. यो योजना 'ऋमिक निक्षेप योजना' (Recurring Deposit) भएकोले बचत खाता ं भएका ग्राहकले समेत यो योजना अन्तर्गत छुट्टै खाता खोल्न सक्ने ।
- ७. जुनसुकै समयमा जतिसुकै रकम जम्मा गर्न सकिने।
- ८. तिक्षेपको ८०% सम्म कर्जा सुविधा उपभोग गर्न सकिने ।

न्यूनतम मौज्हात 🔁. 9000 अवधि 💐 वर्ष वा बढि

अनुकुलता अनुसार पैसा थप्दै जान मिल्ने र थपिएको पैसामा पिन त्यस
 समयको मुद्दती बराबरको त्याज पाइने ।





# मेरो वित



जिथुज्क डेबिट कार्ड

विध्युद्धाः मोबाइल र इन्टरनेट बैंकिङ्ग

DEMAT

